Maryland Ornithological Society Annual Birding Report For

2012



Blue Jay Attacks Merlin

A Report of MD/DC Birding & Listing

Compiled & Edited by Russ Ruffing

Revised 10-25-13

Table of Contents

| | rage |
|--|------|
| What's the Purpose of This Report? | 2 |
| Acknowledgments | 2 |
| What Area Is Covered By This Report? | 2 |
| 2012 Report Database Statistics & Participants | 4 |
| Comments On The Lists | 5 |
| Maryland/DC Birding Year In Review | 6 |
| Maryland State List | 10 |
| Bird of the Year | 14 |
| Month Lists | 15 |
| Maryland Big Days | 22 |
| General County Lists | 23 |
| County Summaries & Lists (in geographical order from west to east) | 26 |
| Eastern & Western Shore Lists (Life Only) | 73 |
| Yard Lists | 74 |
| Species Photographed in Maryland Lists | 79 |
| What Birders Had To Say About 2012 | 80 |
| Appendices | 91 |
| Maryland 2012 Comprehensive List (compiled by David Kidwell) | 92 |
| Maryland eBird Stats (produced by Jared Fisher) | 99 |

What's The Purpose of This Report?

This is the 27th year that a report of this nature has been compiled and published. The report was begun in 1986 by Harvey Mudd, was taken on by Phil Davis in the early 1990s, and then was passed on to Norm Saunders with the 2001 List Report. After Norm's decade or so of service, Russ Ruffing assumed the reigns beginning with the 2011 Report.

This year's report seeks to be more comprehensive than previous reports, which were essentially just compilations of birders' lists. A summary of the birding year is included for the state as a whole, plus one for each county and the District of Columbia. The thought is that this will give a nice context to the report and allow readers to harken back to the report in future years and remember that 2012 was the year we had so many early arrivals, winter finches, etc. This report also includes all of the current Big Day data that is available for statewide, county, and major region Big Days.

<u>Acknowledgements</u>

A number of individuals assisted in the preparation of this report. I want to make special mention of Bill Hubick and Joe Hanfman; Bill for generally being a source of information, encouragement, and someone to bounce ideas off of; and Joe for providing information on the frequency of many rarities and all of the individual county maximum species numbers. That is a year-long job; and with the help of Bill and Jim Brighton via the Maryland Biodiversity Project, the all-time county lists are becoming ever more accurate. Both gentlemen also provided thorough editorial reviews as well.

Bob Ringler provided numerous updates of early arrival records, and there were a lot of them to keep track of in 2012! Rob Ostrowski provided many of the ideas for the summary of the Maryland/DC birding year. Jared Fisher's eBird report and David Kidwell's Comprehensive List for 2012 are both invaluable tools for Maryland/DC birders, and both reports are included as appendices to this document.

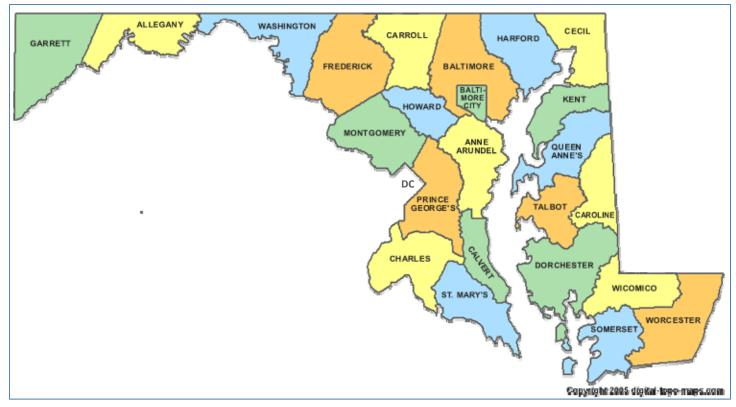
Many thanks to all the birders who provided material for the county and District summaries! Without their local knowledge it would have been impossible to include these summaries in the report. They are:

- J.B. Churchill Garrett and Allegany
- Steve Back Washington
- Marcia Balestri Frederick
- Bob Ringler Carroll
- Joe Hanfman Howard
- Dave Czaplak Montgomery
- Jon Corcoran and Joan Cwi Baltimore
- Matt Hafner Harford
- Sean McCandless Cecil
- Dan Haas Anne Arundel
- Mikey Lutmerding Prince George's

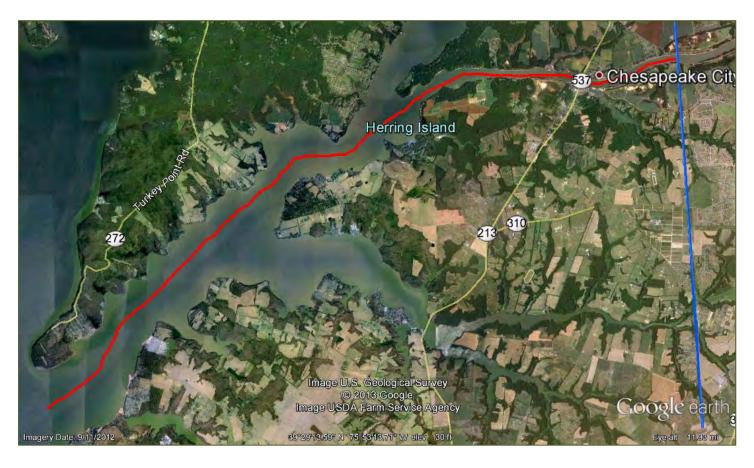
- Fred Fallon Calvert
- George Jett Charles
- James Tyler Bell St. Mary's
- Dan Small Kent and Queen Anne's
- Dave Palmer Caroline
- Les Roslund Talbot
- Jim Brighton Dorchester
- Mike Walsh Somerset
- Ron Gutberlet Wicomico
- Mark Hoffman Worcester
- Jason Berry District of Columbia

What Area Is Covered By This Report?

This report covers all of Maryland's 23 counties plus the District of Columbia (hereafter, when referring to counties, it is inclusive of the District of Columbia). The following graphic shows all of the Maryland counties plus the District. The second graphic shows the demarcation line between Maryland's Eastern and Western Shores - the C & D Canal in Cecil County. In Maryland, the C & D Canal begins at the MD/DE state line, continues due west through Chesapeake City, and connects with the Elk River. From there, the line of demarcation would be the center line of the Elk River as it flows southwest until it adjoins the Chesapeake Bay. Everything north of the Elk River in Cecil County is considered Western Shore, such as Piney Creek Cove, Turkey Point, and Elk Neck State Park; everything south of the Elk River in Cecil County is considered Eastern Shore, such as Herring Island, Hollywood Beach, Veasey Cove, and Cabin John Creek.



Map of Maryland Counties



C&D Canal – Eastern/Western Shore Dividing Line in Cecil County

North of red line = Western Shore; South of red line = Eastern Shore

2012 Report Data Base Statistics

Number reporting for 2012: 111
Number reporting for previous year: 106
Number in data base: 287
Number of new reporters for 2012: 9

Those reporting for 2012 (new participants in red font):

| | 2012 Report Participants | |
|-----------------------|--------------------------|--------------------|
| <u>Name</u> | <u>Name</u> | <u>Name</u> |
| Matthew Anthony | Victoria Fisher | Paul O'Brien |
| Henry Armistead | Kathy Fleming | Peter Osenton |
| Marcia Balestri | Frank Fogarty | Rob Ostrowski |
| Betsy Bangert | Stephen Ford | Mike Ostrowski |
| Tyler Bell | Ross Geredien | Michael O'Sullivan |
| Jason Berry | Maren Gimpel | Bonnie Ott |
| Michael Bowen | Kevin Graff | Dave Palmer |
| Edward Boyd | Jim Green | Howard Patterson |
| Dave Brenneman | Ron Gutberlet | Helen Patton |
| Gwen Brewer | Dan Haas | Dave Perry |
| Jim Brighton | Matt Hafner | Paul Pisano |
| Carol Broderick | Joe Hanfman | Dave Powell |
| Mike Burchett | Elaine Hendricks | Evelyn Ralston |
| Rod Burley | Bill Hill | Derek Richardson |
| Greg Butcher | Rob Hilton | Bob Ringler |
| Saundra Byrd | Mark Hoffman | Les Roslund |
| Joe Byrnes | Emy Holdridge | Russ Ruffing |
| Kathy Calvert | John Hubbell | Mark Schilling |
| Tim Carney | Bill Hubick | Kurt Schwarz |
| J.B Churchill | Derek Hudgins | Fred Shaffer |
| Steve Collins | Kye Jenkins | Lisa Shannon |
| Jon Corcoran | George Jett | Jeff Shenot |
| Keith Costley | Hank Kaestner | Don Simonson |
| Patty Craig | Mike Kerwin | Dan Small |
| Jeff Culler | David Kidwell | Joanne Solem |
| Warren David Cummings | Dennis Kirkwood | Duvall Sollers |
| Dave Czaplak | Jane Kostenko | Leslie Starr |
| Tomas Dahlen | Ellen Lawler | Jim Stasz |
| Karen Darcy | Allen Lewis | Chuck Stirrat |
| Phil Davis | Mikey Lutmerding | Warren Strobel |
| Barbara Davis | Gail Mackiernan | Debby Terry |
| John Dennehy | Nancy Magnusson | MaryAnn Todd |
| Samuel Dyke | Joel Martin | Anna Urciolo |
| Fred Fallon | Sean McCandless | Mike Walsh |
| Jane Fallon | Carol McCollough | Leo Weigant |
| Harry Fink | Jim Nelson | Winger West |
| Jared Fisher | Lou Nielsen | Andy Wilson |

Comments on the Lists



Eurasian Wigeon - Kent Island Joe Turner

It was exciting to have a new high number (111) of birders participate in the report this year. This is an increase of five over last year. This year a larger number of birders also submitted lists in the month categories that were first instituted in 2011. Hopefully this category will continue to catch on with birders in the future, and that goes with Big Days as well. This report is the first time that Big Days are included; readers will note that there are precious few Big Days in the database for counties; most have none. It is the desire of the compiler to eventually see statewide, county, District, and region (Eastern/Western Shore) Big Days in every month of the year. Ambitious, yes...but if you list it, they will bird...er, come, right?!

The current maximum number of species reported for each locality is shown at the top of the respective life list tables. Readers will likely note that the maximum number of species shown for each county in this year's report are usually different (some less) than what was reported in the 2011 report; that is because of an ongoing effort - primarily on the part of Joe Hanfman and Bill Hubick - to accurately account for every species that has ever been recorded in each county. They are going through a rigorous process of nailing down the veracity of all species accounts for each county, and their efforts are very much appreciated. In following years, this report will include a list of species additions and subtractions that were made for each county from the previous year.



Atlantic Brant - Fleming Park Jon Corcoran



Winter Wren - Meadowside Nature Center Chris Barnard

All Life Lists that met or exceeded the given threshold are included: thresholds are typically set at 50% of the maximum number known for each location. Space dictated how many Year Lists appear in the tables. With the inclusion this year of County Summaries and Big Day Reports as well as additional data not previously included in past reports, an effort was made to shorten the Year List tables.

Life Lists are indicated by the last year that they were updated. **Year Lists** are indicated by the year in which the total was achieved. For Year Lists, red font indicates that it is a 2012 submission. This helps the reader pick out 2012 totals apart from older lists.

Statewide and County Life Yard Lists – whereas last year only those Yard Life Lists that were updated in 2011 were included, this year's report includes all Yard Life Lists that were updated within the last five years. The thinking here is that if a birder has not updated a Yard Life List

within the last five years, they may no longer live at that location or are otherwise no longer keeping such a list. Had to cut it off somewhere, but one year seemed like too little and longer than five seemed like too long!

Order of Counties – due to popular demand, the order that county lists appear in this report is arranged by geography, beginning with Garrett County in western Maryland and proceeding east and south to Worcester County on the Eastern Shore. Last year's report ordered them alphabetically.



Snow Bunting - Fort McHenry Monroe Harden

The Maryland/DC Birding Year in Review

There were so many exciting birds, events, and trends in 2012 that it is difficult to know where to start! So, how about with some statistics? Maryland birders reported **356 species** in 2012, plus four distinct subspecies/morphs/types: Common Teal, Audubon's Warbler, Type 10 Red Crossbill, and Great-white Heron. All but two of the 356 species were reported to eBird in 2012.

A first state record is a significant event in any birding year, and in 2012 Maryland was graced with three such events. The first came on January 26, when Jim Stasz and Ed Boyd tentatively thought they had observed a *Virginia's Warbler* at Talbot County's Pickering Creek Audubon Center. This secretive little warbler that breeds in the arid mountains of the American southwest should have been wintering in Mexico at that time of the year! Jim re-found the bird again and confirmed the ID on February 15, and the race was on for Maryland birders. This sometimes uncooperative little bird was seen by hundreds, including out-of-state birders, at least through March 18.



Virginia's Warbler Mike Burchett



Pink-footed Goose

The same week that the Virginia's was confirmed, Howard County stepped into the fray with a first state record of its own – Nick Lund's *Pink-footed Goose* on February 20. The bird was found leisurely hanging around with Canada Geese in a little community pond off Jones Road in the western part of the county. The bird was not reported until later in the day, and thus set off a frantic frenzy of birders trying to relocate the goose the next morning. The bird was eventually found slightly to the north in a field along Jennings Chapel Road, and was generally seen in this area through February 22 by many.

Joe Turner Another rare goose showed up in Maryland in 2012 – a **Barnacle Goose** initially found on the Chester River near Buckingham Landing by Dan Small and Maren Gimpel. There had been 27 previous records of Barnacle Goose in Maryland but 11 of those records are considered unreviewable due to limited information. This bird spurred a flurry of activity as it sometimes proved difficult to find among huge nomadic flocks of Canada Geese in the area.

Spring Migration

Just as the euphoria of these three birds was dying away in late winter, Maryland and District birders were treated to one of the most fascinating springs in recent memory. The winter of 2012 had been notable for its mild temperatures and lack of snow cover, and this no doubt contributed to a rash of new early spring arrival records for multiple species in multiple counties.

Blue-gray Gnatcatchers began showing up around the state two weeks earlier than normal and set new **early** arrival records in seven counties and in the **District**. Unprecedented were three reports of **Great Crested Flycatcher** in March and a total of **five new county early arrival records** for that species. There were also two reports of Eastern Kingbird in March, although neither established new early arrival records. Several other species that winter in the southeastern part of the U.S. or nearby set many new county early arrival records:

- Louisiana Waterthrushes set records in eight counties and the District.
- Common Yellowthroats set records in four counties and tied one other county record.
- Northern Parulas set records in four counties.
- **Palm Warblers** set records in seven counties and the District.
- **Yellow-throated Warblers** set a new *state* early date, plus new early arrival records in three counties and tied another county record.

These records represent just some of the many records that were set. With the increased reporting of sightings in the state, many new county arrival and departure records are set every year; however, the spring of 2012 dwarfed typical years with the sheer number of new arrival records it produced.

During the peak of spring migration, typically the first week of May for many neotrops, an unexpected **Anhinga** was found by Matt Grey on May 4 at Anne Arundel County's Lake Waterford Park. This bird stayed around at least through May 9 and offered many birders their first state Anhinga sighting. A week later, a **Western Tanager** was spotted briefly by Dave Czaplak and Mary Ann Todd at Black Hill Regional Park in Montgomery County. There are seven accepted records of Western Tanager previously in Maryland; interestingly, three of the seven are from Montgomery County, and this would make the fourth!

Historic Pelagic


The next big event in the 2012 birding year was the historic pelagic trip in Maryland waters on August 25. For those birders that were on the boat, it is one trip they will not soon forget as it is now regarded as likely the single best pelagic trip in Maryland birding history. This trip yielded Maryland's third and final first state record for 2012, a Herald Petrel (Trinadae). This bird was first observed flying right at the boat at first light, getting as close as 100 feet to the boat and staying around the slick that had been laid out for more than an hour! The trip then yielded at least two Black-capped Petrels which represented only the 3rd and 4th Maryland state records! At least two individuals were observed simultaneously and another individual was seen separately later on in the morning, possibly a third representative of its species for the day. A White-faced Storm-Petrel was also observed in Maryland waters on this trip, as well as an astounding 120 or more Band-rumped Storm-Petrels, from 40-60 Leach's Storm-Petrels, four Black Terns, one Arctic Tern, and 20 or more Red-necked Phalaropes. Additionally, an adult Bridled Tern and a Long-tailed Jaeger were observed in Delaware waters during this wonderful trip.



Herald Petrel J.B. Churchill

Winter Finches

The end of August saw fall migration kick into high gear as well. By the last week of August, reports of Redbreasted Nuthatches began pouring in from all over the state. Although not a winter finch species itself,



Evening Grosbeak Russ Ruffing

whenever Red-breasteds start showing up in August this usually bodes well for a winter finch invasion for the region (pers. comm. from Bob Ringler); Bob was proven to be correct shortly thereafter. By the second week of September, *Purple Finches* began showing up in large numbers at feeders across the state; these largely disappeared after October. It didn't matter, however, as enormous numbers of *Pine Siskins* and small numbers of *Evening Grosbeaks* picked up the slack and got the pulse racing at a number of feeders beginning in late October and for a few short weeks thereafter. Because it had been so many years that Evening Grosbeaks were commonly visiting feeders in winter here, even some

very experienced birders did not have it on their life list until 2012! Evening Grosbeaks

were recorded in no less than 14 counties in 2012, but in most cases did not stay long at any one location. *Pine Siskins* appeared in virtually every county plus the District and set *early arrival records in five counties*!

Not to be left out of the frenzy, both *Red and White-winged Crossbills* made headlines in late fall through the end of the year and even up to the time of this writing. Small to medium-sized flocks of both species seemed to bounce between stands of spruce and sweetgum stands all over the counties in which they were seen, proving difficult to predict where they would show up next and causing many birders to spend hours staking out areas where flocks had been seen sometimes just minutes before. White-wingeds were more prevalent, having been reported in the District and in every county except Charles, Somerset, and Wicomico (per eBird). *White-winged Crossbills set early arrival records in five counties* in 2012.



Red Crossbill Jon Corcoran



Common Redpoll Jon Corcoran

were found.

Per eBird, in mid-August a very significant west to east Red Crossbill movement occurred into the Great Lakes, Midwest, Ontario, and Northeastern states. Almost all of these birds were of the small-billed Type 3 variety, which has its core range in the Pacific Northwest where it is most efficient at feeding on Western Hemlock. The Western Hemlock crop this year was abject, which is likely what caused these birds to irrupt southward and eastward to the Atlantic coast. By the end of 2012, *Red Crossbills* had been observed in no less than 16 Maryland counties plus the District, and set *early arrival records in at least four counties*. Of those Reds that birders were able to make audio recordings of in Maryland, almost all were categorized as Type 3 birds with a few Type 10 birds thrown in for good measure.

Common Redpolls rounded out the winter finch movement, with birds showing up in the state both later than the crossbills in general and in much smaller numbers. At least 12 counties got in on the redpoll action in 2012. These birds seemed to show a real preference for stands of sweetgum trees where they

Hurricane Sandy

In late October, birders anxiously awaited the landfall of major Hurricane Sandy along the east coast. This storm was one part anxiety for the danger it posed to life and property, and one part anticipation for what it would mean to our hobby. Anytime a powerful hurricane – and one of such stunning diameter – makes a direct turn westward onto land, the potential for depositing pelagic species far inland is tremendous, and Sandy did not disappoint from that standpoint. If only it would have spared so many the misery and devastation that it left behind.

Sandy was a very rare event in that it arrived at the end of October. For Pennsylvania birders, this storm was the single most exciting day in their history, with several first state records and many unheard of species showing up even as far inland as southwestern PA. For Maryland birders, it was not quite as magnificent, but it was exciting nonetheless. *Red Phalarope, Pomarine Jaeger, and Atlantic Brant* were some of the most widely-reported storm species. There were also reports of *Red-necked Phalarope, Northern Gannet, Black Skimmer, Arctic Tern, Cave Swallow, scoters,* and other species from various locations.

Other Notables

Fall migration was prominent for the sheer number of *Connecticut Warbler* reports that came rolling in. This species was easily the most common it had ever been for the majority of many birders' careers. A spectacular *Sabine's Gull* was found on Triadelphia Reservoir on September 8 by Tom Feild; this bird afforded many the chance to see not only a state life bird but one in both Montgomery and Howard Counties! This was only the state's 12th report (8 of the previous 11 were accepted) of this species. On October 8, while directing air traffic at BWI, Ed Boyd had a brief encounter with a *Northern Wheatear* as it landed first on the tower and then moved to the terminal roof, pausing briefly before flying out of sight to the east. As of this writing, this sighting is under review by the MD/DC records committee.



Sabine's Gull Jared Fisher

A *Black-headed Gull* returned for at least its third known winter in the Hunt Valley area and was found by Russ Ruffing on October 31 at the Hunt Valley Mall, where it remained highly visible into 2013, just as it had the previous winter. November hosted Maryland's first chase-able *Western Grebe* since 1995; this bird was found by Scott Housten on November 19 at Castaway's Campground in Worcester County. There are only four previous records of this species that have been accepted, with one additional pending review, plus four accepted records of Western/Clark's (Aechmophorus sp.). A *Tufted Duck* spotted by Mark Schilling in the Kent Narrows on December 16 treated many birders on into 2013, as did a female *Barrow's Goldeneye* found by Jeff Culler and Joe Hanfman on December 11 in the Choptank River, Talbot County.

Listing

With all of the unusual events that occurred in 2012, the state's birders reaped the plentiful bounty that resulted. Three birders exceeded Jim Stasz's previous all-time high Year List of 338 that was set in 2009: Jim Stasz at 345, Mike Burchett at 342, and Betsy Bangert at 341. In all, 18 birders exceeded the 300 mark in 2012.

Jim Stasz and Mark Hoffman both added the three first-state records, thus their respective State Life Lists are up to a whopping 410! Paul O'Brien is the only other birder with a State Life List above 400, standing three back from the leaders at 407.



Barnacle Goose w/ Canada Sean McCandless

| | | Maryland 2012 Yea | r Lists | | |
|------------------|-------|--------------------|---------|-----------------------|-------|
| Name | Total | Name | Total | Name | Total |
| Jim Stasz | 345 | Bob Ringler | 290 | Rod Burley | 242 |
| Mike Burchett | 342 | Dan Haas | 289 | David Kidwell | 237 |
| Betsy Bangert | 341 | Mary Ann Todd | 284 | Kurt R. Schwarz | 237 |
| Edward Boyd | 335 | Dan Small | 280 | Howard Patterson | 236 |
| Joe Hanfman | 335 | Joel Martin | 279 | Jon Corcoran | 232 |
| Nancy Magnusson | 334 | John Dennehy | 279 | Warren David Cummings | 232 |
| Mikey Lutmerding | 328 | Tim Carney | 278 | Chuck Stirrat | 229 |
| Jared Fisher | 321 | Fred Shaffer | 271 | Michael Bowen | 229 |
| Kevin Graff | 320 | Leo Weigant | 271 | Henry Armistead | 223 |
| Warren Strobel | 316 | Dave Palmer | 270 | J. Tyler Bell | 220 |
| Elaine Hendricks | 315 | Mike Ostrowski | 268 | Derek Hudgins | 216 |
| Leslie Starr | 315 | Dave Powell | 267 | Carol McCollough | 214 |
| Matt Hafner | 315 | Mike Walsh | 266 | Dennis Kirkwood | 204 |
| Jeff Culler | 312 | Russ Ruffing | 260 | Matthew Anthony | 202 |
| Ron Gutberlet | 311 | Sean McCandless | 260 | Andy Wilson | 189 |
| John Hubbell | 307 | Victoria Fisher | 260 | Jane Kostenko | 177 |
| Bill Hubick | 305 | Kye Jenkins | 259 | Ross Geredien | 177 |
| Kathy Calvert | 300 | Les Roslund | 254 | Ellen Lawler | 170 |
| Jeff Shenot | 299 | Keith Eric Costley | 247 | Lou Nielsen | 169 |
| Marcia Balestri | 293 | Allen Lewis | 245 | Michael O'Sullivan | 164 |
| Jim Green | 292 | Patty Craig | 245 | Frank Fogarty | 153 |
| Rob Ostrowski | 292 | Mark Schilling | 242 | | |

| | | | Maryland Life Lis | sts (44 | 6 max) | | | |
|-------------------|-------|---------|-------------------|---------|---------|--------------------|-------|---------|
| Name | Total | Updated | Name | Total | Updated | Name | Total | Updated |
| Jim Stasz | 410 | 2012 | Gwen Brewer | 358 | 2012 | Robert Dixon | 331 | 1993 |
| Mark Hoffman | 410 | 2012 | Kathy Calvert | 358 | 2012 | Wade Stephen | 331 | 2004 |
| Paul O'Brien | 407 | 2012 | Rob Hilton | 358 | 2012 | Gary Smyle | 330 | 2004 |
| Paul Pisano | 398 | 2012 | Helen Patton | 357 | 2012 | Matt Grey | 330 | 2008 |
| George Jett | 397 | 2012 | Leslie Starr | 357 | 2012 | Lou Nielsen | 329 | 2012 |
| Mary Ann Todd | 391 | 2012 | Winger West | 357 | 2012 | Dave Palmer | 328 | 2012 |
| Kevin Graff | 388 | 2012 | Kathy Klimkiewicz | 356 | 2003 | Maren Gimpel | 326 | 2012 |
| John Hubbell | 387 | 2012 | Mike Walsh | 356 | 2012 | Ray Kiddy | 326 | 2008 |
| Matt Hafner | 387 | 2012 | Henry Armistead | 355 | 2012 | Dotty Mumford | 325 | 2006 |
| Edward Boyd | 386 | 2012 | Jo Solem | 355 | 2012 | Joy Bowen | 325 | 2010 |
| Jim Brighton | 385 | 2012 | Hal Wierenga | 354 | 1992 | Tony White | 325 | 1994 |
| Joe Hanfman | 385 | 2012 | Kurt R. Schwarz | 353 | 2012 | Clifford Comeau | 324 | 2011 |
| Leo Weigant | 385 | 2012 | Patty Craig | 353 | 2012 | Paul Nistico | 322 | 2005 |
| Bill Hubick | 384 | 2012 | Jane Coskren | 352 | 2008 | Peggy Bohanan | 322 | 1991 |
| Harvey Mudd | 384 | 2011 | Kye Jenkins | 352 | 2012 | Anna Urciolo | 321 | 2012 |
| Bob Ringler | 383 | 2012 | Larry Bonham | 352 | 1995 | Elaine Arnold | 321 | 2008 |
| Mike Burchett | 383 | 2012 | Lynn Davidson | 352 | 1998 | Frank Schaff | 319 | 2006 |
| Phil Davis | 383 | 2012 | Dave Harvey | 351 | 2007 | Lola Oberman | 319 | 1999 |
| Carol Broderick | 382 | 2012 | Elaine Hendricks | 351 | 2012 | Shirley Geddes | 319 | 2002 |
| Fred Shaffer | 381 | 2012 | Fred Fallon | 351 | 2012 | James Wilkinson | 317 | 1990 |
| Dave Powell | 380 | 2012 | Sean McCandless | 350 | 2012 | Wayne Bell | 317 | 2010 |
| J.B Churchill | 380 | 2012 | Warren Strobel | 350 | 2012 | Al Haury | 316 | 2005 |
| Samuel H. Dyke | 380 | 2012 | Emy Holdridge | 349 | 2012 | Floyd Parks | 316 | 2004 |
| Joe Byrnes | 379 | 2012 | Jared Fisher | 349 | 2012 | Charlie Vaughn | 315 | 2000 |
| Mikey Lutmerding | 379 | 2012 | Kathy Fleming | 349 | 2012 | George Armistead | 315 | 2003 |
| Stan Arnold | 379 | 2011 | Dan Small | 348 | 2012 | Joy Wheeler | 315 | 1995 |
| Gail Mackiernan | 375 | 2012 | Dave Perry | 348 | 2012 | Michael Welch | 315 | 2004 |
| Hans Holbrook | 375 | 2009 | John Dennehy | 348 | 2012 | Roger Eastman | 315 | 1991 |
| Hank Kaestner | 373 | 2012 | Peter Osenton | 348 | 2012 | Steve Collins | 315 | 2012 |
| Ron Gutberlet | 372 | 2012 | Eddie Slaughter | 345 | 2000 | Walter Ellison | 315 | 2010 |
| Marion Mudd | 371 | 2011 | Joe Turner | 345 | 2011 | Arlene Ripley | 314 | 2006 |
| Michael O'Brien | 371 | 1999 | Barbara Gearhart | 344 | 2009 | Bonnie Ott | 314 | 2011 |
| Marcia Balestri | 370 | 2012 | David Holmes | 344 | 1994 | Keith Eric Costley | 314 | 2012 |
| Don Broderick | 369 | 2003 | Dennis Kirkwood | 344 | 2012 | Hugh Mahanes | 313 | 2003 |
| J. Tyler Bell | 369 | 2012 | Dick Kleen | 344 | 1996 | Bill Hill | 312 | 2012 |
| Norm Saunders | 369 | 2011 | Kyle Rambo | 344 | 2008 | Amy Hoffman | 311 | 2005 |
| Fran Saunders | 367 | 2011 | Duvall Sollers | 343 | 2012 | Don Simonson | 311 | 2012 |
| Dan Haas | 366 | 2012 | Michael Bowen | 343 | 2012 | Stephen Simon | 311 | 1992 |
| John Gregoire | 366 | 2005 | Ottavio Janni | 342 | 2001 | Sue Hamilton | 311 | 2003 |
| Jeff Culler | 365 | 2012 | Elliot Kirschbaum | 337 | 2007 | Danny Poet | 310 | 2011 |
| Jim Green | 365 | 2012 | Jane Fallon | 337 | 2012 | Gail Vaughn | 310 | 2000 |
| Barry Cooper | 363 | 2011 | Mike Ostrowski | 337 | 2012 | Parke John | 310 | 2008 |
| Jeff Shenot | 363 | 2012 | Steve Sanford | 336 | 2007 | Ross Geredien | 310 | 2012 |
| Joel Martin | 363 | 2012 | Tom Feild | 336 | 2007 | Mark Schilling | 309 | 2012 |
| Marshall J. Iliff | 363 | 2011 | Chuck Stirrat | 335 | 2012 | John Wortman | 308 | 1997 |
| Nancy Magnusson | 363 | 2012 | Dennis Coskren | 335 | 2008 | Marcia Watson | 308 | 2006 |
| Betsy Bangert | 362 | 2012 | Jim Moore | 335 | 2011 | Stephen Ford | 308 | 2012 |
| Jane Kostenko | 360 | 2012 | Les Roslund | 335 | 2012 | Carol McCollough | 307 | 2012 |
| Rick Blom | 360 | 1999 | Rod Burley | 335 | 2012 | David Kidwell | 305 | 2012 |
| Rob Ostrowski | 359 | 2012 | Zach Baer | 335 | 2004 | David Walbeck | 305 | 2002 |

| | | | Maryland Life Lis | ts (pa | age 2) | | | |
|--------------------|-------|---------|-----------------------|--------|---------|-------------------------|-------|---------|
| Name | Total | Updated | Name | Total | Updated | Name | Total | Updated |
| Don Meritt | 305 | 1996 | Ethel Engle | 285 | 2002 | Andy Wilson | 257 | 2012 |
| Nico Sarbanes | 304 | 2009 | John Collins | 284 | 1996 | Ellen Lawler | 257 | 2012 |
| John Cupp Sr. | 303 | 1995 | Jared Satchell | 283 | 2011 | Gail Martin | 257 | 1997 |
| Byron Swift | 302 | 2010 | Matt Tillett | 282 | 2010 | Saundra Byrd | 257 | 2012 |
| Taylor McLean | 302 | 2007 | Erika Wilson | 281 | 1991 | Allen Lewis | 256 | 2012 |
| Dave Webb | 301 | 2010 | Wain Barnes | 281 | 2003 | Rick Sussman | 254 | 2007 |
| Dave Weesner | 301 | 2006 | Connie Bockstie | 280 | 1994 | Bill Ellis | 251 | 2004 |
| David Yeany | 301 | 2009 | Glenn Therres | 280 | 1996 | Charles Finley | 250 | 2000 |
| Diane Ford | 298 | 2010 | Michael Donovan | 280 | 1995 | Clifton Barry | 249 | 1990 |
| Greg Miller | 296 | 2000 | Andy Martin | 279 | 2011 | Greg Kearns | 249 | 1990 |
| Lisa Shannon | 296 | 2012 | Bill Pfingsten | 279 | 1996 | Robert Wood | 248 | 1996 |
| Barbara Davis | 295 | 2012 | Edward DeMoll | 279 | 1995 | Harry Fink | 246 | 2012 |
| Ron Kagarise | 295 | 1997 | Jon Corcoran | 279 | 2012 | Paul Zucker | 246 | 1993 |
| John Maloney | 293 | 2001 | Leanne Pemburn | 279 | 1995 | Bill Bowser, Deb Bowser | 244 | 1996 |
| Russ Ruffing | 292 | 2012 | Mark Pemburn | 279 | 1995 | Jim Nelson | 244 | 2012 |
| Dick Homan | 291 | 2004 | Michele Morris | 279 | 1992 | Tom Marko | 243 | 2007 |
| Pat Nistico | 291 | 2004 | Darius Ecker | 277 | 1998 | Derek Hudgins | 241 | 2012 |
| Tim Carney | 290 | 2012 | Thomas Valega | 277 | 1993 | Derek Richardson | 240 | 2012 |
| Tomas Dahlen | 290 | 2012 | Warren David Cummings | 275 | 2012 | David Farner | 239 | 2001 |
| Helen Zeichner | 289 | 2000 | Mary-Jo Betts | 272 | 2001 | Howard Patterson | 237 | 2012 |
| Michael O'Sullivan | 289 | 2012 | Victoria Fisher | 271 | 2012 | Kenneth Drier | 235 | 2001 |
| Howard Youth | 288 | 1998 | Bob Solem | 270 | 2008 | Polly Batchelder | 235 | 1990 |
| Burton Alexander | 286 | 2000 | Jeanne Woods | 267 | 1992 | Matthew Anthony | 234 | 2012 |
| David Gersten | 286 | 2008 | Leslie Fisher | 267 | 2000 | Lydia Schindler | 232 | 1997 |
| Emily Joyce | 286 | 1995 | Gary Nelson | 266 | 1993 | Andy Rabin | 230 | 2003 |
| Joy Peters | 286 | 2009 | David Wallace | 263 | 2001 | Matt Wlasniewski | 227 | 2000 |
| Marvin Hewitt | 286 | 1996 | Greg Butcher | 258 | 2012 | Nick Pulcinella | 227 | 2008 |

| | | | Maryland All-time I | ligh Y | ear Lists | 3 | | |
|------------------|-------|----------|---------------------|--------|-----------|------------------|-------|----------|
| Name | Total | Achieved | Name | Total | Achieved | Name | Total | Achieved |
| Jim Stasz | 345 | 2012 | Jim Brighton | 315 | 2010 | Kathy Calvert | 300 | 2012 |
| Mike Burchett | 342 | 2012 | Zach Baer | 315 | 2003 | Leslie Starr | 300 | 2010 |
| Betsy Bangert | 341 | 2012 | Jim Stasz | 314 | 2002 | Ron Gutberlet | 300 | 2010 |
| Jim Stasz | 338 | 2009 | Jeff Culler | 312 | 2012 | Stan Arnold | 300 | 2005 |
| Stan Arnold | 338 | 2009 | John Hubbell | 312 | 2009 | Matt Hafner | 300 | 2000 |
| Jim Brighton | 337 | 2009 | Hans Holbrook | 312 | 2005 | Paul O'Brien | 300 | 1991 |
| Edward Boyd | 335 | 2012 | Jim Stasz | 312 | 1994 | Jeff Shenot | 299 | 2012 |
| Joe Hanfman | 335 | 2012 | Ron Gutberlet | 311 | 2012 | Jim Green | 299 | 2011 |
| Nancy Magnusson | 334 | 2012 | Jeff Culler | 311 | 2011 | John Hubbell | 298 | 2011 |
| Jim Stasz | 333 | 2011 | Jeff Shenot | 311 | 2011 | Marcia Balestri | 298 | 2011 |
| Kevin Graff | 331 | 2009 | Dan Haas | 311 | 2008 | Jim Moore | 298 | 2010 |
| Jim Stasz | 330 | 2008 | George Jett | 311 | 1994 | Barbara Gearhart | 297 | 2009 |
| Jim Stasz | 330 | 2000 | Bill Hubick | 310 | 2010 | Dan Small | 296 | 2011 |
| Mike Burchett | 329 | 2004 | Jim Stasz | 310 | 2005 | Leslie Starr | 296 | 2009 |
| Mark Hoffman | 329 | 1994 | Mark Hoffman | 310 | 1992 | Jim Brighton | 296 | 2007 |
| Mikey Lutmerding | 328 | 2012 | Elaine Hendricks | 308 | 2011 | Jim Stasz | 296 | 1997 |
| Ron Gutberlet | 328 | 2009 | Jim Brighton | 308 | 2011 | Michael O'Brien | 296 | 1990 |
| Joe Hanfman | 327 | 2011 | Rob Ostrowski | 308 | 2010 | Jared Fisher | 295 | 2011 |
| Hans Holbrook | 327 | 2004 | Jim Stasz | 308 | 2006 | John Hubbell | 295 | 2008 |
| Dan Haas | 326 | 2011 | John Hubbell | 307 | 2012 | Matt Hafner | 295 | 2002 |
| Mike Burchett | 326 | 2011 | Bill Hubick | 307 | 2005 | Matt Hafner | 295 | 2001 |
| Mikey Lutmerding | 326 | 2008 | Jim Brighton | 307 | 2005 | Hans Holbrook | 294 | 2003 |
| Betsy Bangert | 324 | 2011 | John Hubbell | 306 | 2010 | Mark Hoffman | 294 | 1995 |
| Mikey Lutmerding | 323 | 2011 | Kevin Graff | 306 | 2008 | Marcia Balestri | 293 | 2012 |
| Jim Stasz | 322 | 2007 | Mary Ann Todd | 306 | 1994 | Jim Green | 293 | 2010 |
| Jim Stasz | 322 | 1999 | John Gregoire | 306 | 1985 | Mike Ostrowski | 293 | 2010 |
| Jared Fisher | 321 | 2012 | Bill Hubick | 305 | 2012 | J.B. Churchill | 293 | 2000 |
| Bill Hubick | 321 | 2009 | Joe Turner | 305 | 2011 | Jim Green | 292 | 2012 |
| J.B. Churchill | 321 | 2008 | Kevin Graff | 305 | 2007 | Rob Ostrowski | 292 | 2012 |
| Kevin Graff | 320 | 2012 | Jim Stasz | 305 | 2003 | Dave Powell | 292 | 2007 |
| Kevin Graff | 320 | 2011 | Jim Stasz | 305 | 1992 | Kevin Graff | 292 | 2006 |
| Leslie Starr | 320 | 2011 | Mike Ostrowski | 304 | 2011 | Mike Burchett | 291 | 2005 |
| Ron Gutberlet | 320 | 2011 | Jane Coskren | 304 | 1994 | Dave Perry | 291 | 1999 |
| Joe Hanfman | 320 | 2010 | Mark Hoffman | 304 | 1976 | Paul O'Brien | 291 | 1988 |
| Jim Stasz | 320 | 2004 | Kevin Graff | 303 | 2010 | Bob Ringler | 290 | 2012 |
| Matt Hafner | 320 | 2004 | Dan Haas | 303 | 2009 | Bill Hubick | 290 | 2007 |
| Marshall Iliff | 320 | 2000 | Mikey Lutmerding | 303 | 2007 | Bill Hubick | 290 | 2006 |
| Michael O'Brien | 320 | 1991 | Zach Baer | 303 | 2004 | Dan Haas | 289 | 2012 |
| Bill Hubick | 319 | 2011 | Stan Arnold | 303 | 2001 | Jeff Shenot | 289 | 2010 |
| Joe Hanfman | 319 | 2009 | George Jett | 303 | 1992 | Marshall Iliff | 289 | 2001 |
| Dave Powell | 319 | 2004 | Edward Boyd | 302 | 2011 | Lynn Davidson | 289 | 1986 |
| Matt Hafner | 318 | 2003 | Matt Hafner | 302 | 2011 | Jim Moore | 288 | 2011 |
| Dave Czaplak | 318 | 1994 | Marshall Iliff | 302 | 1999 | John Dennehy | 288 | 2011 |
| Michael O'Brien | 317 | 1994 | Jim Stasz | 302 | 1998 | Jim Green | 288 | 2008 |
| Warren Strobel | 316 | 2012 | Mary Ann Todd | 302 | 1995 | Parke John | 288 | 2003 |
| George Jett | 316 | 2008 | Dan Small | 301 | 2010 | Jim Stasz | 288 | 2001 |
| Elaine Hendricks | 315 | 2012 | Bill Hubick | 301 | 2008 | Michael O'Brien | 288 | 1984 |
| Leslie Starr | 315 | 2012 | Jim Brighton | 301 | 2008 | Joe Turner | 287 | 2010 |
| Matt Hafner | 315 | 2012 | Matt Hafner | 301 | 2006 | Barbara Gearhart | 287 | 2004 |
| Rob Ostrowski | 315 | 2011 | Kevin Graff | 301 | 2005 | Ottavio Janni | 287 | 1992 |
| Dan Haas | 315 | 2010 | Matt Hafner | 301 | 2005 | Paul O'Brien | 287 | 1986 |

| | | Mary | /land All-time High | Year L | ists (pa | ge 2) | | |
|-----------------|-------|----------|---------------------|--------|----------|----------------------------|-------|--------------|
| Name | Total | Achieved | Name | Total | Achieved | Name | Total | Achieved |
| Paul O'Brien | 287 | 1984 | John Gregoire | 277 | 1983 | Bob Ringler | 265 | 2009 |
| Dave Palmer | 286 | 2011 | Jeff Shenot | 276 | 2009 | Dave Powell | 265 | 2001 |
| Fred Shaffer | 286 | 2009 | Nancy Magnusson | 275 | 2011 | Leo Weigant | 265 | 1992 |
| George Jett | 286 | 1999 | J.B. Churchill | 275 | 2009 | Marcia Balestri | 264 | 2008 |
| John Gregoire | 286 | 1984 | Barbara Gearhart | 275 | 2007 | Norm Saunders | 264 | 2004 |
| Warren Strobel | 285 | 2011 | John Hubbell | 275 | 2005 | Jeff Culler | 263 | 2008 |
| John Dennehy | 285 | 2010 | John Hubbell | 275 | 2004 | Bob Ringler | 263 | 2006 |
| Marcia Balestri | 285 | 2010 | Paul O'Brien | 275 | 1994 | Carol Broderick | 263 | 2004 |
| Nico Sarbanes | 285 | 2009 | Larry Bonham | 275 | 1980 | Fred Shaffer | 262 | 2010 |
| Dave Powell | 285 | 2008 | Mike Walsh | 274 | 2010 | John Dennehy | 262 | 2009 |
| Stan Arnold | 285 | 2008 | Leo Weigant | 274 | 2009 | Nancy Magnusson | 262 | 2009 |
| John Hubbell | 285 | 2007 | Leo Weigant | 274 | 2007 | Carol Broderick | 262 | 2005 |
| Stan Arnold | 285 | 2004 | Mary Ann Todd | 274 | 2001 | Don Broderick | 262 | 2005 |
| John Maloney | 285 | 2001 | Leo Weigant | 273 | 2011 | J.B. Churchill | 262 | 2005 |
| Stan Arnold | 285 | 2000 | Joe Turner | 273 | 2009 | Don Broderick | 262 | 2004 |
| Michael O'Brien | 285 | 1988 | Mike Walsh | 273 | 2009 | Mary Ann Todd | 262 | 2000 |
| Bob Ringler | 285 | 1976 | Fred Shaffer | 271 | 2012 | Paul O'Brien | 262 | 1995 |
| Mary Ann Todd | 284 | 2012 | Leo Weigant | 271 | 2012 | Russ Ruffing | 261 | 2011 |
| Jeff Culler | 284 | 2010 | Bob Ringler | 271 | 2010 | Rod Burley | 261 | 2005 |
| Kevin Graff | 284 | 2004 | David Yeany | 271 | 2009 | Marcia Balestri | 261 | 2002 |
| Larry Bonham | 284 | 1991 | Jim Green | 271 | 2007 | Russ Ruffing | 260 | 2012 |
| Paul O'Brien | 284 | 1989 | Jim Stasz | 271 | 1991 | Sean McCandless | 260 | 2012 |
| Jared Satchell | 283 | 2011 | Dave Palmer | 270 | 2012 | Victoria Fisher | 260 | 2012 |
| Jim Green | 283 | 2009 | Fred Shaffer | 270 | 2012 | Joel Martin | 260 | 2012 |
| Marcia Balestri | 283 | 2009 | Barbara Gearhart | 270 | 2008 | Michael Bowen | 260 | 2011 |
| Ron Gutberlet | 283 | 2008 | Barbara Gearhart | 270 | 2005 | Matt Hafner | 260 | 2009 |
| J.B. Churchill | 283 | 2007 | Leo Weigant | 270 | 2003 | George Jett | 260 | 2004 |
| Rob Ostrowski | 282 | 2007 | Dave Powell | 270 | 2004 | Kye Jenkins | 259 | 2012 |
| Marshall Iliff | 282 | 1997 | George Armistead | 270 | 2000 | Parke John | 259 | 2012 |
| Paul O'Brien | 282 | 1987 | Nancy Magnusson | 269 | 2010 | Barbara Gearhart | 259 | 2007 |
| J.B. Churchill | 281 | 2004 | Sean McCandless | 269 | 2010 | Carol Broderick | 259 | 2003 |
| Marshall Iliff | 281 | 1992 | Rod Burley | 269 | 2007 | Don Broderick | 259 | 2003 |
| Michael O'Brien | 281 | 1989 | Mike Ostrowski | 268 | 2012 | Paul O'Brien | 259 | 1997 |
| Dan Small | 280 | 2012 | Bob Ringler | 268 | 2012 | Patty Craig | 259 | 1996 |
| Joel Martin | 279 | 2012 | Elaine Hendricks | 268 | 2009 | Larry Bonham | 259 | 1993 |
| John Dennehy | 279 | 2012 | Mike Ostrowski | 268 | 2009 | Les Roslund | 258 | 2011 |
| Joe Hanfman | 279 | 2012 | Bob Ringler | 268 | 2003 | Joel Martin | 258 | 2011 |
| Dave Powell | 279 | 2006 | Barbara Gearhart | 268 | 2007 | Mike Burchett | 258 | 2003 |
| Bob Ringler | 279 | 2004 | John Hubbell | 268 | 2006 | Dave Perry | 258 | 2003 |
| Fred Shaffer | 279 | 2004 | J.B. Churchill | 268 | 2003 | Patty Craig | 258 | 2001 |
| Gary Smyle | 279 | 2004 | Dave Powell | 267 | 2003 | Fred Shaffer | 257 | 2008 |
| Matt Hafner | 279 | 1999 | Elaine Hendricks | 267 | 2012 | Parke John | 257 | 2008 |
| | | 2012 | Paul O'Brien | | 1992 | Walter Ellison | | 2004 |
| Tim Carney | 278 | | | 267 | | | 257 | |
| Jeff Culler | 278 | 2009 | Mike Walsh | 266 | 2012 | Walter Ellison | 257 | 2003 |
| George Jett | 278 | 2005 | Dave Powell | 266 | 2005 | Leo Weigant | 256 | 2010 |
| Lynn Davidson | 278 | 1991 | J.B. Churchill | 266 | 1999 | Mike Walsh Fred Shaffer | 256 | 2008 |
| Lynn Davidson | 278 | 1988 | George Jett | 266 | 1998 | | 256 | 2007 2004 |
| Bob Ringler | 278 | 1986 | Larry Bonham | 266 | 1992 | Fran Saunders | 256 | |
| Hans Holbrook | 277 | 2007 | Mary Ann Todd | 265 | 2011 | Fred Shaffer | 256 | 2002 |
| Leo Weigant | 277 | 2000 | Stan Arnold | 265 | 2011 | Larry Bonham | 256 | 1995 |
| Michael O'Brien | 277 | 1987 | Ross Geredien | 265 | 2010 | | | |

Bird of the Year

74 birders participated in the 2012 Bird of the Year vote, and what options they had to vote for! In 2011, the voting was not close, as the Green Violetear ran away with victory in a landslide, receiving almost 2.5 times the number of total points as the second place bird, Black-headed Grosbeak. Not so in 2012. With several new state records and other species that rarely grace our region to choose from, it was crowded at the top in 2012.

The 2012 Bird of the Year winner is Talbot County's *Virginia's Warbler*, found by Jim Stasz and Ed Boyd on January 26, 2012. This secretive warbler garnered 30 1st-place votes, doubling the number of 1st-place votes of the next highest species. However, Pink-footed Goose, Herald Petrel, and Sabine's Gull all received healthy numbers of 2nd- and 3rd-place votes to place them in the top four. All species receiving votes are shown in the table, below, along with their respective number of 1st, 2nd, and 3rd place votes. Each 1st, 2nd, and 3rd place vote was assigned 3 points, 2 points, and 1 point respectively.

| <u>Rank</u> | <u>Species</u> | 1st-Place | 2nd-Place | 3rd-Place | Total Points |
|-------------|--------------------------|-----------|-----------|-----------|--------------|
| 1 | Virginia's Warbler | 30 | 10 | 8 | 118 |
| 2 | Pink-footed Goose | 15 | 18 | 5 | 86 |
| 3 | Herald Petrel | 10 | 10 | 7 | 57 |
| 4 | Sabine's Gull | 5 | 12 | 12 | 51 |
| 5 | Black-capped Petrel | 3 | 4 | 4 | 21 |
| 6 | Anhinga | 3 | 1 | 3 | 14 |
| 7 | Barnacle Goose | | 3 | 6 | 12 |
| 8 | Evening Grosbeak | | 3 | 4 | 10 |
| 9 | Le Conte's Sparrow | 2 | | 2 | 8 |
| 9 | Red Crossbill | 2 | | 2 | 8 |
| 11 | White-faced Storm-Petrel | 1 | 1 | 1 | 6 |
| 12 | Western Kingbird | | 2 | 1 | 5 |
| 12 | White-winged Crossbill | | 1 | 3 | 5 |
| 14 | Band-rumped Storm Petrel | | 2 | | 4 |
| 14 | Western Grebe | | 1 | 2 | 4 |
| 16 | Barrow's Goldeneye | 1 | | | 3 |
| 16 | Ruffed Grouse | 1 | | | 3 |
| 16 | Snow Bunting | 1 | | | 3 |
| 19 | Blue-winged Warbler | | 1 | | 2 |
| 19 | Common Redpoll | | 1 | | 2 |
| 19 | Swainson's Hawk | | 1 | | 2 |
| 19 | White Ibis | | 1 | | 2 |
| 19 | White-winged Dove | | 1 | | 2 |
| 19 | Yellow Headed Blackbird | | 1 | | 2 |
| 19 | Lark Sparrow | | | 2 | 2 |
| 19 | Long-eared Owl | | | 2 | 2 |
| 19 | Northern Saw-whet Owl | | | 2 | 2 |
| 28 | Calliope Hummingbird | | | 1 | 1 |
| 28 | Connecticut Warbler | | | 1 | 1 |
| 28 | Golden-winged Warbler | | | 1 | 1 |
| 28 | Harlequin Duck | | | 1 | 1 |
| 28 | Northern Wheatear | | | 1 | 1 |
| 28 | Rufous Hummingbird | | | 1 | 1 |
| 28 | Tufted Duck | | | 1 | 1 |
| 28 | Yellow Rail | | | 1 | 1 |

| | Maryland Months - Life Lists | | | | | | | | | | | |
|--------------------|------------------------------|--------------------|-------|--------------------|-------|--------------------|-------|--|--|--|--|--|
| January | | February | | March | | April | | | | | | |
| Name | Total | Name | Total | Name | Total | Name | Total | | | | | |
| Jim Stasz | 237 | Jim Stasz | 224 | Jim Stasz | 215 | Jim Stasz | 264 | | | | | |
| Matt Hafner | 213 | Jim Brighton | 199 | Jim Brighton | 201 | Matt Hafner | 256 | | | | | |
| Jim Brighton | 208 | Matt Hafner | 198 | Matt Hafner | 200 | Mark Hoffman | 248 | | | | | |
| Marshall J. Iliff | 206 | Joe Hanfman | 189 | Mark Hoffman | 198 | Bill Hubick | 246 | | | | | |
| Dave Powell | 205 | Bill Hubick | 188 | Marshall J. Iliff | 193 | John Hubbell | 241 | | | | | |
| Ron Gutberlet | 203 | John Hubbell | 183 | Ron Gutberlet | 191 | Jim Brighton | 240 | | | | | |
| Bill Hubick | 194 | Mark Hoffman | 178 | Joe Hanfman | 189 | Joe Hanfman | 237 | | | | | |
| Edward Boyd | 190 | Ron Gutberlet | 176 | Dan Haas | 187 | Norm Saunders | 237 | | | | | |
| Joe Hanfman | 188 | Norm Saunders | 176 | Bill Hubick | 186 | Dan Haas | 226 | | | | | |
| John Hubbell | 181 | Rob Ostrowski | 170 | Norm Saunders | 177 | Fred Fallon | 224 | | | | | |
| Michael Bowen | 177 | Fran Saunders | 169 | John Hubbell | 175 | Ron Gutberlet | 223 | | | | | |
| Norm Saunders | 177 | Chuck Stirrat | 168 | Rob Ostrowski | 171 | Fran Saunders | 222 | | | | | |
| Fred Fallon | 175 | Fred Fallon | 167 | Fran Saunders | 171 | Marshall J. Iliff | 221 | | | | | |
| Fran Saunders | 174 | Mike Burchett | 167 | Mike Burchett | 170 | Rob Ostrowski | 215 | | | | | |
| Mark Hoffman | 173 | Dan Haas | 163 | Mike Ostrowski | 168 | Dave Powell | 215 | | | | | |
| Rob Ostrowski | 170 | Marshall J. Iliff | 158 | Dan Small | 166 | Dan Small | 213 | | | | | |
| Dan Small | 169 | Mike Ostrowski | 158 | Michael Bowen | 165 | Edward Boyd | 213 | | | | | |
| Dan Haas | 168 | Betsy Bangert | 157 | Edward Boyd | 162 | Chuck Stirrat | 209 | | | | | |
| Mike Burchett | 168 | Dan Small | 154 | Betsy Bangert | 161 | Mike Ostrowski | 206 | | | | | |
| Betsy Bangert | 160 | Dave Powell | 150 | Fred Fallon | 160 | Mike Burchett | 203 | | | | | |
| Mike Ostrowski | 154 | Michael Bowen | 150 | Keith Eric Costley | 157 | Jared Fisher | 203 | | | | | |
| Dave Palmer | 151 | Keith Eric Costley | 148 | Jared Fisher | 151 | Keith Eric Costley | 201 | | | | | |
| Keith Eric Costley | 142 | Edward Boyd | 143 | Dave Powell | 146 | Michael Bowen | 193 | | | | | |
| Jared Fisher | 136 | Dave Palmer | 138 | Chuck Stirrat | 143 | Dave Palmer | 186 | | | | | |
| Sean McCandless | 136 | Jared Fisher | 134 | Dave Palmer | 133 | Betsy Bangert | 183 | | | | | |
| Chuck Stirrat | 130 | Steve Collins | 129 | David Kidwell | 128 | Russ Ruffing | 177 | | | | | |
| Steve Collins | 121 | Sean McCandless | 123 | Sean McCandless | 127 | Steve Collins | 166 | | | | | |
| David Kidwell | 120 | David Kidwell | 112 | Derek Richardson | 111 | Sean McCandless | 164 | | | | | |
| Jim Nelson | 102 | Russ Ruffing | 100 | Russ Ruffing | 110 | David Kidwell | 163 | | | | | |
| Russ Ruffing | 101 | Derek Richardson | 91 | Steve Collins | 101 | Tim Carney | 140 | | | | | |
| Derek Richardson | 99 | Tim Carney | 62 | Tim Carney | 98 | Derek Richardson | 132 | | | | | |
| Tim Carney | 88 | | | Jim Nelson | 92 | Jim Nelson | 123 | | | | | |
| Derek Hudgins | 83 | | | | | | | | | | | |

| | Maryland Months - Life Lists | | | | | | | | | | | |
|--------------------|------------------------------|--------------------|-------|--------------------|-------|--------------------|-------|--|--|--|--|--|
| May | | June | | July | | August | | | | | | |
| Name | Total | Name | Total | Name | Total | Name | Total | | | | | |
| Jim Stasz | 296 | Jim Stasz | 248 | Jim Stasz | 253 | Jim Stasz | 268 | | | | | |
| Matt Hafner | 287 | Matt Hafner | 241 | Matt Hafner | 238 | Matt Hafner | 257 | | | | | |
| Bill Hubick | 275 | Marshall J. Iliff | 231 | Marshall J. Iliff | 230 | Joe Hanfman | 245 | | | | | |
| Jim Brighton | 271 | John Hubbell | 226 | Bill Hubick | 218 | Bill Hubick | 232 | | | | | |
| Marshall J. Iliff | 268 | Bill Hubick | 225 | Joe Hanfman | 213 | Jim Brighton | 232 | | | | | |
| John Hubbell | 264 | Joe Hanfman | 221 | John Hubbell | 211 | John Hubbell | 231 | | | | | |
| Mark Hoffman | 260 | Jim Brighton | 215 | Ron Gutberlet | 205 | Marshall J. Iliff | 226 | | | | | |
| Joe Hanfman | 258 | Norm Saunders | 211 | Mark Hoffman | 186 | Ron Gutberlet | 225 | | | | | |
| Dan Haas | 251 | Fred Fallon | 206 | Jim Brighton | 184 | Mark Hoffman | 223 | | | | | |
| Norm Saunders | 250 | Ron Gutberlet | 202 | Fred Fallon | 184 | Dave Powell | 207 | | | | | |
| Ron Gutberlet | 250 | Mike Burchett | 202 | Rob Ostrowski | 181 | Dan Haas | 205 | | | | | |
| Mike Burchett | 246 | Fran Saunders | 199 | Mike Ostrowski | 175 | Edward Boyd | 204 | | | | | |
| Dave Powell | 245 | Mark Hoffman | 198 | Norm Saunders | 174 | Rob Ostrowski | 198 | | | | | |
| Rob Ostrowski | 244 | Michael Bowen | 194 | Fran Saunders | 170 | Mike Ostrowski | 198 | | | | | |
| Mike Ostrowski | 241 | Dave Powell | 190 | Michael Bowen | 168 | Mike Burchett | 195 | | | | | |
| Fran Saunders | 237 | Rob Ostrowski | 188 | Mike Burchett | 166 | Dan Small | 192 | | | | | |
| Edward Boyd | 234 | Chuck Stirrat | 186 | Dave Powell | 166 | Norm Saunders | 190 | | | | | |
| Chuck Stirrat | 232 | Betsy Bangert | 180 | Dan Haas | 166 | Michael Bowen | 189 | | | | | |
| Michael Bowen | 231 | Dan Haas | 172 | Jared Fisher | 165 | Fred Fallon | 186 | | | | | |
| Fred Fallon | 230 | Mike Ostrowski | 165 | Keith Eric Costley | 158 | Fran Saunders | 182 | | | | | |
| Dan Small | 227 | Sean McCandless | 165 | Dan Small | 150 | Tim Carney | 178 | | | | | |
| Keith Eric Costley | 226 | Tim Carney | 162 | Chuck Stirrat | 148 | Betsy Bangert | 172 | | | | | |
| Betsy Bangert | 217 | Dan Small | 160 | Tim Carney | 148 | Keith Eric Costley | 168 | | | | | |
| Jared Fisher | 214 | Jared Fisher | 159 | Edward Boyd | 147 | Jared Fisher | 164 | | | | | |
| David Kidwell | 201 | Edward Boyd | 155 | Dave Palmer | 139 | Dave Palmer | 163 | | | | | |
| Rob Hilton | 199 | Keith Eric Costley | 145 | Betsy Bangert | 134 | Sean McCandless | 161 | | | | | |
| Sean McCandless | 191 | Steve Collins | 139 | Russ Ruffing | 127 | Russ Ruffing | 153 | | | | | |
| Dave Palmer | 173 | Dave Palmer | 135 | Sean McCandless | 125 | Chuck Stirrat | 151 | | | | | |
| Tim Carney | 172 | Russ Ruffing | 135 | David Kidwell | 110 | Steve Collins | 137 | | | | | |
| Steve Collins | 168 | Derek Richardson | 94 | Derek Richardson | 102 | Derek Richardson | 91 | | | | | |
| Derek Richardson | 157 | David Kidwell | 91 | | | David Kidwell | 75 | | | | | |
| Russ Ruffing | 152 | | | | | | | | | | | |
| Jim Nelson | 145 | | | | | | | | | | | |
| Derek Hudgins | 133 | | | | | | | | | | | |

| | Maryland Months - Life Lists | | | | | | | | | | | |
|--------------------|------------------------------|--------------------|-------|--------------------|-------|--------------------|-------|--|--|--|--|--|
| September | | October | | November | | December | | | | | | |
| Name | Total | Name | Total | Name | Total | Name | Total | | | | | |
| Jim Stasz | 285 | Jim Stasz | 271 | Matt Hafner | 238 | Matt Hafner | 225 | | | | | |
| Matt Hafner | 261 | Matt Hafner | 262 | Bill Hubick | 230 | Jim Stasz | 215 | | | | | |
| John Hubbell | 254 | Mark Hoffman | 245 | Jim Stasz | 229 | Bill Hubick | 209 | | | | | |
| Mark Hoffman | 243 | Bill Hubick | 243 | Jim Brighton | 220 | Jim Brighton | 208 | | | | | |
| Bill Hubick | 238 | Rob Ostrowski | 239 | Mark Hoffman | 218 | Marshall J. Iliff | 204 | | | | | |
| Joe Hanfman | 236 | Jim Brighton | 237 | Ron Gutberlet | 216 | John Hubbell | 202 | | | | | |
| Marshall J. Iliff | 234 | John Hubbell | 233 | Joe Hanfman | 213 | Mark Hoffman | 196 | | | | | |
| Ron Gutberlet | 231 | Joe Hanfman | 231 | John Hubbell | 206 | Dave Powell | 192 | | | | | |
| Dan Haas | 231 | Dan Small | 228 | Dave Powell | 206 | Ron Gutberlet | 191 | | | | | |
| Jim Brighton | 226 | Marshall J. Iliff | 220 | Norm Saunders | 197 | Joe Hanfman | 186 | | | | | |
| Fred Fallon | 214 | Dan Haas | 218 | Rob Ostrowski | 195 | Norm Saunders | 182 | | | | | |
| Dave Powell | 213 | Mike Burchett | 217 | Fran Saunders | 194 | Fran Saunders | 178 | | | | | |
| Mike Ostrowski | 211 | Norm Saunders | 217 | Marshall J. Iliff | 193 | Dan Haas | 176 | | | | | |
| Mike Burchett | 208 | Ron Gutberlet | 213 | Mike Burchett | 193 | Michael Bowen | 174 | | | | | |
| Michael Bowen | 205 | Mike Ostrowski | 210 | Dan Small | 187 | Rob Ostrowski | 172 | | | | | |
| Edward Boyd | 202 | Dave Powell | 206 | Mike Ostrowski | 185 | Dan Small | 165 | | | | | |
| Dan Small | 200 | Edward Boyd | 193 | Dan Haas | 181 | Fred Fallon | 165 | | | | | |
| Rob Ostrowski | 198 | Fran Saunders | 190 | Betsy Bangert | 172 | Mike Burchett | 161 | | | | | |
| Norm Saunders | 198 | Fred Fallon | 189 | Jared Fisher | 166 | Edward Boyd | 161 | | | | | |
| Jared Fisher | 198 | Betsy Bangert | 186 | Fred Fallon | 165 | Mike Ostrowski | 156 | | | | | |
| Fran Saunders | 190 | Michael Bowen | 178 | Michael Bowen | 164 | Dave Palmer | 149 | | | | | |
| Betsy Bangert | 188 | Jared Fisher | 172 | Edward Boyd | 159 | Chuck Stirrat | 142 | | | | | |
| Chuck Stirrat | 188 | Chuck Stirrat | 171 | Sean McCandless | 155 | Steve Collins | 141 | | | | | |
| Keith Eric Costley | 175 | Tim Carney | 163 | Tim Carney | 150 | Keith Eric Costley | 140 | | | | | |
| Sean McCandless | 164 | Keith Eric Costley | 159 | Keith Eric Costley | 150 | Betsy Bangert | 137 | | | | | |
| Dave Palmer | 163 | Sean McCandless | 156 | Chuck Stirrat | 143 | Jared Fisher | 135 | | | | | |
| Tim Carney | 162 | Dave Palmer | 134 | Dave Palmer | 135 | Matthew Anthony | 128 | | | | | |
| Steve Collins | 151 | Steve Collins | 133 | David Kidwell | 135 | Russ Ruffing | 127 | | | | | |
| Russ Ruffing | 150 | David Kidwell | 127 | Steve Collins | 125 | Sean McCandless | 119 | | | | | |
| Jim Nelson | 145 | Russ Ruffing | 124 | Russ Ruffing | 93 | David Kidwell | 118 | | | | | |
| Derek Hudgins | 132 | Derek Richardson | 110 | Derek Richardson | 82 | Tim Carney | 117 | | | | | |
| David Kidwell | 130 | Derek Hudgins | 109 | | | Derek Richardson | 113 | | | | | |
| Derek Richardson | 125 | Jim Nelson | 107 | | | Derek Hudgins | 108 | | | | | |
| Rob Hilton | 123 | | | | | Jim Nelson | 86 | | | | | |

| | Maryland Months - All-time High Months | | | | | | | | | | |
|----------------|--|----------|--------------------|-------|----------|--------------------|-------|----------|--|--|--|
| Januar | у | | Februai | ry | _ | March |) | | | | |
| Name | * | Achieved | Name | Total | Achieved | Name | Total | Achieved | | | |
| Jim Stasz | 189 | 2009 | Jim Stasz | 185 | 2012 | Jim Stasz | 174 | 2012 | | | |
| Jim Brighton | 188 | 2009 | Joe Hanfman | 152 | 2012 | Rob Ostrowski | 149 | 2011 | | | |
| Jim Stasz | 187 | 2012 | Rob Ostrowski | 144 | 2011 | Ron Gutberlet | 149 | 2009 | | | |
| Ron Gutberlet | 184 | 2009 | Mike Ostrowski | 142 | 2011 | Ron Gutberlet | 147 | 2011 | | | |
| Matt Hafner | 177 | 2003 | Mike Burchett | 141 | 2012 | Joe Hanfman | 147 | 2011 | | | |
| Edward Boyd | 176 | 2012 | Betsy Bangert | 140 | 2012 | Bill Hubick | 146 | 2011 | | | |
| Ron Gutberlet | 164 | 2011 | Bill Hubick | 139 | 2011 | Joe Hanfman | 145 | 2012 | | | |
| Joe Hanfman | 142 | 2012 | Ron Gutberlet | 138 | 2011 | Mike Ostrowski | 145 | 2011 | | | |
| Ron Gutberlet | 139 | 2012 | Joe Hanfman | 135 | 2011 | Mike Burchett | 145 | 2012 | | | |
| Rob Ostrowski | 138 | 2011 | Dave Palmer | 130 | 2012 | Betsy Bangert | 145 | 2012 | | | |
| Joe Hanfman | 138 | 2011 | John Hubbell | 126 | 2007 | Ron Gutberlet | 141 | 2012 | | | |
| Rob Ostrowski | 138 | 2012 | Dan Haas | 120 | 2012 | Dan Haas | 141 | 2011 | | | |
| Dan Haas | 134 | 2011 | John Hubbell | 120 | 2011 | Edward Boyd | 138 | 2012 | | | |
| Bill Hubick | 132 | 2011 | Dan Haas | 119 | 2009 | Dan Haas | 136 | 2012 | | | |
| John Hubbell | 132 | 2009 | Rob Ostrowski | 118 | 2012 | John Hubbell | 131 | 2012 | | | |
| Dave Palmer | 131 | 2012 | Edward Boyd | 114 | 2012 | John Hubbell | 130 | 2011 | | | |
| Mike Ostrowski | 126 | 2011 | Jared Fisher | 113 | 2011 | Dan Haas | 127 | 2008 | | | |
| Edward Boyd | 121 | 2011 | Ron Gutberlet | 112 | 2012 | Edward Boyd | 127 | 2011 | | | |
| Michael Bowen | 121 | 2011 | John Hubbell | 112 | 2012 | Dan Haas | 125 | 2010 | | | |
| Dave Palmer | 119 | 2011 | Dan Haas | 106 | 2008 | Mark Schilling | 122 | 2012 | | | |
| Mike Burchett | 118 | 2012 | Keith Eric Costley | 106 | 2012 | Dave Palmer | 121 | 2012 | | | |
| Betsy Bangert | 117 | 2012 | Edward Boyd | 105 | 2010 | Keith Eric Costley | 114 | 2012 | | | |
| Dan Haas | 116 | 2012 | Mark Schilling | 102 | 2012 | Jared Fisher | 113 | 2012 | | | |
| April | | | May | | | June | | | | | |
| Name | | Achieved | Name | Total | Achieved | Name | Total | Achieved | | | |
| Bill Hubick | 199 | 2011 | Ron Gutberlet | 229 | 2009 | Ron Gutberlet | 183 | 2009 | | | |
| Joe Hanfman | 196 | 2012 | Bill Hubick | 215 | 2011 | Bill Hubick | 179 | 2011 | | | |
| Rob Ostrowski | 188 | 2011 | Joe Hanfman | 215 | 2012 | Joe Hanfman | 177 | 2012 | | | |
| Dan Haas | 185 | 2011 | Rob Ostrowski | 212 | 2011 | Mike Burchett | 172 | 2012 | | | |
| Ron Gutberlet | 182 | 2011 | Mike Ostrowski | 207 | 2011 | Joe Hanfman | 168 | 2011 | | | |
| Jared Fisher | 180 | 2011 | Dan Haas | 205 | 2009 | Betsy Bangert | 162 | 2012 | | | |
| Joe Hanfman | 179 | 2011 | John Hubbell | 205 | 2010 | Tim Carney | 160 | 2012 | | | |
| John Hubbell | 172 | 2009 | Dan Haas | 203 | 2008 | Rob Ostrowski | 145 | 2011 | | | |
| Mike Ostrowski | 172 | 2011 | Rob Ostrowski | 200 | 2012 | Dan Haas | 145 | 2011 | | | |
| Dan Haas | 170 | 2010 | Ron Gutberlet | 193 | 2011 | Ron Gutberlet | 144 | 2011 | | | |
| Edward Boyd | 169 | 2012 | Joe Hanfman | 190 | 2009 | John Hubbell | 142 | 2009 | | | |
| Dave Palmer | 169 | 2012 | Jared Fisher | 189 | 2012 | Mike Ostrowski | 134 | 2011 | | | |
| Ron Gutberlet | 168 | 2012 | Dan Haas | 186 | 2010 | John Hubbell | 124 | 2011 | | | |
| Edward Boyd | 167 | 2011 | Mike Burchett | 184 | 2012 | Jared Fisher | 120 | 2012 | | | |
| John Hubbell | 167 | 2011 | Edward Boyd | 183 | 2012 | Russ Ruffing | 118 | 2012 | | | |
| Dan Haas | 167 | 2008 | Dan Haas | 182 | 2011 | Edward Boyd | 116 | 2011 | | | |
| John Hubbell | 164 | 2012 | Dan Haas | 179 | 2012 | Dan Haas | 112 | 2008 | | | |
| Dan Haas | 162 | 2012 | Ron Gutberlet | 177 | 2012 | Jared Fisher | 112 | 2011 | | | |
| Jared Fisher | 162 | 2012 | Betsy Bangert | 175 | 2012 | Sean McCandless | 109 | 2010 | | | |
| Dan Haas | 161 | 2009 | John Hubbell | 174 | 2012 | Rob Ostrowski | 107 | 2012 | | | |
| Mike Burchett | 160 | 2012 | Joe Hanfman | 171 | 2011 | Dave Palmer | 103 | 2010 | | | |
| Russ Ruffing | 160 | 2012 | Edward Boyd | 166 | 1991 | Dave Palmer | 102 | 2011 | | | |
| Dave Palmer | 155 | 2011 | Keith Eric Costley | 164 | 2012 | Russ Ruffing | 99 | 2011 | | | |

| | | Mary | land Months - All-tin | ne Hi | gh Month | ns (2) | | |
|--------------------|-------|----------|-----------------------|-------|----------|-----------------|-------|----------|
| July | | | August | t | _ | Septemb | oer | |
| Name | Total | Achieved | Name | Total | Achieved | Name | Total | Achieved |
| Joe Hanfman | 180 | 2009 | Joe Hanfman | 184 | 2010 | Ron Gutberlet | 189 | 2009 |
| Ron Gutberlet | 175 | 2009 | Joe Hanfman | 181 | 2012 | John Hubbell | 188 | 2009 |
| Rob Ostrowski | 170 | 2011 | Joe Hanfman | 178 | 2011 | Mike Ostrowski | 184 | 2010 |
| Mike Ostrowski | 165 | 2011 | Ron Gutberlet | 176 | 2009 | Joe Hanfman | 183 | 2012 |
| Bill Hubick | 157 | 2011 | Tim Carney | 170 | 2012 | Ron Gutberlet | 181 | 2011 |
| Joe Hanfman | 150 | 2011 | Mike Burchett | 170 | 2012 | Joe Hanfman | 174 | 2009 |
| Joe Hanfman | 149 | 2012 | John Hubbell | 163 | 2012 | Dan Haas | 173 | 2011 |
| Ron Gutberlet | 146 | 2011 | Ron Gutberlet | 163 | 2012 | Mike Burchett | 170 | 2012 |
| Jared Fisher | 146 | 2011 | John Hubbell | 163 | 2009 | Bill Hubick | 170 | 2011 |
| John Hubbell | 144 | 2010 | Dan Haas | 162 | 2008 | Dan Haas | 170 | 2010 |
| Dan Haas | 139 | 2009 | Bill Hubick | 160 | 2011 | Joe Hanfman | 167 | 2011 |
| John Hubbell | 128 | 2011 | Edward Boyd | 159 | 2012 | Dan Haas | 161 | 2008 |
| Dan Haas | 123 | 2011 | Betsy Bangert | 159 | 2012 | Betsy Bangert | 161 | 2012 |
| Rob Ostrowski | 123 | 2012 | Mike Ostrowski | 153 | 2010 | John Hubbell | 161 | 2011 |
| Dave Palmer | 120 | 2011 | Ron Gutberlet | 152 | 2011 | John Hubbell | 157 | 2012 |
| Russ Ruffing | 120 | 2011 | Dave Palmer | 148 | 2012 | Dan Haas | 157 | 2009 |
| Dave Palmer | 115 | 2012 | Dave Palmer | 146 | 2011 | Rob Ostrowski | 156 | 2011 |
| Tim Carney | 109 | 2012 | John Hubbell | 145 | 2011 | Jared Fisher | 156 | 2012 |
| Edward Boyd | 105 | 2012 | Edward Boyd | 144 | 2010 | Mike Ostrowski | 156 | 2011 |
| Dan Haas | 102 | 2010 | Rob Ostrowski | 140 | 2011 | Jared Fisher | 156 | 2011 |
| John Hubbell | 97 | 2012 | Dan Haas | 139 | 2009 | Tim Carney | 154 | 2012 |
| Keith Eric Costley | 92 | 2012 | Russ Ruffing | 139 | 2012 | Ron Gutberlet | 154 | 2012 |
| Dan Haas | 92 | 2012 | Dan Haas | 135 | 2012 | Dan Haas | 154 | 2012 |
| Octob | | | Novemb | | | Decemb | er | |
| Name | Total | Achieved | Name | Total | Achieved | Name | Total | Achieved |
| Rob Ostrowski | 196 | 2011 | Mike Ostrowski | 158 | 2010 | Ron Gutberlet | 143 | 2012 |
| Ron Gutberlet | 183 | 2011 | Ron Gutberlet | 157 | 2008 | Joe Hanfman | 143 | 2008 |
| Joe Hanfman | 181 | 2011 | Joe Hanfman | 156 | 2011 | Ron Gutberlet | 141 | 2008 |
| Mike Burchett | 178 | 2012 | Rob Ostrowski | 154 | 2011 | Rob Ostrowski | 136 | 2011 |
| Rob Ostrowski | 173 | 2012 | Bill Hubick | 151 | 2011 | Joe Hanfman | 132 | 2012 |
| Mike Ostrowski | 168 | 2010 | Ron Gutberlet | 149 | 2011 | Dan Haas | 129 | 2008 |
| Mike Ostrowski | 165 | 2011 | Mike Burchett | 148 | 2012 | John Hubbell | 129 | 2009 |
| Joe Hanfman | 162 | 2012 | Ron Gutberlet | 146 | 2012 | Matthew Anthony | 128 | 2011 |
| Tim Carney | 162 | 2012 | John Hubbell | 144 | 2012 | Ron Gutberlet | 127 | 2011 |
| Betsy Bangert | 159 | 2012 | Tim Carney | 139 | 2012 | Bill Hubick | 124 | 2011 |
| John Hubbell | 156 | 2009 | Betsy Bangert | 139 | 2012 | Mike Ostrowski | 123 | 2010 |
| Dan Haas | 155 | 2012 | Dan Haas | 139 | 2008 | Dave Palmer | 123 | 2011 |
| Dan Haas | 154 | 2011 | Sean McCandless | 136 | 2012 | Edward Boyd | 123 | 2010 |
| Dan Haas | 150 | 2009 | John Hubbell | 135 | 2009 | Dan Haas | 122 | 2010 |
| Dan Haas | 148 | 2010 | Joe Hanfman | 133 | 2012 | Joe Hanfman | 121 | 2011 |
| Jared Fisher | 148 | 2012 | Mike Ostrowski | 132 | 2011 | John Hubbell | 120 | 2012 |
| Bill Hubick | 146 | 2011 | Rob Ostrowski | 131 | 2012 | Dan Haas | 120 | 2009 |
| Ron Gutberlet | 141 | 2012 | Dan Haas | 129 | 2012 | Mike Ostrowski | 118 | 2011 |
| Sean McCandless | 137 | 2012 | John Hubbell | 129 | 2011 | Dave Palmer | 118 | 2012 |
| John Hubbell | 133 | 2011 | Jared Fisher | 127 | 2012 | John Hubbell | 117 | 2011 |
| Dave Palmer | 130 | 2012 | Edward Boyd | 123 | 2012 | Tim Carney | 114 | 2012 |
| Edward Boyd | | | | | | | | |
| Euwaru buvu | 128 | 2011 | Dave Palmer | 122 | 2012 | Rob Ostrowski | 113 | 2012 |

| | | Maryland M | onths | | | |
|--------------------|-------|--------------------------|--------|----------------------|----------|----------|
| Month Closeouts - | Life | Total Month Ticks | - Life | Total Month Tic | ks - Yea | ar |
| Name | Total | Name | Total | Name | Total | Achieved |
| Jim Stasz | 112 | Jim Stasz | 3005 | Ron Gutberlet | 1993 | 2009 |
| Matt Hafner | 100 | Marshall J. Iliff | 2948 | Joe Hanfman | 1967 | 2012 |
| Jim Brighton | 85 | Matt Hafner | 2876 | Rob Ostrowski | 1928 | 2011 |
| John Hubbell | 84 | Bill Hubick | 2684 | Bill Hubick | 1918 | 2011 |
| Ron Gutberlet | 82 | Jim Brighton | 2641 | Ron Gutberlet | 1906 | 2011 |
| Bill Hubick | 81 | John Hubbell | 2607 | Joe Hanfman | 1891 | 2011 |
| Mark Hoffman | 81 | Joe Hanfman | 2606 | Mike Ostrowski | 1783 | 2011 |
| Edward Boyd | 77 | Mark Hoffman | 2566 | Mike Burchett | 1759 | 2012 |
| Joe Hanfman | 76 | Ron Gutberlet | 2526 | John Hubbell | 1729 | 2009 |
| Rob Ostrowski | 67 | Dan Haas | 2344 | Betsy Bangert | 1673 | 2012 |
| Dave Powell | 65 | Rob Ostrowski | 2341 | Dan Haas | 1673 | 2011 |
| Dan Haas | 64 | Dave Powell | 2341 | Ron Gutberlet | 1635 | 2012 |
| Mike Burchett | 63 | Mike Burchett | 2296 | Dan Haas | 1621 | 2009 |
| Fred Fallon | 62 | Fred Fallon | 2265 | Rob Ostrowski | 1613 | 2012 |
| Mike Ostrowski | 60 | Mike Ostrowski | 2227 | John Hubbell | 1610 | 2011 |
| Dan Small | 59 | Dan Small | 2211 | Dan Haas | 1601 | 2008 |
| Keith Eric Costley | 55 | Michael Bowen | 2188 | Dave Palmer | 1585 | 2012 |
| Chuck Stirrat | 50 | Edward Boyd | 2163 | Dan Haas | 1561 | 2012 |
| Betsy Bangert | 45 | Betsy Bangert | 2047 | John Hubbell | 1543 | 2012 |
| Jared Fisher | 44 | Chuck Stirrat | 2011 | Edward Boyd | 1530 | 2012 |
| Derek Richardson | 42 | Jared Fisher | 1997 | Dan Haas | 1523 | 2010 |
| Steve Collins | 40 | Keith Eric Costley | 1969 | Jared Fisher | 1507 | 2012 |
| Russ Ruffing | 40 | Sean McCandless | 1786 | Tim Carney | 1497 | 2012 |
| Sean McCandless | 39 | Dave Palmer | 1699 | Dave Palmer | 1456 | 2011 |
| Tim Carney | 39 | Tim Carney | 1640 | Jared Fisher | 1434 | 2011 |
| Jim Nelson | 33 | Russ Ruffing | 1549 | Edward Boyd | 1371 | 2011 |
| David Kidwell | 27 | Steve Collins | 1511 | Keith Eric Costley | 1364 | 2012 |
| Frank Fogarty | 13 | David Kidwell | 1510 | Russ Ruffing | 1291 | 2012 |
| Trank rogarty | 13 | Derek Richardson | 1307 | Sean McCandless | 1189 | 2012 |
| | | Derek Menarason | 1307 | Michael Bowen | 1186 | 2012 |
| | | | | Mark Schilling | 1182 | 2011 |
| | | | | Russ Ruffing | 1153 | 2012 |
| | | | | Sean McCandless | 1097 | 2009 |
| | | | | Sean McCandless | 1008 | 2010 |
| Month Closeouts - | 2012 | | | Scan Miceanaless | 1000 | 2010 |
| Name | Total | | | | | |
| | 49 | | | | | |
| Joe Hanfman | | | | | | |
| Rob Ostrowski | 39 | | | | | |
| Dan Haas | 36 | | | | | |
| Tim Carney | 36 | | | | | |
| Russ Ruffing | 30 | | | | | |
| Mike Burchett | 25 | | | | | |
| Betsy Bangert | 20 | | | | | |
| John Hubbell | 20 | | | | | |
| Derek Richardson | 14 | | | | | |

| | | District of Co | olumbia | Months - Life List | S | | |
|---------------|---------------|----------------|---------|--------------------|-----|---------------|-----|
| January | | February | | March | | April | |
| Paul Pisano | 115 | Paul Pisano | 112 | Paul Pisano | 127 | Paul Pisano | 178 |
| Michael Bowen | 106 | Michael Bowen | 85 | John Hubbell | 110 | Rob Hilton | 173 |
| Rob Hilton | Rob Hilton 94 | | 85 | Michael Bowen | 104 | John Hubbell | 151 |
| John Hubbell | 89 | Jason Berry | 80 | Rob Hilton | 111 | Michael Bowen | 148 |
| Jason Berry | 39 | Rob Hilton | 73 | Jason Berry | 94 | Jason Berry | 151 |
| May | | June | | July | | August | |
| Paul Pisano | 201 | Paul Pisano | 120 | Paul Pisano | 111 | Paul Pisano | 146 |
| Rob Hilton | 184 | Rob Hilton | 99 | Rob Hilton | 102 | Rob Hilton | 139 |
| Michael Bowen | 171 | John Hubbell | 96 | John Hubbell | 97 | John Hubbell | 123 |
| John Hubbell | 147 | Michael Bowen | 80 | Jason Berry | 85 | Michael Bowen | 120 |
| Jason Berry | 148 | Jason Berry | 70 | Michael Bowen | 84 | Jason Berry | 119 |
| September | | October | | November | | December | |
| Rob Hilton | 167 | Paul Pisano | 158 | Paul Pisano | 135 | Paul Pisano | 122 |
| Paul Pisano | 165 | Rob Hilton | 145 | Rob Hilton | 122 | Rob Hilton | 108 |
| Jason Berry | 136 | Jason Berry | 145 | Michael Bowen | 106 | Michael Bowen | 108 |
| Michael Bowen | 133 | Michael Bowen | 119 | John Hubbell | 101 | John Hubbell | 101 |
| John Hubbell | 123 | John Hubbell | 113 | Jason Berry | 89 | Jason Berry | 67 |

Note: there are not enough submissions (only two birders) to warrant the inclusion of DC all-time high individual months in this report.

Maryland Big Days

214 is the all-time high Big Day for Maryland. Only six have exceeded 200 species. No new statewide Big Days have been reported in the last three birding years.

| Total | Date | Team Members | Playback? | Best Birds | Noteworthy Misses |
|-------|----------|---|-----------|---|--|
| 214 | 05/22/02 | Marshall Iliff, Matt Hafner, Jim Stasz, Andrew Farnsworth | No | Eared Grebe, Yellow-bellied Flycatcher, Sedge Wren, Sooty Shearwater, American Wigeon | Brown-headed Nuthatch, Winter Wren, Swainson's Thrush |
| 206 | 05/18/96 | Michael & John O'Brien, Ottavio Janni, Paul Pisano | No | White-rumped Sandpiper, Sedge Wren, 32 warblers! | Whip-poor-will |
| 206 | 05/18/98 | Michael & Paul O'Brien, Paul Pisano, Ottavio Janni, Will Russell | No | Black Rail, Red Crossbill, 29 warbler species | Saw-whet Owl, Raven, Summer Tanager |
| 204 | 05/19/01 | Marshall Iliff, Matt Hafner, George Armistead | No | Pacific Loon, Great Cormorant, Short-eared Owl | Northern Gannet |
| 200 | 05/24/09 | Matt Hafner, Bill Hubick, Jim Brighton, Mikey Lutmerding, Ron Gutberlet, Zach Baer | No | American Bittern, American White Pelican, Iceland Gull, Glaucous Gull | Wood Thrush, Yellow- throated Warbler, Brown Creeper |
| 200 | 05/07/99 | Michael & Paul O'Brien, Ottavio Janni, Paul Pisano | No | Roseate Tern | Grebes, Accipiters |
| 196 | 05/18/01 | Michael & Paul O'Brien, Ottavio Janni, Paul Pisano | No | Pacific Loon | |
| 189 | 05/06/95 | Michael & Paul O'Brien, Ottavio Janni, Paul Pisano | No | Black Rail, Jaeger sp, Barn Owl, Loggerhead Shrike | |
| 188 | 05/07/90 | Michael & Paul O'Brien,Lynn Davidson, Greg Gough, Paul Pisano | No | Sandhill Crane | Prairie Warbler, Summer Tanager, Blue Grosbeak |
| 186 | 05/14/88 | Michael & Paul O'Brien, Lynn Davidson, Paul Pisano | No | Jaeger sp, Pine Siskin | Clapper Rail, Tufted Titmouse, Yellow-rumped & Prothonotary Warblers |
| 186 | 05/19/00 | Michael & Paul O'Brien, Marshall Iliff, Ottavio Janni | No | Long-eared, Short-eared, Saw- whet - ran all the owls! | Red-shouldered Hawk, Black, Clapper Rails |
| 185 | 05/17/97 | Michael & Paul O'Brien, Greg Gough, Ottavio Janni | No | Pine Siskin, Purple Finch | Semipalmated Plover |
| 185 | 05/12/89 | Michael & Paul O'Brien, Lynn Davidson, Greg Gough, Paul Pisano | No | Canvasback, Bufflehead | Several Warblers |
| 185 | 05/08/93 | Michael & Paul O'Brien, Paul Pisano, anybody else? | No | 7 thrushes, 27 warblers | Black-capped Chickadee |
| 182 | 05/18/91 | Michael & Paul O'Brien, Lynn Davidson, Paul Pisano | No | White-rumped Sandpiper | |
| 181 | 05/10/86 | Michael & Paul O'Brien, Lynn Davidson, Greg Gough, Paul Pisano | No | Canvasback | Clapper Rail |
| 176 | 05/09/94 | Paul O'Brien, Ottavio Janni, Paul Pisano | No | Black Scoter; 27 warblers | Whip-poor-will |
| 176 | 05/16/87 | Michael & Paul O'Brien, Lynn Davidson, Greg Gough, Paul Pisano | No | Henslow's Sparrow | Chestnut-sided Warbler |

General County Lists

Jim Stasz leads in virtually every category – his Closeouts and Total County Ticks may never be exceeded!

| | | | County Closeouts - | Life (| 245 max) | | | |
|-------------------|-------|---------|--------------------|--------|----------|------------------|-------|---------|
| Name | Total | Updated | Name | Total | Updated | Name | Total | Updated |
| Jim Stasz | 194 | 2012 | Kathy Calvert | 76 | 2012 | Lynn Davidson | 40 | 1998 |
| John Hubbell | 161 | 2012 | John Dennehy | 76 | 2012 | Paul Nistico | 36 | 2005 |
| Bill Hubick | 137 | 2012 | Rob Ostrowski | 74 | 2012 | Lou Nielsen | 33 | 2012 |
| Bob Ringler | 137 | 2011 | Mike Ostrowski | 66 | 2012 | Fran Saunders | 32 | 2011 |
| Dave Powell | 127 | 2012 | Phil Davis | 63 | 2012 | Norm Saunders | 32 | 2011 |
| Jim Green | 125 | 2012 | Dave Harvey | 62 | 2007 | Duvall Sollers | 31 | 2012 |
| Marshall J. Iliff | 121 | 2011 | Kevin Graff | 60 | 2010 | Jim Moore | 31 | 2011 |
| Jim Brighton | 117 | 2012 | Joel Martin | 59 | 2012 | Anna Urciolo | 27 | 2012 |
| Matt Hafner | 114 | 2012 | John Gregoire | 59 | 2005 | Sue Hamilton | 24 | 2003 |
| Stan Arnold | 110 | 2011 | Larry Bonham | 57 | 1995 | Burton Alexander | 24 | 2000 |
| Elaine Hendricks | 107 | 2012 | Michele Morris | 51 | 1992 | Dan Haas | 22 | 2012 |
| Dave Perry | 102 | 2011 | George Jett | 50 | 2012 | David Holmes | 22 | 1994 |
| Hans Holbrook | 102 | 2009 | Marcia Balestri | 50 | 2012 | Michael Bowen | 17 | 2011 |
| Joe Hanfman | 101 | 2012 | J.B. Churchill | 50 | 2011 | Matt Tillett | 16 | 2010 |
| Rick Blom | 99 | 1999 | Dotty Mumford | 50 | 2006 | Jared Satchell | 7 | 2011 |
| Steve Sanford | 93 | 2007 | Jeff Culler | 46 | 2012 | Joy Peters | 7 | 2009 |
| Harvey Mudd | 88 | 2011 | Fred Fallon | 45 | 2012 | Clifton Barry | 6 | 1990 |
| Ron Gutberlet | 82 | 2012 | Leslie Starr | 42 | 2011 | Ross Geredien | 3 | 2012 |
| Edward Boyd | 77 | 2012 | David Walbeck | 42 | 2002 | Steve Collins | 1 | 2012 |
| Helen Patton | 76 | 2012 | Marion Mudd | 40 | 2011 | Russ Ruffing | 1 | 2012 |

| | | Coun | ty Closeouts - All- | time H | igh Year | Lists | | |
|----------------|-------|----------|---------------------|--------|----------|----------------|-------|----------|
| Name | Total | Achieved | Name | Total | Achieved | Name | Total | Achieved |
| Jim Stasz | 83 | 2002 | J.B. Churchill | 25 | 2000 | Jim Stasz | 12 | 2005 |
| Dave Perry | 80 | 2001 | Joe Hanfman | 24 | 2011 | Jeff Culler | 11 | 2011 |
| Jim Stasz | 65 | 1999 | Joe Hanfman | 24 | 2010 | Rob Ostrowski | 11 | 2009 |
| John Hubbell | 59 | 2003 | Jim Brighton | 24 | 2005 | Dave Powell | 11 | 2005 |
| Ron Gutberlet | 51 | 2011 | Bill Hubick | 24 | 2006 | Anna Urciolo | 10 | 2012 |
| Dave Perry | 48 | 1999 | Jim Green | 23 | 2008 | John Hubbell | 10 | 2009 |
| Phil Davis | 44 | 1995 | Hans Holbrook | 22 | 2005 | Ron Gutberlet | 10 | 2008 |
| Jim Green | 43 | 2007 | Jim Green | 21 | 2011 | John Hubbell | 9 | 2004 |
| Rob Ostrowski | 40 | 2010 | Joe Hanfman | 21 | 2012 | Dave Powell | 8 | 2012 |
| Stan Arnold | 39 | 2005 | Jim Green | 21 | 2009 | Jim Stasz | 8 | 2004 |
| Bill Hubick | 36 | 2008 | George Jett | 21 | 1995 | Jared Satchell | 7 | 2011 |
| Bill Hubick | 35 | 2007 | Dave Powell | 20 | 2007 | John Hubbell | 7 | 2011 |
| Ron Gutberlet | 34 | 2009 | Dave Powell | 18 | 2006 | John Hubbell | 7 | 2008 |
| Bill Hubick | 30 | 2011 | Dave Powell | 16 | 2008 | Matt Tillett | 5 | 2010 |
| John Dennehy | 30 | 2010 | Hans Holbrook | 15 | 2004 | Helen Patton | 5 | 2001 |
| Leslie Starr | 30 | 2010 | Jim Stasz | 14 | 2008 | Helen Patton | 5 | 2000 |
| Rob Ostrowski | 29 | 2011 | Jim Stasz | 14 | 2007 | John Hubbell | 4 | 2012 |
| Bill Hubick | 29 | 2005 | Jim Green | 14 | 2010 | Ron Gutberlet | 2 | 2012 |
| Jim Stasz | 28 | 1998 | Anna Urciolo | 14 | 2011 | Dave Powell | 2 | 2001 |
| Bill Hubick | 27 | 2009 | Leslie Starr | 12 | 2011 | Dave Powell | 2 | 2003 |
| Mike Ostrowski | 26 | 2011 | Jim Stasz | 12 | 2000 | | | |
| Ron Gutberlet | 25 | 2010 | Dave Powell | 12 | 2004 | | | |

| | | 7 | ota | I County Ticks | · Life (| 7375 ma | x) | | | |
|---|---|--|-----|--|--|---|----------|--|---|--|
| Name | Total | Updated | | Name | Total | Updated | | Name | Total | Updated |
| Jim Stasz | 6409 | 2012 | | Joel Martin | 4113 | 2012 | | Mike Burchett | 3010 | 2012 |
| Bob Ringler | 5577 | 2012 | | Steve Sanford | 4087 | 2007 | | Joy Bowen | 2869 | 2010 |
| John Hubbell | 5488 | 2012 | | Marion Mudd | 4072 | 2011 | | Kye Jenkins | 2858 | 2012 |
| Bill Hubick | 5328 | 2012 | | Mike Ostrowski | 4064 | 2012 | | Sue Hamilton | 2794 | 2003 |
| Matt Hafner | 5268 | 2012 | | J.B Churchill | 4010 | 2012 | | Rob Hilton | 2737 | 2012 |
| Jim Brighton | 5146 | 2012 | | Dave Harvey | 3972 | 2007 | | Jane Fallon | 2662 | 2011 |
| Marshall J. Iliff | 5136 | 2011 | | Fred Fallon | 3943 | 2012 | | Jared Satchell | 2431 | 2011 |
| Hans Holbrook | 5063 | 2009 | | Jeff Culler | 3816 | 2012 | | Betsy Bangert | 2405 | 2012 |
| Dave Powell | 5056 | 2012 | | Dan Haas | 3701 | 2012 | | Matt Tillett | 2367 | 2010 |
| Jim Green | 4983 | 2012 | | Leslie Starr | 3658 | 2012 | | Warren Strobel | 2321 | 2012 |
| Joe Hanfman | 4961 | 2012 | | Phil Davis | 3638 | 2012 | | Ray Kiddy | 2306 | 2008 |
| Stan Arnold | 4898 | 2011 | | Norm Saunders | 3502 | 2011 | | Ross Geredien | 2099 | 2012 |
| Edward Boyd | 4829 | 2012 | | Michael Bowen | 3486 | 2012 | | Steve Collins | 2090 | 2012 |
| Harvey Mudd | 4802 | 2011 | | Tom Feild | 3470 | 2007 | k | Keith Eric Costley | 1967 | 2012 |
| Elaine Hendricks | 4556 | 2012 | | Rod Burley | 3436 | 2012 | | Russ Ruffing | 1960 | 2012 |
| Kevin Graff | 4533 | 2010 | | Fran Saunders | 3306 | 2011 | | David Kidwell | 1874 | 2012 |
| Dave Perry | 4490 | 2012 | | Paul Nistico | 3273 | 2005 | | Tim Carney | 1805 | 2012 |
| Ron Gutberlet | 4454 | 2012 | | Lou Nielsen | 3243 | 2012 | | J. Tyler Bell | 1371 | 2012 |
| George Jett | 4322 | 2012 | | David Walbeck | 3210 | 2002 | | Derek Hudgins | 1125 | 2012 |
| Rob Ostrowski | 4244 | 2012 | | Joe Turner | 3195 | 2011 | | Jane Kostenko | 1080 | 2012 |
| Kathy Calvert | 4169 | 2012 | | Jim Moore | 3141 | 2011 | | Jim Nelson | 1075 | 2012 |
| Helen Patton | 4138 | 2012 | | Anna Urciolo | 3040 | 2012 | | Derek Richardson | 973 | 2012 |
| John Dennehy | 4116 | 2012 | | Dan Small | 3011 | 2012 | Ν | /latthew Anthony | 803 | 2012 |
| Total County T | ioko | 2042 | | Tatal C | t' | Tioko / | \II_tin | na High Vaar I | ioto | |
| Total County 1 | ICKS - | 2012 | | i otai C | ounty | I ICKS - F | -\II-LII | ne High Year L | ISTS | |
| Name | | Z U I Z Fotal | | Name | | Achieved | -11-LII | Name | | Achieved |
| - | 7 | | | | | | -MI-LII | | | Achieved 2009 |
| Name | 3 | Γotal | | Name | Total | Achieved | -MI-CII | Name | Total | |
| Name Jim Stasz | 3 3 | Total 8 738 | | Name Jim Stasz | Total 4086 | Achieved 2002 | | Name Jim Green | Total 2964 | 2009 |
| Name Jim Stasz Joe Hanfman | 3 3 2 | Fotal 1 738 3225 | | Name Jim Stasz Jim Stasz | Total 4086 3738 | Achieved 2002 2012 | -ti-tii | Name Jim Green Jim Green | Total 2964 2913 | 2009 2009 |
| Name Jim Stasz Joe Hanfman John Hubbell | 3 3 2 2 | Fotal 8 738 8225 2452 | | Name Jim Stasz Jim Stasz Ron Gutberlet | Total 4086 3738 3408 | Achieved 2002 2012 2011 | -41-411 | Name Jim Green Jim Green John Hubbell | Total 2964 2913 2892 | 2009 2009 2007 |
| Name Jim Stasz Joe Hanfman John Hubbell Edward Boyd | 3 3 2 2 2 | Total 8 738 8225 2452 2323 | | Name Jim Stasz Jim Stasz Ron Gutberlet Joe Hanfman | Total 4086 3738 3408 3360 | Achieved 2002 2012 2011 2011 | AII-(II | Name Jim Green Jim Green John Hubbell John Hubbell | Total 2964 2913 2892 2877 | 2009 2009 2007 2007 |
| Name Jim Stasz Joe Hanfman John Hubbell Edward Boyd Ron Gutberlet | 1 3 2 2 2 1 | Fotal 2738 3225 2452 2323 2150 | | Name Jim Stasz Jim Stasz Ron Gutberlet Joe Hanfman Dave Perry | Total 4086 3738 3408 3360 3322 | Achieved 2002 2012 2011 2011 2001 | AII-(II | Name Jim Green Jim Green John Hubbell John Hubbell Kevin Graff | Total 2964 2913 2892 2877 2853 | 2009 2009 2007 2007 2010 |
| Name Jim Stasz Joe Hanfman John Hubbell Edward Boyd Ron Gutberlet Dave Powell | 3 3 2 2 2 1 1 | Fotal 2738 2225 2452 2323 2150 | | Name Jim Stasz Jim Stasz Ron Gutberlet Joe Hanfman Dave Perry Jim Green | Total 4086 3738 3408 3360 3322 3306 | Achieved 2002 2012 2011 2011 2001 2011 | | Name Jim Green Jim Green John Hubbell John Hubbell Kevin Graff Jim Green | Total 2964 2913 2892 2877 2853 2806 | 2009 2009 2007 2007 2010 2009 |
| Name Jim Stasz Joe Hanfman John Hubbell Edward Boyd Ron Gutberlet Dave Powell Mike Burchett | 3 3 2 2 2 1 1 | Fotal 2738 3225 2452 2323 2150 1799 | | Name Jim Stasz Jim Stasz Ron Gutberlet Joe Hanfman Dave Perry Jim Green Hans Holbrook | Total 4086 3738 3408 3360 3322 3306 3244 | Achieved 2002 2012 2011 2011 2001 2011 2005 | AII-UI | Name Jim Green Jim Green John Hubbell John Hubbell Kevin Graff Jim Green Joe Hanfman | Total 2964 2913 2892 2877 2853 2806 2801 | 2009 2009 2007 2007 2010 2009 2005 |
| Name Jim Stasz Joe Hanfman John Hubbell Edward Boyd Ron Gutberlet Dave Powell Mike Burchett Rob Ostrowski | 3 3 2 2 2 1 1 1 | Total 2738 2452 2323 2150 1799 1775 | | Name Jim Stasz Jim Stasz Ron Gutberlet Joe Hanfman Dave Perry Jim Green Hans Holbrook Bill Hubick | Total 4086 3738 3408 3360 3322 3306 3244 3233 | Achieved 2002 2012 2011 2011 2001 2011 2005 2008 | | Name Jim Green Jim Green John Hubbell John Hubbell Kevin Graff Jim Green Joe Hanfman Bill Hubick | Total 2964 2913 2892 2877 2853 2806 2801 2770 | 2009 2009 2007 2007 2010 2009 2005 2005 |
| Name Jim Stasz Joe Hanfman John Hubbell Edward Boyd Ron Gutberlet Dave Powell Mike Burchett Rob Ostrowski Betsy Bangert | 3 3 2 2 2 1 1 1 1 | Fotal 2738 2225 2452 2323 2150 1799 1775 1759 1689 | | Name Jim Stasz Jim Stasz Ron Gutberlet Joe Hanfman Dave Perry Jim Green Hans Holbrook Bill Hubick Joe Hanfman | Total 4086 3738 3408 3360 3322 3306 3244 3233 3225 | Achieved 2002 2012 2011 2011 2001 2011 2005 2008 2012 | All-Cil | Name Jim Green Jim Green John Hubbell John Hubbell Kevin Graff Jim Green Joe Hanfman Bill Hubick Jim Stasz | Total 2964 2913 2892 2877 2853 2806 2801 2770 2759 | 2009 2009 2007 2007 2010 2009 2005 2005 2008 |
| Name Jim Stasz Joe Hanfman John Hubbell Edward Boyd Ron Gutberlet Dave Powell Mike Burchett Rob Ostrowski Betsy Bangert Russ Ruffing | 3 3 2 2 2 1 1 1 1 | Total 2738 2452 2323 2150 1799 1775 1759 1689 | | Name Jim Stasz Jim Stasz Ron Gutberlet Joe Hanfman Dave Perry Jim Green Hans Holbrook Bill Hubick Joe Hanfman Bill Hubick | Total 4086 3738 3408 3360 3322 3306 3244 3233 3225 3200 | Achieved 2002 2012 2011 2011 2001 2011 2005 2008 2012 2010 | All-Cil | Name Jim Green Jim Green John Hubbell John Hubbell Kevin Graff Jim Green Joe Hanfman Bill Hubick Jim Stasz Stan Arnold | Total 2964 2913 2892 2877 2853 2806 2801 2770 2759 2746 | 2009 2009 2007 2007 2010 2009 2005 2005 2008 2010 |
| Name Jim Stasz Joe Hanfman John Hubbell Edward Boyd Ron Gutberlet Dave Powell Mike Burchett Rob Ostrowski Betsy Bangert Russ Ruffing Tim Carney | 3 3 2 2 2 1 1 1 1 1 1 | Total 2738 2452 2323 2150 1799 1775 1759 1689 1592 | | Name Jim Stasz Jim Stasz Ron Gutberlet Joe Hanfman Dave Perry Jim Green Hans Holbrook Bill Hubick Joe Hanfman Bill Hubick | Total 4086 3738 3408 3360 3322 3306 3244 3233 3225 3200 3193 | Achieved 2002 2012 2011 2011 2001 2011 2005 2008 2012 2010 2009 | | Name Jim Green Jim Green John Hubbell John Hubbell Kevin Graff Jim Green Joe Hanfman Bill Hubick Jim Stasz Stan Arnold Ron Gutberlet | Total 2964 2913 2892 2877 2853 2806 2801 2770 2759 2746 2741 | 2009 2009 2007 2007 2010 2009 2005 2005 2008 2010 2009 |
| Name Jim Stasz Joe Hanfman John Hubbell Edward Boyd Ron Gutberlet Dave Powell Mike Burchett Rob Ostrowski Betsy Bangert Russ Ruffing Tim Carney Mike Ostrowski | 3 3 2 2 2 1 1 1 1 1 1 | Fotal 2738 2225 2452 2323 2150 1799 1775 1759 1689 1592 1502 | | Name Jim Stasz Jim Stasz Ron Gutberlet Joe Hanfman Dave Perry Jim Green Hans Holbrook Bill Hubick Joe Hanfman Bill Hubick Stan Arnold | Total 4086 3738 3408 3360 3322 3306 3244 3233 3225 3200 3193 3185 | Achieved 2002 2012 2011 2011 2001 2005 2008 2012 2010 2009 2005 | All-Cil | Name Jim Green Jim Green John Hubbell John Hubbell Kevin Graff Jim Green Joe Hanfman Bill Hubick Jim Stasz Stan Arnold Ron Gutberlet Jim Stasz | Total 2964 2913 2892 2877 2853 2806 2801 2770 2759 2746 2741 2727 | 2009 2009 2007 2007 2010 2009 2005 2005 2008 2010 2009 2007 |
| Name Jim Stasz Joe Hanfman John Hubbell Edward Boyd Ron Gutberlet Dave Powell Mike Burchett Rob Ostrowski Betsy Bangert Russ Ruffing Tim Carney Mike Ostrowski | 3 3 2 2 2 1 1 1 1 1 1 | Total 2738 2225 2452 2323 2150 2775 2759 2689 2592 2491 2089 | | Name Jim Stasz Jim Stasz Ron Gutberlet Joe Hanfman Dave Perry Jim Green Hans Holbrook Bill Hubick Joe Hanfman Bill Hubick Stan Arnold Rob Ostrowski | Total 4086 3738 3408 3360 3322 3306 3244 3233 3225 3200 3193 3185 3173 | Achieved 2002 2012 2011 2011 2001 2011 2005 2008 2012 2010 2009 2005 2010 | | Name Jim Green Jim Green John Hubbell John Hubbell Kevin Graff Jim Green Joe Hanfman Bill Hubick Jim Stasz Stan Arnold Ron Gutberlet Jim Stasz Jim Stasz | Total 2964 2913 2892 2877 2853 2806 2801 2770 2759 2746 2741 2727 2717 | 2009 2009 2007 2007 2010 2009 2005 2008 2010 2009 2007 2011 |
| Name Jim Stasz Joe Hanfman John Hubbell Edward Boyd Ron Gutberlet Dave Powell Mike Burchett Rob Ostrowski Betsy Bangert Russ Ruffing Tim Carney Mike Ostrowski Dan Haas Keith Eric Costley | 3 3 2 2 2 1 1 1 1 1 1 | Total 2738 2225 2452 2323 2150 1799 1775 1759 1689 1592 1502 1491 1089 831 | | Name Jim Stasz Jim Stasz Ron Gutberlet Joe Hanfman Dave Perry Jim Green Hans Holbrook Bill Hubick Joe Hanfman Bill Hubick Stan Arnold Rob Ostrowski Jim Stasz | Total 4086 3738 3408 3360 3322 3306 3244 3233 3225 3200 3193 3185 3173 3159 | Achieved 2002 2012 2011 2011 2001 2011 2005 2008 2012 2010 2009 2005 2010 2011 | | Name Jim Green Jim Green John Hubbell John Hubbell Kevin Graff Jim Green Joe Hanfman Bill Hubick Jim Stasz Stan Arnold Ron Gutberlet Jim Stasz Jim Stasz John Hubbell | Total 2964 2913 2892 2877 2853 2806 2801 2770 2759 2746 2741 2727 2702 | 2009 2009 2007 2007 2010 2009 2005 2005 2008 2010 2009 2007 2011 2011 |
| Name Jim Stasz Joe Hanfman John Hubbell Edward Boyd Ron Gutberlet Dave Powell Mike Burchett Rob Ostrowski Betsy Bangert Russ Ruffing Tim Carney Mike Ostrowski Dan Haas Keith Eric Costley Derek Hudgins | 3 3 2 2 2 1 1 1 1 1 1 | Fotal 2738 2225 2452 2323 2150 1799 1775 1759 1689 1592 1491 1089 831 | | Name Jim Stasz Jim Stasz Ron Gutberlet Joe Hanfman Dave Perry Jim Green Hans Holbrook Bill Hubick Joe Hanfman Bill Hubick Stan Arnold Rob Ostrowski Jim Stasz Ron Gutberlet | Total 4086 3738 3408 3360 3322 3306 3244 3233 3225 3200 3193 3185 3173 3159 3147 | Achieved 2002 2012 2011 2011 2001 2011 2005 2008 2012 2010 2009 2005 2010 2011 2009 | | Name Jim Green Jim Green John Hubbell John Hubbell Kevin Graff Jim Green Joe Hanfman Bill Hubick Jim Stasz Stan Arnold Ron Gutberlet Jim Stasz Jim Stasz John Hubbell Jeff Culler | Total 2964 2913 2892 2877 2853 2806 2801 2770 2759 2746 2741 2727 2717 2702 2686 | 2009 2009 2007 2007 2010 2009 2005 2005 2008 2010 2009 2007 2011 2011 2008 |
| Name Jim Stasz Joe Hanfman John Hubbell Edward Boyd Ron Gutberlet Dave Powell Mike Burchett Rob Ostrowski Betsy Bangert Russ Ruffing Tim Carney Mike Ostrowski Dan Haas Keith Eric Costley Derek Hudgins David Kidwell | 3 2 2 2 1 1 1 1 1 1 | Total 2738 2225 2452 2323 2150 1799 1775 1759 1689 1592 1491 1089 831 815 765 | | Name Jim Stasz Jim Stasz Ron Gutberlet Joe Hanfman Dave Perry Jim Green Hans Holbrook Bill Hubick Joe Hanfman Bill Hubick Stan Arnold Rob Ostrowski Jim Stasz Ron Gutberlet | Total 4086 3738 3408 3360 3322 3306 3244 3233 3225 3200 3193 3185 3173 3159 3147 3126 | Achieved 2002 2012 2011 2011 2001 2011 2005 2008 2012 2010 2009 2005 2010 2011 2009 2011 | | Name Jim Green Jim Green John Hubbell John Hubbell Kevin Graff Jim Green Joe Hanfman Bill Hubick Jim Stasz Stan Arnold Ron Gutberlet Jim Stasz Jim Stasz John Hubbell Jeff Culler John Hubbell | Total 2964 2913 2892 2877 2853 2806 2801 2770 2759 2746 2741 2727 2717 2702 2686 2662 | 2009 2009 2007 2007 2010 2009 2005 2008 2010 2009 2007 2011 2011 2008 2010 |
| Name Jim Stasz Joe Hanfman John Hubbell Edward Boyd Ron Gutberlet Dave Powell Mike Burchett Rob Ostrowski Betsy Bangert Russ Ruffing Tim Carney Mike Ostrowski Dan Haas Keith Eric Costley Derek Hudgins David Kidwell Derek Richardson | 3 3 2 2 2 3 1 1 1 1 1 | Fotal 2738 2225 2452 2323 2150 1799 1775 1759 1689 1592 1491 1089 831 815 765 314 | | Name Jim Stasz Jim Stasz Ron Gutberlet Joe Hanfman Dave Perry Jim Green Hans Holbrook Bill Hubick Joe Hanfman Bill Hubick Stan Arnold Rob Ostrowski Jim Stasz Ron Gutberlet Rob Ostrowski | Total 4086 3738 3408 3360 3322 3306 3244 3233 3225 3200 3193 3185 3173 3159 3147 3126 3126 | Achieved 2002 2012 2011 2011 2001 2011 2005 2008 2012 2010 2009 2005 2010 2011 2009 2011 2009 | | Name Jim Green Jim Green John Hubbell John Hubbell Kevin Graff Jim Green Joe Hanfman Bill Hubick Jim Stasz Stan Arnold Ron Gutberlet Jim Stasz Jim Stasz John Hubbell Jeff Culler John Hubbell Jim Brighton | Total 2964 2913 2892 2877 2853 2806 2801 2770 2759 2746 2741 2727 2717 2702 2686 2662 2657 | 2009 2009 2007 2007 2010 2009 2005 2008 2010 2009 2007 2011 2011 2008 2010 2007 |
| Name Jim Stasz Joe Hanfman John Hubbell Edward Boyd Ron Gutberlet Dave Powell Mike Burchett Rob Ostrowski Betsy Bangert Russ Ruffing Tim Carney Mike Ostrowski Dan Haas Keith Eric Costley Derek Hudgins David Kidwell Derek Richardson Frank Fogarty | 3 3 2 2 2 3 1 1 1 1 1 | Fotal 2738 2225 2452 2323 2150 1799 1775 1759 1689 1592 1491 1089 831 815 765 314 277 | | Name Jim Stasz Jim Stasz Ron Gutberlet Joe Hanfman Dave Perry Jim Green Hans Holbrook Bill Hubick Joe Hanfman Bill Hubick Stan Arnold Rob Ostrowski Jim Stasz Ron Gutberlet Rob Ostrowski Jim Brighton Mike Ostrowski | Total 4086 3738 3408 3360 3322 3306 3244 3233 3225 3200 3193 3185 3173 3159 3147 3126 3126 3109 | Achieved 2002 2012 2011 2011 2001 2005 2008 2012 2010 2009 2005 2010 2011 2009 2011 2005 2011 | | Name Jim Green Jim Green John Hubbell John Hubbell Kevin Graff Jim Green Joe Hanfman Bill Hubick Jim Stasz Stan Arnold Ron Gutberlet Jim Stasz Jim Stasz John Hubbell Jeff Culler John Hubbell Jim Brighton Dave Powell | Total 2964 2913 2892 2877 2853 2806 2801 2770 2759 2746 2741 2727 2717 2702 2686 2662 2657 2655 | 2009 2009 2007 2007 2010 2009 2005 2008 2010 2009 2007 2011 2011 2008 2010 2007 2007 |
| Name Jim Stasz Joe Hanfman John Hubbell Edward Boyd Ron Gutberlet Dave Powell Mike Burchett Rob Ostrowski Betsy Bangert Russ Ruffing Tim Carney Mike Ostrowski Dan Haas Keith Eric Costley Derek Hudgins David Kidwell Derek Richardson Frank Fogarty | 3 3 2 2 2 3 1 1 1 1 1 | Fotal 2738 2225 2452 2323 2150 1799 1775 1759 1689 1592 1491 1089 831 815 765 314 277 | | Name Jim Stasz Jim Stasz Ron Gutberlet Joe Hanfman Dave Perry Jim Green Hans Holbrook Bill Hubick Joe Hanfman Bill Hubick Stan Arnold Rob Ostrowski Jim Stasz Ron Gutberlet Rob Ostrowski Jim Brighton Mike Ostrowski | Total 4086 3738 3408 3360 3322 3306 3244 3233 3225 3200 3193 3185 3173 3159 3147 3126 3126 3109 3099 | Achieved 2002 2012 2011 2011 2001 2001 2008 2012 2010 2009 2005 2010 2011 2009 2011 2009 2011 2009 | | Name Jim Green Jim Green John Hubbell John Hubbell Kevin Graff Jim Green Joe Hanfman Bill Hubick Jim Stasz Stan Arnold Ron Gutberlet Jim Stasz Jim Stasz John Hubbell Jeff Culler John Hubbell Jim Brighton Dave Powell Kevin Graff | Total 2964 2913 2892 2877 2853 2806 2801 2770 2759 2746 2741 2727 2717 2702 2686 2662 2657 2655 | 2009 2009 2007 2007 2010 2009 2005 2008 2010 2009 2007 2011 2011 2008 2010 2007 2008 2010 |
| Name Jim Stasz Joe Hanfman John Hubbell Edward Boyd Ron Gutberlet Dave Powell Mike Burchett Rob Ostrowski Betsy Bangert Russ Ruffing Tim Carney Mike Ostrowski Dan Haas Keith Eric Costley Derek Hudgins David Kidwell Derek Richardson Frank Fogarty | 3 3 2 2 2 3 1 1 1 1 1 | Fotal 2738 2225 2452 2323 2150 1799 1775 1759 1689 1592 1491 1089 831 815 765 314 277 | | Name Jim Stasz Jim Stasz Ron Gutberlet Joe Hanfman Dave Perry Jim Green Hans Holbrook Bill Hubick Joe Hanfman Bill Hubick Stan Arnold Rob Ostrowski Jim Stasz Ron Gutberlet Rob Ostrowski Jim Brighton Mike Ostrowski Stan Arnold Bill Hubick | Total 4086 3738 3408 3360 3322 3306 3244 3233 3225 3200 3193 3185 3173 3159 3147 3126 3109 3099 3095 | Achieved 2002 2012 2011 2011 2001 2011 2005 2008 2012 2010 2009 2005 2010 2011 2009 2011 2009 2011 2009 2011 | | Name Jim Green Jim Green John Hubbell John Hubbell Kevin Graff Jim Green Joe Hanfman Bill Hubick Jim Stasz Stan Arnold Ron Gutberlet Jim Stasz Jim Stasz John Hubbell Jeff Culler John Hubbell Jim Brighton Dave Powell Kevin Graff John Hubbell | Total 2964 2913 2892 2877 2853 2806 2801 2770 2759 2746 2741 2702 2686 2662 2657 2655 2621 2616 | 2009 2009 2007 2007 2010 2009 2005 2008 2010 2009 2007 2011 2011 2008 2010 2007 2008 2010 2007 |
| Name Jim Stasz Joe Hanfman John Hubbell Edward Boyd Ron Gutberlet Dave Powell Mike Burchett Rob Ostrowski Betsy Bangert Russ Ruffing Tim Carney Mike Ostrowski Dan Haas Keith Eric Costley Derek Hudgins David Kidwell Derek Richardson Frank Fogarty | 3 3 2 2 2 3 1 1 1 1 1 | Fotal 2738 2225 2452 2323 2150 1799 1775 1759 1689 1592 1491 1089 831 815 765 314 277 | | Name Jim Stasz Jim Stasz Ron Gutberlet Joe Hanfman Dave Perry Jim Green Hans Holbrook Bill Hubick Joe Hanfman Bill Hubick Stan Arnold Rob Ostrowski Jim Stasz Ron Gutberlet Rob Ostrowski Jim Brighton Mike Ostrowski Stan Arnold Bill Hubick | Total 4086 3738 3408 3360 3322 3306 3244 3233 3225 3200 3193 3185 3173 3159 3147 3126 3109 3099 3095 3049 | Achieved 2002 2012 2011 2011 2001 2005 2008 2012 2010 2009 2005 2010 2011 2009 2011 2009 2011 2009 2011 2009 2011 | | Name Jim Green Jim Green John Hubbell John Hubbell Kevin Graff Jim Green Joe Hanfman Bill Hubick Jim Stasz Stan Arnold Ron Gutberlet Jim Stasz Jim Stasz John Hubbell Jeff Culler John Hubbell Jim Brighton Dave Powell Kevin Graff John Hubbell Jim Green | Total 2964 2913 2892 2877 2853 2806 2801 2770 2759 2746 2741 2727 2717 2702 2686 2662 2657 2655 2616 2616 | 2009 2009 2007 2007 2010 2009 2005 2008 2010 2009 2007 2011 2011 2011 2008 2010 2007 2008 2010 2007 2008 |

| Minimum County Life List (lowest of a birder's 23 individual county life lists) | | | | | | | | | | | | |
|---|---------|-----------------|---------|-----------------|---------|--|--|--|--|--|--|--|
| Name | Minimum | Name | Minimum | Name | Minimum | | | | | | | |
| Jim Stasz | 245 | Kathy Calvert | 148 | Chuck Stirrat | 94 | | | | | | | |
| John Hubbell | 209 | John Dennehy | 148 | Fran Saunders | 87 | | | | | | | |
| Bob Ringler | 205 | Dave Perry | 147 | Norm Saunders | 87 | | | | | | | |
| Bill Hubick | 201 | Helen Patton | 147 | Lou Nielsen | 75 | | | | | | | |
| Jim Green | 193 | Mike Ostrowski | 142 | Dan Haas | 72 | | | | | | | |
| Dave Powell | 190 | Marion Mudd | 136 | Michael Bowen | 65 | | | | | | | |
| Marshall J. Iliff | 190 | Rod Burley | 126 | Rob Hilton | 59 | | | | | | | |
| Matt Hafner | 189 | Marcia Balestri | 123 | Ross Geredien | 43 | | | | | | | |
| Edward Boyd | 177 | J.B Churchill | 120 | Mike Burchett | 41 | | | | | | | |
| Jim Brighton | 165 | Fred Fallon | 117 | Russ Ruffing | 34 | | | | | | | |
| Elaine Hendricks | 164 | George Jett | 116 | Betsy Bangert | 33 | | | | | | | |
| Harvey Mudd | 160 | Joel Martin | 115 | Kurt R. Schwarz | 29 | | | | | | | |
| Joe Hanfman | 156 | Jim Moore | 108 | Jared Satchell | 25 | | | | | | | |
| Ron Gutberlet | 155 | Phil Davis | 108 | Dan Small | 23 | | | | | | | |
| Rob Ostrowski | 150 | Leslie Starr | 107 | Steve Collins | 12 | | | | | | | |

| Minimum County Year List (lowest of a birder's 23 individual county year lists) - all from 20 | | | | | | | | | | |
|---|---------|---------------|---------|--------------|---------|--|--|--|--|--|
| Name | Minimum | Name | Minimum | Name | Minimum | | | | | |
| Jim Green | 88 | John Hubbell | 46 | Leslie Starr | 6 | | | | | |
| Jim Stasz | 87 | Ron Gutberlet | 29 | | | | | | | |
| Joe Hanfman | 83 | Edward Boyd | 19 | | | | | | | |

Garrett & Allegany Counties

The number of species reported to eBird totaled 224 for Garrett County and 218 for Allegany County. It is not known if any individual or group keeps a formal accounting of annual species in either county.

2012 started out slow in Western MD with few significant sightings in January through May with the exception of a *Northern Shrike* at Finzel Swamp (J.B. Churchill Jan 6th) found originally by Mike Ostrowski on Christmas Eve 2011. The shrike was seen again on Feb 7th (Joe Hanfman) and last reported by Russ Ruffing on Feb 17th. A later Northern Shrike was at Russell Road and a *Rough-legged Hawk* was at Lower New Germany Road on Feb. 26th (Jim Stasz). A *Surf Scoter* was seen at Rocky Gap State Park on April 21st by Jim Moore and Peter Kaestner. A *Brewster's Warbler* (Golden-winged X Blue-winged hybrid) was photographed by Mark Johnson at Old Legislative Road on June 3rd and another was found by Jim Moore at the east end of Russell Road on July 1st. A *Blue Grosbeak* at Russell Road was seen by many observers; the first report to eBird was by Leslie Star on June 13, and it was last reported on August 4th by Frode Jacobson.



White Ibis – Mexico Farms J.B. Churchill

Arguably the best "living" find from 2012 was the *White Ibis* located by Mary Huebner at Mexico Farms along the C&O Canal on August 5th and last seen on August 18th (MO). Mikey Lutmerding found a *Baird's Sandpiper* at the Youghiougheny Reservoir on September 1st. J.B. Churchill reported a post-Hurricane Sandy *Black Scoter* and a *Canvasback* at Little Meadows Lake on October 29th. Rivaling the living White Ibis was a dead *Cave Swallow* found on November 3rd by Roy Boyle outside of his residence in Westernport, MD. Mikey Lutmerding found a *White-winged Scoter* at Piney Reservoir on Nov. 4th.

On November 11th, Rob Hilton pointed out that Redpolls were just north of us in Pennsylvania but alas none were reported until after 2012 had ended. Other finches that did show up included *Evening Grosbeaks* (3 at J.B. Churchill's house on November 4th, and 1 again on November 10th; 1 at New Germany State Park Nov. 18th (J.B. Churchill); 2 at the Cumberland Narrows Nov. 11th (Laura Hahn) and 6 on Nov. 8th (Tim Anderson). Jim Green and Kathy Calvert also had 8 at Town Hill on Nov. 7th. *White-winged Crossbills* were at Rocky Gap State Park with 5 seen on Nov. 25th (Ron Gutberlet & John Hubbell), 5 on Nov. 27 (J.B. Churchill), and 4 on Nov. 28 (Joe Hanfman, Allen Lewis, and Jeff Culler). Ron and John also had a *Snow Bunting* and a late *Northern Parula* there the same day. There were 7 *White-winged Crossbills* at Town Hill on Nov. 6th (Bob Ringler) and 10 there on Nov. 15th (Jim Stasz). There was also one at New Germany State Park on Nov. 17th (Jared Fisher) and Nov. 18th (J.B. Churchill), 10 at Deep Creek Lake on Nov. 4th (Jo and Mikey Lutmerding) and on the Oakland Count Dec. 15th at Gladestown Park (7 individuals) and the Oakland Golf Course (1 individual; both sightings by Jo and Mikey Lutmerding). Mary Huebner also had 10 *White-winged Crossbills* at her home in Cumberland on December 9th. One *Red Crossbill* was reported on Nov. 26th at Rocky Gap State Park by Matt Hafner.

In Garrett County, Mikey Lutmerding (251) maintains a comfortable five-bird lead in the Life List category, and judging by the looks of it, it may be a very long time before anyone challenges his all-time high Year List of 229 which he achieved in 2007! Nobody else has come close; in fact, no other birder has ever topped 200 for Garrett in any year.

In Allegany County, Jim Paulus (273) still stands atop the Life List category; even though his total is now 12 years old, it is still 12 higher than any other birder's. Mikey Lutmerding also holds the all-time high Year List (213 in 2007) for Allegany County; there are six others that have also achieved 200+ in one year, although none have done so in the last five years.

There are no Big Days in the database for either county.

| Garrett County Life Lists (287 Max) | | | | | | | | | | | | |
|-------------------------------------|-------|---------|------------------|-------|---------|------------------|-------|---------|--|--|--|--|
| Name | Total | Updated | Name | Total | Updated | Name | Total | Updated | | | | |
| Mikey Lutmerding | 251 | 2012 | Mike Ostrowski | 184 | 2012 | Dave Harvey | 165 | 2007 | | | | |
| Jim Stasz | 246 | 2012 | David Walbeck | 183 | 2002 | Fred Fallon | 161 | 2012 | | | | |
| J.B. Churchill | 245 | 2011 | Joe Hanfman | 181 | 2012 | Dotty Mumford | 161 | 2006 | | | | |
| Jim Brighton | 232 | 2012 | Ray Kiddy | 181 | 2008 | Harvey Mudd | 160 | 2011 | | | | |
| John Hubbell | 228 | 2012 | Edward Boyd | 179 | 2012 | Mary Ann Todd | 160 | 2011 | | | | |
| Hans Holbrook | 226 | 2009 | Michael O'Brien | 179 | 1999 | John Dennehy | 157 | 2012 | | | | |
| Marshall J. Iliff | 224 | 2011 | Kathy Calvert | 175 | 2012 | Marcia Balestri | 152 | 2012 | | | | |
| Bill Hubick | 221 | 2012 | George Jett | 175 | 2012 | John Gregoire | 152 | 2005 | | | | |
| Matt Hafner | 220 | 2012 | Helen Patton | 174 | 2012 | Kevin Graff | 151 | 2010 | | | | |
| Bob Ringler | 213 | 2012 | Rick Blom | 174 | 1999 | Rod Burley | 149 | 2012 | | | | |
| Mike Burchett | 211 | 2012 | Gwen Brewer | 171 | 2012 | Dave Perry | 147 | 2012 | | | | |
| David Yeany | 205 | 2009 | Paul O'Brien | 170 | 2012 | Mark Hoffman | 145 | 2010 | | | | |
| Jim Green | 199 | 2012 | Elaine Hendricks | 168 | 2012 | Leslie Starr | 144 | 2012 | | | | |
| Dave Powell | 199 | 2012 | Steve Sanford | 168 | 2007 | David Holmes | 143 | 1994 | | | | |
| Ron Gutberlet | 196 | 2012 | Rob Ostrowski | 167 | 2012 | Ottavio Janni | 142 | 2001 | | | | |
| Stan Arnold | 194 | 2011 | Teresa Simons | 166 | 1994 | George Armistead | 140 | 2003 | | | | |

| Garrett County All-time High Year Lists | | | | | | | | | | | | |
|---|-------|----------|----------------|-------|----------|------------------|-------|----------|--|--|--|--|
| Name | Total | Achieved | Name | Total | Achieved | Name | Total | Achieved | | | | |
| Mikey Lutmerding | 229 | 2007 | Bill Hubick | 149 | 2006 | Jim Stasz | 129 | 1998 | | | | |
| Mikey Lutmerding | 216 | 2008 | Jim Stasz | 148 | 2004 | John Hubbell | 125 | 2007 | | | | |
| Jim Stasz | 198 | 2002 | J.B. Churchill | 147 | 2006 | Rob Ostrowski | 124 | 2012 | | | | |
| Jim Stasz | 191 | 2012 | J.B. Churchill | 147 | 2005 | Jim Green | 121 | 2012 | | | | |
| Jim Stasz | 184 | 1999 | Bill Hubick | 146 | 2011 | Jim Green | 121 | 2010 | | | | |
| J.B. Churchill | 178 | 2009 | Jim Stasz | 145 | 2009 | Dave Powell | 120 | 2008 | | | | |
| Jim Stasz | 176 | 2003 | Hans Holbrook | 144 | 2005 | Dave Powell | 117 | 2007 | | | | |
| Jim Stasz | 176 | 2006 | Ron Gutberlet | 144 | 2011 | Joe Hanfman | 116 | 2010 | | | | |
| J.B. Churchill | 176 | 2008 | John Hubbell | 144 | 2005 | Michael Bowen | 116 | 2011 | | | | |
| J.B. Churchill | 176 | 2007 | Marshall Iliff | 144 | 1999 | Joe Hanfman | 114 | 2012 | | | | |
| Jim Stasz | 172 | 2000 | John Hubbell | 142 | 2008 | Stan Arnold | 113 | 2008 | | | | |
| Bill Hubick | 171 | 2005 | John Hubbell | 139 | 2006 | Ray Kiddy | 112 | 2008 | | | | |
| Ron Gutberlet | 170 | 2009 | Jim Green | 139 | 2009 | Leslie Starr | 111 | 2011 | | | | |
| J.B. Churchill | 168 | 2000 | Edward Boyd | 138 | 2012 | Ron Gutberlet | 110 | 2010 | | | | |
| J.B. Churchill | 166 | 2003 | Bill Hubick | 138 | 2008 | George Jett | 109 | 1998 | | | | |
| J.B. Churchill | 161 | 1999 | Jim Green | 138 | 2008 | John Hubbell | 108 | 2011 | | | | |
| Jim Stasz | 159 | 2007 | Bill Hubick | 137 | 2009 | Hans Holbrook | 106 | 2004 | | | | |
| J.B. Churchill | 157 | 2004 | Dave Powell | 137 | 2006 | Bill Hubick | 105 | 2010 | | | | |
| Jim Stasz | 155 | 2005 | Jim Green | 136 | 2011 | John Hubbell | 105 | 2009 | | | | |
| J.B. Churchill | 154 | 2001 | Stan Arnold | 136 | 2005 | Elaine Hendricks | 104 | 2012 | | | | |
| Mike Ostrowski | 153 | 2011 | Marshall Iliff | 136 | 1992 | Jim Stasz | 103 | 2011 | | | | |
| Jim Stasz | 153 | 1992 | Jim Stasz | 132 | 2008 | Jim Green | 103 | 2007 | | | | |
| Bill Hubick | 153 | 2007 | Mike Ostrowski | 131 | 2010 | Kevin Graff | 101 | 2009 | | | | |
| Joe Hanfman | 149 | 2011 | Dave Powell | 129 | 2004 | George Jett | 100 | 2008 | | | | |
| Hans Holbrook | 149 | 2007 | Dave Perry | 129 | 2001 | George Jett | 99 | 2003 | | | | |

| | Allegany County Life Lists (301 Max) | | | | | | | | | | | | |
|------------------|--------------------------------------|---------|-------------------|-------|---------|------------------|-------|---------|--|--|--|--|--|
| Name | Total | Updated | Name | Total | Updated | Name | Total | Updated | | | | | |
| Jim Paulus | 273 | 2000 | Marshall J. Iliff | 202 | 2011 | Elaine Hendricks | 164 | 2012 | | | | | |
| Ray Kiddy | 261 | 2008 | Hans Holbrook | 202 | 2009 | Michael O'Brien | 164 | 1999 | | | | | |
| Teresa Simons | 260 | 1994 | Matt Hafner | 198 | 2012 | Mike Ostrowski | 161 | 2012 | | | | | |
| J.B Churchill | 257 | 2012 | Dave Powell | 197 | 2012 | Kathy Calvert | 160 | 2012 | | | | | |
| Mikey Lutmerding | 245 | 2012 | John Gregoire | 190 | 2005 | Rod Burley | 159 | 2012 | | | | | |
| Jim Stasz | 245 | 2012 | Stan Arnold | 184 | 2011 | Marion Mudd | 159 | 2011 | | | | | |
| Bob Ringler | 225 | 2012 | Edward Boyd | 180 | 2012 | David Walbeck | 158 | 2002 | | | | | |
| Phil Davis | 224 | 2012 | James Wilkinson | 179 | 1990 | Joe Hanfman | 156 | 2012 | | | | | |
| David Yeany | 217 | 2009 | Ron Gutberlet | 173 | 2012 | Rob Ostrowski | 155 | 2012 | | | | | |
| John Hubbell | 213 | 2012 | Rick Blom | 171 | 1999 | Dave Perry | 152 | 2012 | | | | | |
| Bill Hubick | 207 | 2012 | Harvey Mudd | 170 | 2011 | George Jett | 151 | 2012 | | | | | |
| Gwen Brewer | 205 | 2012 | Helen Patton | 166 | 2012 | David Holmes | 151 | 1994 | | | | | |
| Jim Brighton | 204 | 2012 | Steve Sanford | 166 | 2007 | Mark Hoffman | 149 | 2010 | | | | | |
| Jim Green | 202 | 2012 | Dave Harvey | 165 | 2007 | Mike Burchett | 143 | 2011 | | | | | |

| Allegany County All-time High Year Lists | | | | | | | | | |
|--|-------|----------|----------------|-------|----------|------------------|-------|----------|--|
| Name | Total | Achieved | Name | Total | Achieved | Name | Total | Achieved | |
| Mikey Lutmerding | 213 | 2007 | Ray Kiddy | 173 | 2008 | Bill Hubick | 123 | 2009 | |
| Teresa Simons | 212 | 1994 | Ray Kiddy | 171 | 2006 | Stan Arnold | 123 | 2005 | |
| J.B. Churchill | 211 | 2004 | Jim Stasz | 171 | 1992 | Ron Gutberlet | 121 | 2011 | |
| Teresa Simons | 211 | 1993 | Jim Stasz | 167 | 2002 | John Hubbell | 121 | 2008 | |
| J.B. Churchill | 202 | 2007 | Jim Stasz | 167 | 1999 | Jim Stasz | 120 | 2004 | |
| J.B. Churchill | 200 | 2002 | J.B. Churchill | 162 | 1999 | Dave Powell | 119 | 2004 | |
| J.B. Churchill | 200 | 2000 | Jim Stasz | 148 | 2007 | Jim Stasz | 115 | 2009 | |
| J.B. Churchill | 197 | 2008 | Jim Brighton | 148 | 2005 | Jim Stasz | 113 | 1998 | |
| Ray Kiddy | 194 | 2003 | Jim Stasz | 144 | 2012 | Joe Hanfman | 111 | 2012 | |
| Ray Kiddy | 194 | 2002 | Jim Stasz | 143 | 2008 | Stan Arnold | 111 | 2009 | |
| Ray Kiddy | 190 | 2007 | Jim Stasz | 142 | 2005 | Joe Hanfman | 110 | 2011 | |
| J.B. Churchill | 189 | 2005 | Jim Green | 141 | 2011 | Jim Brighton | 110 | 2010 | |
| Ray Kiddy | 189 | 2004 | Jim Stasz | 139 | 2000 | Dave Powell | 110 | 2006 | |
| J.B. Churchill | 186 | 2003 | Bill Hubick | 133 | 2008 | Mike Ostrowski | 109 | 2011 | |
| Mikey Lutmerding | 185 | 2008 | Jim Green | 133 | 2007 | Bill Hubick | 109 | 2011 | |
| Ray Kiddy | 185 | 2005 | Jim Stasz | 130 | 2006 | John Hubbell | 108 | 2011 | |
| Ray Kiddy | 182 | 1999 | John Hubbell | 129 | 2007 | Elaine Hendricks | 106 | 2012 | |
| J.B. Churchill | 181 | 2006 | Dave Perry | 129 | 2001 | John Hubbell | 106 | 2004 | |
| J.B. Churchill | 181 | 2001 | Jim Green | 127 | 2012 | Jim Stasz | 104 | 2011 | |
| Ray Kiddy | 181 | 2000 | Jim Green | 127 | 2008 | Bill Hubick | 101 | 2006 | |
| Ray Kiddy | 180 | 2001 | Hans Holbrook | 126 | 2005 | Ron Gutberlet | 100 | 2012 | |
| J.B. Churchill | 179 | 2009 | Jim Stasz | 126 | 2003 | Rob Ostrowski | 100 | 2011 | |
| | | | Marshall Iliff | 126 | 1992 | | | | |

Washington County

Birding in Washington County has benefited tremendously in the last ten years from an ever increasing number of birders and their diligence in reporting their sightings, and 2012 was no exception. In all, 191 species were reported to eBird for the year, down from the 202 reported in 2011. It is not known if any individual or group keeps a formal accounting of annual species in Washington County.



Eurasian Collared Dove – Hagerstown Jared Fisher

Things got off to a great start in January when Bill Hubick relayed news of a *Loggerhead Shrike* in Hagerstown on January 2. Then on January 4, Michael Burchett saw 2 *Rufous Hummingbirds* and an *Allen's Hummingbird* in Sharpsburg. As we moved into the spring, one of the more uncommon sightings was turned in by Jim Stasz on April 10 - 34 *Bonaparte's Gulls* along the Potomac River near Sandy Hook. The summer found many birders returning to the area after Dave Czaplak reported 2 *Eurasian Collared Doves* on June 15 near Hagerstown. These birds were observed by many others through at least August 11.

One of the more famous birds to make an appearance in the

county in 2012 was a White Form of Great Blue Heron. "Whitey," as many birders referred to him, was found

on June 30 by Mark Johnson and entertained birders for the remainder of the year. Whitey was last reported on December 15 by his finder, Mark Johnson.

As the year wound down there were a number of excellent sightings, including 6 *Black Scoters* found by Fred Shaffer on November 3 at Big Pool, and 5 *White-Winged Crossbills* found at the Reno Monument by Jim Stasz on November 6. The last 2 species for the year were reported on December 30 by Brad Lanning; they were 9 *Lapland Longspurs* and a *Snow Bunting* found in the fields along Chewsville Rd. With a little luck and everyone's continued efforts, perhaps Washington County will be back above 200 species in 2013!



Great "White" Heron – Big Pool J.B. Churchill

In listing, Jim Stasz (246) is a full 19 birds ahead of the next highest Life List, with only six other birders over the 200 species mark. However, it will take some effort for anyone to top Hans Holbrook's all-time high Year List of 205 from 2008; that total still remains the only Year List in excess of 200 ever reported for the county.

There are no Big Days in the database for Washington County.

| | Washington County Life Lists (283 Max) | | | | | | | | | | |
|-------------------|--|---------|------------------|-------|---------|-------------------|-------|---------|--|--|--|
| Name | Total | Updated | Name | Total | Updated | Name | Total | Updated | | | |
| Jim Stasz | 246 | 2012 | Harvey Mudd | 184 | 2011 | Kevin Graff | 161 | 2010 | | | |
| Hans Holbrook | 227 | 2009 | J.B. Churchill | 180 | 2011 | Steve Sanford | 158 | 2007 | | | |
| Bob Ringler | 216 | 2012 | Edward Boyd | 179 | 2012 | Joel Martin | 151 | 2012 | | | |
| Dave Weesner | 215 | 2006 | Kathy Calvert | 178 | 2012 | Rob Ostrowski | 150 | 2012 | | | |
| John Hubbell | 210 | 2012 | Joe Hanfman | 178 | 2012 | John Gregoire | 150 | 2005 | | | |
| Jim Green | 206 | 2012 | Rod Burley | 174 | 2012 | John Dennehy | 149 | 2012 | | | |
| Bill Hubick | 203 | 2012 | Stan Arnold | 174 | 2011 | Lynn Davidson | 148 | 1998 | | | |
| Matt Hafner | 193 | 2012 | Marion Mudd | 173 | 2011 | Michele Morris | 147 | 1992 | | | |
| Jim Brighton | 192 | 2012 | Ron Gutberlet | 170 | 2012 | Herb Morris | 147 | 1992 | | | |
| Dave Perry | 191 | 2012 | Mikey Lutmerding | 166 | 2011 | Elliot Kirschbaum | 147 | 2007 | | | |
| Dave Powell | 190 | 2012 | Mike Ostrowski | 165 | 2012 | Dave Harvey | 145 | 2007 | | | |
| Marshall J. Iliff | 190 | 2011 | Elaine Hendricks | 164 | 2012 | Leslie Starr | 144 | 2012 | | | |
| Rick Blom | 186 | 1999 | Helen Patton | 161 | 2012 | Tom Feild | 142 | 2007 | | | |

| | Washington County All-time High Year Lists | | | | | | | | | | |
|----------------|--|----------|---------------|-------|----------|----------------|-------|----------|--|--|--|
| Name | Total | Achieved | Name | Total | Achieved | Name | Total | Achieved | | | |
| Hans Holbrook | 205 | 2008 | Jim Stasz | 136 | 2006 | Stan Arnold | 111 | 2009 | | | |
| Hans Holbrook | 197 | 2007 | Jim Stasz | 132 | 2012 | Stan Arnold | 111 | 2004 | | | |
| Dave Perry | 176 | 2004 | Jim Brighton | 132 | 2005 | Hans Holbrook | 110 | 2004 | | | |
| Dave Weesner | 170 | 1998 | Jim Green | 132 | 2008 | Mike Ostrowski | 110 | 2011 | | | |
| Jim Green | 162 | 2011 | Ron Gutberlet | 131 | 2011 | Stan Arnold | 109 | 2005 | | | |
| Dave Perry | 157 | 2003 | Jim Stasz | 130 | 2011 | John Hubbell | 107 | 2011 | | | |
| Hans Holbrook | 155 | 2005 | Bill Hubick | 129 | 2010 | Dave Powell | 107 | 2006 | | | |
| Jim Stasz | 153 | 1999 | Bill Hubick | 128 | 2009 | John Hubbell | 107 | 2004 | | | |
| Jim Stasz | 152 | 2008 | Jim Green | 126 | 2012 | Dave Powell | 106 | 2012 | | | |
| Jim Stasz | 151 | 1992 | Dave Perry | 122 | 1999 | Jim Brighton | 105 | 2010 | | | |
| Jim Stasz | 149 | 2002 | Dave Perry | 121 | 2001 | John Hubbell | 105 | 2006 | | | |
| Dave Weesner | 147 | 1993 | Bill Hubick | 121 | 2011 | Edward Boyd | 104 | 2011 | | | |
| Joe Hanfman | 143 | 2009 | John Hubbell | 119 | 2008 | John Hubbell | 103 | 2005 | | | |
| Jim Green | 143 | 2010 | Dave Powell | 116 | 2007 | Jim Stasz | 103 | 2000 | | | |
| Jim Stasz | 143 | 2005 | Jim Green | 114 | 2007 | Jim Stasz | 101 | 2009 | | | |
| Mike Ostrowski | 140 | 2010 | John Hubbell | 114 | 2009 | Dave Powell | 101 | 2008 | | | |
| Bill Hubick | 139 | 2008 | John Hubbell | 114 | 2007 | Kevin Graff | 101 | 2006 | | | |
| Jim Green | 139 | 2009 | Jim Stasz | 113 | 2003 | Joe Hanfman | 95 | 2011 | | | |
| Bill Hubick | 139 | 2007 | Bill Hubick | 112 | 2006 | Ron Gutberlet | 94 | 2010 | | | |

Frederick County

Frederick County birding was fairly unremarkable in 2012 (no Pink-footed Geese or Say's Phoebe!), but a few surprises did pop up throughout the year. In general, there continues to be an increase in Common Ravens and Bald Eagles, and unusually high numbers of Red-tailed Hawks were recorded this year on several county counts. According to eBird statistics, 221 species were recorded in the county for the year. It is not known if any individual or group keeps a formal accounting of annual species in Frederick County.

White geese opened the year with 4 *Ross's Geese* at Kershner's Pond on 1/2/12. Chuck Parker originally found these geese on Dec 27, 2011. Individual *Snow Geese* were observed in various places across the county from January through March. Andy Wilson saw as many as 3 just north of Frederick. David Smith reported on the 18th Frederick County Midwinter Count record totals for several species including Cackling

Goose (8), American Black Duck (211), Hooded Merganser (11), Great Blue Heron (47), Black Vulture (199), Turkey Vulture (587), Bald Eagle (9), Red-shouldered Hawk (50), Eastern Screech-Owl (13), and Swamp Sparrow (33). We also recorded count firsts for *Greater Scaup* and *Virginia Rail*.

Mike Welch found a *Green-winged Teal (Eurasian)* at Lilypons on March 3. It played hide and seek with resident and visiting birders for the next couple of weeks. There were a few unusual species during spring migration. Andy Wilson spotted 2 *Cattle Egrets* at Willow Road Ponds on April 23, and Mike Welch spied a *Summer Tanager* in his yard "for a millisecond" on May 7. On the Frederick County May Count on May 12, Mike Welch turned up an adult *Little Blue Heron*. During the summer, Bob Schaefer shot video of a juvenile *Red-headed Woodpecker* confirming breeding for the first time at Audrey Carroll Audubon Sanctuary. Chuck Parker spotted an adult *Little Blue Heron* (maybe the same one as Mike's?) at Lilypons on July 31. Bill and Sue Wendell spied a *Swallow-tailed Kite* flying overhead while driving on Route 80 near Kemptown on Aug 21. Marcia Balestri discovered a *Connecticut Warbler* on September 27 at Audrey Carroll Audubon Sanctuary.

Like the rest of the state, Frederick County birders witnessed irruptions of *Red-breasted Nuthatches* and *White-winged Crossbills* late in the year. Red-breasted Nuthatches showed up in most parts of the county in higher than normal numbers, and Jim Stasz found White-winged Crossbills at Reno Monument on November 6. Kathy Calvert discovered both *Red Crossbills* and White-winged Crossbills on November 26 at Rest Haven Cemetery. These cooperative White-winged Crossbills remained into December. We closed the year with white geese as well. Joe Hanfman reported a *Ross's Goose* at Kershner's Pond on Dec 21; maybe one of the 4 from January returned to familiar environs?



Red-breasted Nuthatch Jon Corcoran

In listing, Marcia Balestri (272) leads the Life List parade but two other active birders are close behind at 270. In Year Lists, Stauffer Miller's incredible 231 total from 1993 has withstood all challengers for 19 straight years. A year total of 200 has been exceeded in 13 other instances.

There are no Big Days in the database for Frederick County.

| | Frederick County Life Lists (306 Max) | | | | | | | | |
|------------------|---------------------------------------|---------|-------------------|-------|---------|------------------|-------|---------|--|
| Name | Total | Updated | Name | Total | Updated | Name | Total | Updated | |
| Marcia Balestri | 272 | 2012 | Hans Holbrook | 220 | 2009 | Elaine Hendricks | 186 | 2012 | |
| Paul O'Brien | 270 | 2012 | Bill Hubick | 218 | 2012 | Joel Martin | 183 | 2012 | |
| Kathy Calvert | 270 | 2012 | Andrew Wilson | 216 | 2011 | Kevin Graff | 183 | 2010 | |
| Barbara Gearhart | 267 | 2009 | Stan Arnold | 213 | 2011 | Mike Ostrowski | 182 | 2012 | |
| Michael Welch | 260 | 2004 | Rick Blom | 213 | 1999 | Steve Sanford | 182 | 2007 | |
| Jim Stasz | 259 | 2012 | Ottavio Janni | 208 | 2001 | Lola Oberman | 177 | 1999 | |
| Gary Smyle | 254 | 2004 | Marion Mudd | 207 | 2011 | Larry Bonham | 177 | 1995 | |
| Stauffer Miller | 253 | 1995 | Michael Bowen | 206 | 2012 | Kurt R. Schwarz | 174 | 2012 | |
| Bob Ringler | 251 | 2012 | Joe Hanfman | 201 | 2012 | Rob Ostrowski | 172 | 2012 | |
| Frank Schaff | 245 | 2006 | Jim Brighton | 199 | 2012 | Anna Urciolo | 169 | 2012 | |
| Harvey Mudd | 242 | 2011 | John Gregoire | 196 | 2005 | Joy Bowen | 167 | 2010 | |
| David Wallace | 233 | 2001 | Rod Burley | 195 | 2012 | Gary Nelson | 164 | 1993 | |
| Charles Finley | 232 | 2000 | Helen Patton | 193 | 2012 | George Jett | 161 | 2012 | |
| John Hubbell | 231 | 2012 | J.B. Churchill | 193 | 2011 | Dick Homan | 160 | 2004 | |
| Dave Powell | 231 | 2012 | Michele Morris | 193 | 1992 | Lou Nielsen | 159 | 2012 | |
| Jim Green | 230 | 2012 | Edward Boyd | 192 | 2012 | Chuck Stirrat | 158 | 2012 | |
| Gail Mackiernan | 226 | 2012 | Marshall J. Iliff | 191 | 2011 | John Dennehy | 158 | 2012 | |
| Michael O'Brien | 225 | 1999 | Rob Hilton | 189 | 2012 | Fred Fallon | 157 | 2012 | |
| Andy Wilson | 223 | 2012 | Hugh Mahanes | 189 | 2003 | Kye Jenkins | 157 | 2012 | |
| Matt Hafner | 223 | 2012 | Herb Morris | 189 | 1992 | Ron Gutberlet | 157 | 2012 | |
| Dave Harvey | 221 | 2007 | Dave Perry | 188 | 2012 | Joy Peters | 157 | 2009 | |
| Ian Cornelius | 221 | 1996 | Lynn Davidson | 187 | 1998 | | | | |

| Frederick County All-time High Year Lists | | | | | | | | | | |
|---|-------|----------|-----------------|-------|----------|-----------------|-------|----------|--|--|
| Name | Total | Achieved | Name | Total | Achieved | Name | Total | Achieved | | |
| Stauffer Miller | 231 | 1993 | Marcia Balestri | 193 | 2012 | Gary Smyle | 155 | 2001 | | |
| Barbara Gearhart | 230 | 2009 | Marcia Balestri | 190 | 2009 | Jim Stasz | 154 | 1999 | | |
| Barbara Gearhart | 224 | 2007 | Marcia Balestri | 189 | 2003 | Rod Burley | 153 | 2003 | | |
| Barbara Gearhart | 224 | 2005 | Ian Cornelius | 189 | 1996 | Marcia Balestri | 152 | 2001 | | |
| Barbara Gearhart | 223 | 2006 | Michael Welch | 189 | 1995 | Ottavio Janni | 152 | 1993 | | |
| Barbara Gearhart | 222 | 2008 | Marcia Balestri | 185 | 2004 | Bill Hubick | 148 | 2008 | | |
| Barbara Gearhart | 220 | 2004 | Marcia Balestri | 184 | 2010 | Dave Perry | 147 | 1999 | | |
| Barbara Gearhart | 217 | 2003 | Andy Wilson | 182 | 2012 | Dave Powell | 146 | 2003 | | |
| Stauffer Miller | 217 | 1992 | Michael Welch | 182 | 1997 | Michael Welch | 146 | 1990 | | |
| Stauffer Miller | 215 | 1991 | Michael Welch | 181 | 1994 | Paul O'Brien | 146 | 1951 | | |
| Stauffer Miller | 215 | 1990 | Marcia Balestri | 180 | 2006 | John Hubbell | 142 | 2008 | | |
| Gary Smyle | 207 | 2002 | Marcia Balestri | 175 | 2005 | Mike Ostrowski | 141 | 2011 | | |
| Marcia Balestri | 203 | 2011 | Michael Welch | 175 | 2002 | Rod Burley | 140 | 2000 | | |
| Andrew Wilson | 201 | 2011 | Paul O'Brien | 175 | 1953 | Hans Holbrook | 139 | 2005 | | |
| Michael Welch | 199 | 2000 | Ian Cornelius | 174 | 1995 | Dave Powell | 138 | 2004 | | |
| Michael Welch | 198 | 1999 | Michael Welch | 168 | 1992 | Jim Stasz | 136 | 1992 | | |
| Marcia Balestri | 196 | 2007 | Michael Welch | 166 | 1991 | Jim Green | 134 | 2011 | | |
| Michael Welch | 196 | 2004 | Paul O'Brien | 166 | 1952 | Joe Hanfman | 133 | 2009 | | |
| Marcia Balestri | 196 | 2002 | Paul O'Brien | 163 | 1954 | Jim Stasz | 131 | 2012 | | |
| Marcia Balestri | 194 | 2008 | Jim Stasz | 160 | 2002 | Bill Hubick | 130 | 2011 | | |

Carroll County

According to eBird statistics, 196 species were recorded in the county for the year; with the inclusion of two additional species that were not reported to eBird (see below), the total number of species for the year was at least 198. It is not known if any individual or group keeps a formal accounting of annual species in Carroll County.

A highlight for the year in Carroll County was the nesting of **Bald Eagles** at Piney Run Park. A pair raised two young, at least one of which fledged. On January 10, a **Red-throated Loon** was found by Bob Ringler at the same location.

Bullfrog Road continued to be a reliable location for birders to find **Short-eared Owls** during the winter months. Among rarities that appeared in the fall were two **Rufous Hummingbirds**, one an adult male. The first was reported on October 7 by Bob Ringler. One **Lapland Longspur** showed up in a Horned Lark flock along Jasontown Road on November 25 (Bob Ringler), and a **Summer Tanager** was reported at a feeder in late November; the latter was only the third county record. With the irruption of northern finches came small numbers of **Red Crossbills** and **White-winged Crossbills**, and a single **Common Redpoll** appeared at a feeder. Neither the Summer Tanager nor the Common Redpoll was reported to eBird.

On the down side, no Cerulean Warblers were found breeding along the Carroll portion of the Patapsco River where they were once a common breeder.

In listing, nobody is even close to Bob Ringler's Life List of 278; the nearest birder (Ed Boyd) is 26 species behind! Bob also holds the top Year List of 204 from 1995, and has topped 200 four different times. He has also registered 17 of the top 18 Year Lists for the county.

There are no Big Days in the database for Carroll County.

| Carroll County Life Lists (287 Max) | | | | | | | | | | |
|-------------------------------------|-------|---------|--------------------|-------|---------|-------------------|-------|---------|--|--|
| Name | Total | Updated | Name | Total | Updated | Name | Total | Updated | | |
| Bob Ringler | 278 | 2012 | Stan Arnold | 193 | 2011 | Kathy Calvert | 162 | 2012 | | |
| Edward Boyd | 252 | 2012 | Lou Nielsen | 192 | 2012 | John Gregoire | 161 | 2005 | | |
| Dave Harvey | 252 | 2007 | Joel Martin | 185 | 2012 | Rob Ostrowski | 159 | 2012 | | |
| Jim Stasz | 251 | 2012 | Kevin Graff | 185 | 2010 | Helen Patton | 157 | 2012 | | |
| Rick Blom | 250 | 1999 | Rod Burley | 184 | 2012 | Kye Jenkins | 156 | 2012 | | |
| Mark Hoffman | 217 | 2011 | Steve Sanford | 184 | 2007 | Ron Gutberlet | 155 | 2012 | | |
| John Hubbell | 209 | 2012 | Chuck Stirrat | 183 | 2012 | Michele Morris | 153 | 1992 | | |
| Bill Hubick | 201 | 2012 | Elaine Hendricks | 179 | 2012 | Mike Ostrowski | 152 | 2012 | | |
| Dave Powell | 200 | 2012 | Dave Perry | 176 | 2012 | Jeff Culler | 152 | 2011 | | |
| Marshall J. Iliff | 198 | 2011 | Marion Mudd | 176 | 2011 | George Jett | 148 | 2011 | | |
| Harvey Mudd | 197 | 2011 | Bill Ellis | 174 | 2004 | Marcia Balestri | 147 | 2012 | | |
| Hans Holbrook | 196 | 2009 | Burton Alexander | 170 | 2000 | David Holmes | 147 | 1994 | | |
| Jim Green | 195 | 2012 | Jim Brighton | 165 | 2012 | Herb Morris | 144 | 1992 | | |
| Matt Hafner | 193 | 2012 | John Dennehy | 163 | 2012 | David Walbeck | 141 | 2002 | | |
| Joe Hanfman | 193 | 2012 | Keith Eric Costley | 163 | 2012 | Elliot Kirschbaum | 140 | 2007 | | |

| | Carroll County All-time High Year Lists | | | | | | | | | | |
|--------------------|---|----------|---------------|-------|----------|----------------|-------|----------|--|--|--|
| Name | Total | Achieved | Name | Total | Achieved | Name | Total | Achieved | | | |
| Bob Ringler | 204 | 1995 | Jim Stasz | 157 | 2002 | John Hubbell | 120 | 2008 | | | |
| Bob Ringler | 202 | 2008 | Kevin Graff | 154 | 2007 | Jim Stasz | 120 | 2005 | | | |
| Bob Ringler | 202 | 2007 | Joe Hanfman | 145 | 2010 | Jim Stasz | 119 | 2007 | | | |
| Bob Ringler | 201 | 1992 | Jim Stasz | 142 | 1992 | Mike Ostrowski | 117 | 2011 | | | |
| Bob Ringler | 199 | 1994 | Joe Hanfman | 137 | 2009 | Jeff Culler | 114 | 2011 | | | |
| Bob Ringler | 198 | 1993 | Jim Green | 136 | 2010 | Bill Hubick | 114 | 2007 | | | |
| Bob Ringler | 195 | 1988 | John Hubbell | 136 | 2009 | John Hubbell | 113 | 2007 | | | |
| Bob Ringler | 191 | 2010 | Jim Green | 135 | 2011 | Bill Hubick | 113 | 2006 | | | |
| Bob Ringler | 189 | 2009 | Dave Perry | 133 | 2000 | Jim Stasz | 111 | 1998 | | | |
| Bob Ringler | 188 | 2002 | Rod Burley | 133 | 2002 | Jim Green | 110 | 2008 | | | |
| Mark Hoffman | 187 | 1995 | Rob Ostrowski | 132 | 2010 | Bill Hubick | 109 | 2011 | | | |
| Bob Ringler | 186 | 2012 | Rod Burley | 131 | 2001 | Jim Stasz | 109 | 2004 | | | |
| Bob Ringler | 186 | 1989 | Hans Holbrook | 130 | 2005 | Hans Holbrook | 109 | 2007 | | | |
| Bob Ringler | 185 | 2011 | Jim Stasz | 128 | 1999 | Kevin Graff | 107 | 2009 | | | |
| Bob Ringler | 185 | 2004 | Joe Hanfman | 127 | 2011 | Bill Hubick | 105 | 2009 | | | |
| Bob Ringler | 181 | 2003 | Ron Gutberlet | 127 | 2011 | Kevin Graff | 104 | 2008 | | | |
| Bob Ringler | 181 | 1990 | Dave Perry | 125 | 2001 | Joe Hanfman | 103 | 2012 | | | |
| Bob Ringler | 180 | 2006 | Bill Hubick | 123 | 2008 | Jim Green | 102 | 2012 | | | |
| Dave Harvey | 174 | 1994 | Dave Powell | 123 | 2007 | John Hubbell | 101 | 2006 | | | |
| Dave Harvey | 172 | 1996 | Bill Hubick | 121 | 2010 | Hans Holbrook | 101 | 2004 | | | |
| Bill Ellis | 167 | 2004 | John Hubbell | 120 | 2004 | Kevin Graff | 101 | 2006 | | | |

Howard County

Birders reported a total of 240 species for Howard County in 2012; this total was only two off the all-time high of 242 that was observed in 2009. Clearly the top county bird for the year was Maryland's first state record *Pink-footed Goose,* found on February 20 by Nick Lund in a pond along Jones Road. However, Tom Feild's discovery of a first county record *Sabine's Gull* at Triadelphia Reservoir on September 8 was almost as exciting. Hundreds of birders from all over the state got to see these special birds.

Other top birds in Howard during the year included the county's third record of *Brant*, found post-Sandy by Kurt Schwarz on October 30 at Fulton Pond. The two previous records of this species are from 1957 and 1959. Kurt also found 3 *Black Scoters* resting on Wilde Lake later the same day. Fulton Pond also hosted the county's fourth record of *Wilson's Phalarope* (Jim Green on May 8) and a *Baird's Sandpiper* that was found by Harry Fink on September 13. This was perhaps the same bird that had been seen at Triadelphia Reservoir days earlier. Baird's Sandpiper had only been seen in the county five times previously. At Triadelphia Reservoir, Woody and Rae Dubois found the county's seventh record of *American Avocet* on August 7. After getting a tip from Howard Patterson and Karen Darcy of a possible "yellow" sparrow at the Howard Conservancy on October 25, Russ Ruffing found and confirmed the county's third record of *Le Conte's Sparrow*. Other tough sparrows for the county included Bonnie Ott's *Nelson's Sparrow* on June 1 at the University of Maryland Farm, and a *Clay-colored Sparrow* at Waterford Farm on October 23.

Other good birds included a *Golden Eagle* soaring over Route 32 near Laurel on January 28 (Jim Stasz). Two *Sandhill Cranes* in an open field along Gorman Road were reported by a curious observer in late February, affording many birders great views. On March 1, a silage pit in western Howard County produced an *Orange-crowned Warbler* found by Harry Fink. Other hard to find warblers for the county included a singing *Mourning Warbler* in Russ Ruffing's yard on May 5, and several *Connecticut Warblers* reported at Middle Patuxent Environmental Area during fall migration, the first of which was found by Matt Rogosky on September 8.

An *Alder Flycatcher* was initially heard by Russ Ruffing at the Howard Conservancy on May 18 and was later confirmed by Bonnie Ott several days later. Harry Fink found Howard County's first wild-flying *Mute Swans* (four) in years at Waverly Pond on May 31. On June 1, a *Least Bittern* was observed by a small group at the University of Maryland Farm. A difficult-for-the-county *Sedge Wren* was found in a field next to Russ Ruffing's yard on October 13, and a *White-winged Scoter* was located on November 7 by Allen Lewis in Columbia.

Winter finches included a male *Evening Grosbeak* that appeared on October 26 at Russ Ruffing's feeder and remained for five days. A flock of ten appeared at Matt Rogosky's feeder on November 12 but stayed only minutes. The county also hosted *Red Crossbills* and *White-winged Crossbills* at multiple locations in late fall, with Crest Lawn Cemetery seemingly being the most reliable location for both. *Common Redpolls* showed up in at least two locations, one of which was Wilde Lake on December 22 (Jim Wilkinson), and two were confirmed at a feeder. A female *Summer Tanager* showed up late in the year and overwintered near Sebring Drive in Columbia; it helped itself to area suet feeders and was still being seen in March 2013!

In listing, Jo Solem still has a comfortable five-bird lead in the Life List category, and it is going to be hard for anyone to catch her total of 287. A record 13 birders exceeded 200 species for the year. Joe Hanfman and David Cummings both listed 231 species, breaking Joe's county Year List record of 226 by five. There are two Big Days in the database for Howard County – one each in January and February:

| Total | Date | Team Members | Playback? | Best Birds | Noteworthy Misses |
|-------|----------|--|-----------|--|---|
| 75 | 01/26/13 | Russ Ruffing, Matt Rogosky, Harry Fink | Yes | Snow Goose, Cackling Goose, Common Goldeneye, Merlin, Long-eared Owl, Rusty Blackbird | Great-horned Owl, Brown Creeper, Horned Lark, Common Grackle |
| 75 | 02/23/13 | Russ Ruffing, Matt Rogosky, Harry Fink | Yes | American Coot, Great Black- backed Gull, | Great-horned Owl, Eastern Screech Owl, Yellow-bellied Sapsucker, American Pipit |

| | Howard County Life Lists (303 Max) | | | | | | | | | | | |
|-----------------------|------------------------------------|---------|-------------------|-------|---------|-----------------|-------|---------|--|--|--|--|
| Name | Total | Updated | Name | Total | Updated | Name | Total | Updated | | | | |
| Jo Solem | 287 | 2012 | John Hubbell | 232 | 2012 | Paul Zucker | 185 | 1993 | | | | |
| Bonnie Ott | 282 | 2012 | Bill Hubick | 229 | 2012 | Kathy Calvert | 182 | 2012 | | | | |
| Nancy Magnusson | 279 | 2012 | Joel Martin | 228 | 2012 | Steve Sanford | 180 | 2007 | | | | |
| Emy Holdridge | 275 | 2012 | Harry Fink | 226 | 2012 | Norm Saunders | 180 | 2011 | | | | |
| Chuck Stirrat | 268 | 2012 | Mike Kerwin | 225 | 2012 | John Dennehy | 179 | 2012 | | | | |
| Kurt R. Schwarz | 267 | 2012 | Elaine Hendricks | 223 | 2012 | Helen Patton | 179 | 2012 | | | | |
| Joe Hanfman | 265 | 2012 | Darius Ecker | 223 | 1998 | John Gregoire | 178 | 2005 | | | | |
| Jane Coskren | 265 | 2011 | David Holmes | 220 | 1994 | Jim Brighton | 176 | 2012 | | | | |
| Joe Byrnes | 262 | 2012 | Allen Lewis | 218 | 2012 | Carol Newman | 174 | 2005 | | | | |
| Karen Darcy | 262 | 2012 | Dave Powell | 217 | 2012 | James Wilkinson | 172 | 1990 | | | | |
| Bill Hill | 262 | 2012 | Howard Patterson | 215 | 2012 | Marion Mudd | 171 | 2011 | | | | |
| Jeff Culler | 259 | 2012 | Kevin Heffernan | 215 | 2003 | Steve Collins | 169 | 2012 | | | | |
| Jim Stasz | 259 | 2012 | Harvey Mudd | 214 | 2011 | Kevin Graff | 169 | 2010 | | | | |
| Helen Zeichner | 257 | 2000 | Scott Atkinson | 213 | 1990 | Ron Gutberlet | 166 | 2012 | | | | |
| Bob Ringler | 255 | 2012 | Burton Alexander | 210 | 2000 | Fred Fallon | 165 | 2012 | | | | |
| Warren David Cummings | 251 | 2012 | Marshall J. Iliff | 207 | 2011 | Dan Haas | 164 | 2012 | | | | |
| Rod Burley | 251 | 2012 | Tom Feild | 207 | 2007 | Rob Ostrowski | 162 | 2012 | | | | |
| Dave Harvey | 249 | 2007 | Phil Davis | 206 | 2012 | Kye Jenkins | 161 | 2012 | | | | |
| Peter Osenton | 244 | 2012 | Jim Green | 206 | 2012 | Mike Ostrowski | 161 | 2012 | | | | |
| Mary-Jo Betts | 244 | 2001 | Rick Blom | 205 | 1999 | Lou Nielsen | 159 | 2012 | | | | |
| Connie Bockstie | 244 | 1994 | John Maloney | 205 | 2001 | Michele Morris | 159 | 1992 | | | | |
| Stan Arnold | 243 | 2011 | Matt Hafner | 202 | 2012 | Marcia Balestri | 158 | 2012 | | | | |
| Hans Holbrook | 243 | 2009 | Dennis Coskren | 201 | 2008 | Jim Moore | 158 | 2011 | | | | |
| Russ Ruffing | 242 | 2012 | Edward Boyd | 199 | 2012 | Stephen Simon | 157 | 1992 | | | | |
| Bob Solem | 234 | 2008 | Michael Bowen | 198 | 2012 | Herb Morris | 156 | 1992 | | | | |
| Michael O'Sullivan | 233 | 2012 | Dave Perry | 193 | 2012 | Jon Corcoran | 154 | 2012 | | | | |

| Howard County All-time High Year Lists | | | | | | | | | | | | |
|--|-------|----------|------------------|-------|----------|---------------------|-------------------|-----------------------|--|--|--|--|
| Name | Total | Achieved | Name | Total | Achieved | Name | Total | Achieved | | | | |
| Joe Hanfman | 231 | 2012 | Howard Patterson | 213 | 2012 | Rod Burley | 206 | 2002 | | | | |
| Warren David Cummings | 231 | 2012 | Jo Solem | 213 | 2011 | Jo Solem | 205 | 2008 | | | | |
| Jeff Culler | 226 | 2012 | Jo Solem | 213 | 2001 | Bonnie Ott | 205 | 2000 | | | | |
| Joe Hanfman | 226 | 2010 | Chuck Stirrat | 212 | 2012 | Jo Solem | 204 | 2005 | | | | |
| Joe Hanfman | 225 | 2009 | Jeff Culler | 212 | 2010 | Rod Burley | 202 | 2012 | | | | |
| Bonnie Ott | 224 | 2001 | Emy Holdridge | 212 | 2009 | Chuck Stirrat | 202 | 2011 | | | | |
| Nancy Magnusson | 222 | 2012 | Jo Solem | 212 | 2007 | Emy Holdridge | 202 | 2008 | | | | |
| Harry Fink | 222 | 2012 | Jeff Culler | 211 | 2009 | Nancy Magnusson | 202 | 2008 | | | | |
| Bonnie Ott | 222 | 1994 | Jo Solem | 211 | 2003 | Jo Solem | 202 | 2004 | | | | |
| Joe Hanfman | 221 | 2011 | Karen Darcy | 210 | 2011 | Jo Solem | 202 | 1995 | | | | |
| Jo Solem | 221 | 2009 | Nancy Magnusson | 210 | 1990 | Jo Solem | 202 | 1993 | | | | |
| Russ Ruffing | 220 | 2012 | Allen Lewis | 209 | 2012 | Jo Solem | 202 | 1990 | | | | |
| Jeff Culler | 220 | 2011 | Nancy Magnusson | 209 | 2010 | Nancy Magnusson | 201 | 2011 | | | | |
| Jo Solem | 220 | 1994 | Stan Arnold | 209 | 2001 | Jo Solem | 201 | 2006 | | | | |
| Karen Darcy | 218 | 2012 | Connie Bockstie | 209 | 1994 | Nancy Magnusson | 201 | 1989 | | | | |
| Warren David Cummings | 218 | 2011 | Jane Coskren | 209 | 1994 | Emy Holdridge | 200 | 2004 | | | | |
| Emy Holdridge | 217 | 2012 | Jane Coskren | 209 | 1990 | Jane Coskren | 200 | 1993 | | | | |
| Jo Solem | 216 | 2012 | Emy Holdridge | 208 | 2011 | Jo Solem | 200 | 1991 | | | | |
| Nancy Magnusson | 216 | 2009 | Russ Ruffing | 207 | 2011 | Jon Boone | 200 | 1984 | | | | |
| Jo Solem | 215 | 2010 | Jo Solem | 207 | 1989 | 5 different birders | 199 | various | | | | |
| Bonnie Ott | 215 | 2003 | Emy Holdridge | 206 | 2003 | 5 different birders | Pa tg9-8 # | ³⁶ various | | | | |

Montgomery County

2012 was a great year for Montgomery County birding. The total number of species seen in the county in 2012 was at least 258; with 257 having been reported to eBird. Like most counties, Montgomery had its share of early arrivals and special birds throughout the year. Typically, Violette's Lock was one of the more productive locations in the county.

Some of the best birds of the year included the stunning **Sabine's Gull** found by Tom Feild at Triadelphia Reservoir in early September (see Howard report, above). On April 9, a county-first adult **Franklin's Gull** at Violette's Lock was well photographed and seen by Dave Czaplak, Mary Ann Todd, Andy Martin, Mike Ostrowski, Jared Fisher and Dave Powell. Hurricane Sandy produced the county's first ever **Black Skimmer** on October 30. This young bird was spotted in late afternoon, when Tim Guida spied it from Violette's Lock riding the flooding Potomac on a log. Dave Czaplak, Andy Martin, Jared Fisher, Rob Hilton and Lisa Shannon were also there to share this excellent observation. Sandy did not disappoint that day, as other big surprises included a **Pomarine Jaeger** that lingered for photos, **Red Phalarope, Brant**, more Brant, and a **Black Scoter** as well as one of the largest flocks of **Laughing Gulls** ever seen in the county.

Other great birds at Violette's Lock in 2012 included an adult *Little Gull* on April 15; this bird was seen by Dave Czaplak, Mary Ann Todd and Jim Moore. On May 21 an *Arctic Tern* shot by the same location, allowing just one photo before it was gone. The very next day, Jim Moore spotted a *Red-necked Phalarope*.

On April 28, Dave Czaplak and Mary Ann Todd had exceptional looks at a **Yellow Rail** at Hughes Hollow. On May 4, Andy Martin found a breeding plumaged **Long-billed Dowitcher** at the Germantown Soccerplex.

On May 12, Dave Czaplak and Mary Ann Todd found a brilliantly-colored male *Western Tanager* at Black Hill Regional Park. This bird, Montgomery County's fourth record and Maryland's eighth, popped up just long enough for them to take photos. On August 24, Dave also had a *Mississippi Kite* cross over River Road at the Merry Go Round Farm. The county had at least four reports of *Connecticut Warbler*, with the most widely seen bird being one at Hughes Hollow in late September.



Connecticut Warbler – Hughes Hollow Victoria Fisher

Montgomery County benefited nicely from the winter finch movement, with a single *Evening Grosbeak* reported by Matt Bowman in his yard in Boyds on

November 4. **Red Crossbill** was reported at three locations, beginning with eight by Gail Mackiernan on November 6 at her home. Tim Guida also had one in his yard on November 16 and Stephen Davies reported one at Wheaton Branch on November 25. **White-winged Crossbills** showed up in four locations beginning with Stephen Davies' single at Wheaton Branch on November 4. Michael O'Brien reported the county's only **Common Redpoll** sighting for the year on November 21 at Upper Watts Branch.

Eight *Lapland Longspurs* were observed at the Homestead Farm (Dave Czaplak) on December 15. Jim Moore spotted two more on the 29th near White's Ferry for the only other report of this species in the county. A female *Rufous Hummingbird* graced the feeder of Noah Kahn in Silver Spring for most of December and on into 2013, affording many birders a look.

In listing, Paul O'Brien sits atop the Life List board with 303 species, the only birder to have reported in excess of 300 for the county. A new all-time high Year List of 242 was achieved by Dave Czaplak, exceeding what is believed to be the previous record of 234 by eight species! Two other birders reported in excess of 200 species for the year. There is one Big Day in the database for Montgomery County, an August foray:

| Total | Date | Team Members | Playback? | Best Birds | Noteworthy Misses |
|-------|----------|-------------------------------|-----------|-----------------------------------|--|
| 106 | 08/28/10 | Rob Ostrowski, Mike Ostrowski | No | Snowy Egret, American Woodcock | Great-horned Owl, Brown Creeper, Horned Lark, Common Grackle |

| | Montgomery County Life Lists (341 Max) | | | | | | | | | | | | |
|--------------------|--|---------|------------------|-------|---------|-------------------|-------|---------|--|--|--|--|--|
| Name | Total | Updated | Name | Total | Updated | Name | Total | Updated | | | | | |
| Paul O'Brien | 303 | 2012 | Fran Saunders | 232 | 2011 | Joy Peters | 201 | 2009 | | | | | |
| Mary Ann Todd | 282 | 2012 | Joy Bowen | 231 | 2010 | Marshall J. Iliff | 200 | 2011 | | | | | |
| Michael O'Brien | 281 | 1999 | Rob Ostrowski | 229 | 2012 | Jim Nelson | 198 | 2012 | | | | | |
| Harvey Mudd | 275 | 2011 | Diane Ford | 228 | 2010 | George Jett | 197 | 2012 | | | | | |
| Rob Hilton | 274 | 2012 | Michael Welch | 228 | 2004 | Kurt R. Schwarz | 197 | 2012 | | | | | |
| Dave Powell | 273 | 2012 | Clifford Comeau | 226 | 2011 | Michele Morris | 195 | 1992 | | | | | |
| Jim Stasz | 270 | 2012 | Bill Hubick | 225 | 2012 | Herb Morris | 194 | 1992 | | | | | |
| Gail Mackiernan | 269 | 2012 | Elaine Hendricks | 222 | 2012 | Joel Martin | 193 | 2012 | | | | | |
| Larry Bonham | 267 | 1995 | Dick Homan | 222 | 2004 | Steve Sanford | 193 | 2007 | | | | | |
| Jim Green | 262 | 2012 | Stan Arnold | 219 | 2011 | Tom Feild | 193 | 2007 | | | | | |
| Andy Martin | 260 | 2011 | Frank Schaff | 218 | 2006 | Tom Marko | 193 | 2007 | | | | | |
| John Hubbell | 259 | 2012 | David Gersten | 216 | 2008 | Kevin Graff | 191 | 2010 | | | | | |
| Marion Mudd | 258 | 2011 | Anna Urciolo | 215 | 2012 | John Dennehy | 185 | 2012 | | | | | |
| Lola Oberman | 256 | 1999 | Kathy Calvert | 213 | 2012 | Lynn Davidson | 185 | 1998 | | | | | |
| Rick Sussman | 254 | 2007 | Ottavio Janni | 213 | 2001 | Lisa Shannon | 184 | 2012 | | | | | |
| Michael Bowen | 253 | 2012 | Andy Rabin | 211 | 2003 | Lisa Shannon | 183 | 2010 | | | | | |
| Joe Hanfman | 251 | 2012 | Edward DeMoll | 211 | 1995 | Wain Barnes | 182 | 2003 | | | | | |
| Bob Ringler | 249 | 2012 | Gary Nelson | 210 | 1993 | Dave Harvey | 181 | 2007 | | | | | |
| Jared Fisher | 248 | 2012 | Jim Brighton | 209 | 2012 | Paul Nistico | 178 | 2005 | | | | | |
| Norm Saunders | 244 | 2011 | Rick Blom | 209 | 1999 | Thomas Valega | 178 | 1993 | | | | | |
| Rod Burley | 243 | 2012 | Matt Hafner | 208 | 2012 | Ron Gutberlet | 176 | 2012 | | | | | |
| Hans Holbrook | 240 | 2009 | Fred Fallon | 207 | 2012 | J.B. Churchill | 176 | 2011 | | | | | |
| Mike Ostrowski | 239 | 2012 | Byron Swift | 205 | 2010 | Erika Wilson | 175 | 1991 | | | | | |
| Jim Moore | 237 | 2011 | John Gregoire | 204 | 2005 | Matt Wlasniewski | 175 | 2000 | | | | | |
| James Wilkinson | 237 | 1990 | Marcia Balestri | 201 | 2012 | Kye Jenkins | 170 | 2012 | | | | | |
| Helen Patton | 236 | 2012 | Dave Perry | 201 | 2012 | Dan Haas | 168 | 2012 | | | | | |
| Hugh Mahanes | 235 | 2003 | Edward Boyd | 201 | 2012 | Paul Zucker | 164 | 1993 | | | | | |

| | | Montg | gomery County All- | time F | ligh Year | Lists | | |
|-----------------|-------|----------|--------------------|--------|-----------|----------------|-------|----------|
| Name | Total | Achieved | Name | Total | Achieved | Name | Total | Achieved |
| Dave Czaplak | 242 | 2012 | Rob Ostrowski | 190 | 2009 | Jim Green | 180 | 2007 |
| Paul O'Brien | 229 | 1991 | Paul O'Brien | 190 | 1989 | Diane Ford | 180 | 2010 |
| Jared Fisher | 225 | 2011 | Rod Burley | 189 | 2012 | Michael Bowen | 180 | 2008 |
| Michael O'Brien | 221 | 1991 | Michael Bowen | 189 | 2011 | Dave Powell | 179 | 2005 |
| Andy Martin | 219 | 2009 | Michael O'Brien | 189 | 1986 | Dave Powell | 179 | 2002 |
| Paul O'Brien | 214 | 1990 | Rob Hilton | 188 | 1991 | Jim Green | 178 | 2009 |
| Jim Moore | 213 | 2010 | Paul O'Brien | 187 | 1994 | Rod Burley | 178 | 2011 |
| Andy Martin | 211 | 2005 | Larry Bonham | 187 | 1991 | Michael Bowen | 177 | 2012 |
| Michael O'Brien | 208 | 1990 | Larry Bonham | 187 | 1986 | Andy Rabin | 177 | 2000 |
| Andy Martin | 207 | 2007 | Dave Powell | 185 | 2004 | Rod Burley | 176 | 2006 |
| Mary Ann Todd | 206 | 2012 | Mike Ostrowski | 184 | 2011 | Andy Martin | 176 | 2004 |
| Mary Ann Todd | 203 | 2011 | Michael Bowen | 184 | 2010 | Hugh Mahanes | 176 | 2004 |
| Mike Ostrowski | 203 | 2009 | Larry Bonham | 184 | 1995 | Rod Burley | 176 | 2002 |
| Jared Fisher | 202 | 2012 | Edward DeMoll | 184 | 1986 | Mike Ostrowski | 175 | 2012 |
| Andy Martin | 199 | 2011 | Larry Bonham | 181 | 1992 | Jim Green | 175 | 2008 |
| Andy Martin | 198 | 2006 | Larry Bonham | 181 | 1990 | Norm Saunders | 175 | 1994 |
| Mike Ostrowski | 196 | 2010 | Larry Bonham | 181 | 1987 | Rick Sussman | 175 | 1994 |
| Hugh Mahanes | 195 | 2005 | Hans Holbrook | 180 | 2004 | Larry Bonham | 175 | 1993 |
| Larry Bonham | 192 | 1989 | Dave Powell | 180 | 2003 | Michael Bowen | 174 | 2009 |

Page # 38

Baltimore County

Birders enjoyed a very exciting year of birding in Baltimore County during 2012, with at least 284 species observed for the year! Two accepted first-county records were found. The first was a *Le Conte's Sparrow* found by Keith Costley at Irvine Nature Center on March 11. The second was the single-birder sighting and photograph of a *White-winged Dove* by Jeff Culler at Fort McHenry National Monument on November 9. Another potential 1st-county bird was reported and is currently under state review - a *Pacific Loon* (MD/DC Records Committee #2013-203) reported by Jon Corcoran at Fort Howard Park on December 7. Note: this record was later accepted.

Numerous other notable sightings occurred throughout the year. Birders enjoyed the extended stays of several birds. The *Black-headed Gull* found by Russ Ruffing at Hunt Valley Towne Center stayed the entire winter of 2011-2012 and was re-found again by Russ on October 31 at the same location. A *Red-headed Woodpecker* over-wintered into 2012 at Robert E Lee Park, and many enjoyed over-wintering *Orange-crowned Warblers* found by Jim Stasz and Ed Boyd at Southwest Area Park. During the December CBC, John Landers found an exciting drake *Eurasian Wigeon* on Loch Raven Reservoir. This bird continued into 2013, as did the supreme drake *Harlequin Duck* found by Wendy Crowe on December 27 at Fort Armistead. An amazing over-wintering *Wood Thrush* was found by Mike Hudson at Patterson Park in December.

As with all counties in Maryland, Baltimore County benefited from the bird displacement of Hurricane Sandy. Notable birds observed post-Sandy included *Atlantic Brant, Black Scoter, American Oystercatcher, Red Phalarope, Black Skimmer, Royal Tern, and Pomarine Jaeger*.

Other notable mainland bird observations included a *Painted Bunting* that was observed by Scott Houston at a private feeder on March 2; a *Little Gull* at Back River on March 21; a long-staying *Least Bittern* at Patterson Park found by Middleton Evans on May 6; multiple sightings of *Golden Eagles*; a *Common Gallinule* found by Jim Stasz at North Point on May 10; a migrant *Mississippi Kite* observed by Frode Jacobsen on May 17 along Parkview Trail; and an *Upland Sandpiper* observed by Kevin Graff at Martin State Airport on August 9. A *Golden-winged Warbler* visited Cromwell Valley Park on September 9 (Brad Phoebus). On October 17, Jon Corcoran found a *Franklin's Gull* at Swann Park, and Kevin Graff found an *Iceland Gull* on December 12 at the same location.

As for winter finches, *Evening Grosbeaks* made an appearance at the feeders of Eileen Wise beginning October 25, and also at Frode Jacobsen's. *Common Redpolls* were found by Frode along the NCR Trail on November 25. The county was treated to unprecedented numbers of *Red Crossbill* and *White-winged Crossbill* – chase-able birds were found at several locations, including Druid Ridge Cemetery (Keith Costley) and Pine Ridge Golf Course (Kevin Graff, Tim Carney, Heidi Trasatti, and Terry Miller).

Yellow-crowned Night Herons had another successful nesting year along Jones Falls. **Northern Gannets** worked their way much further up the bay than usual in April, and multiple **Connecticut Warblers** were found including at least four at Southwest Area Park, along with a late bird found by Matt Hafner in November along Carroll Park. **Summer Tanagers** were probable breeders in the county - a few were found by Frode Jacobsen within Patapsco S.P. and a male was found by Keith Costley near Liberty Reservoir.

Away from the mainland, Kevin Graff and Bob Ringler diligently conducted weekly surveys throughout the year on Hart-Miller Island, and found some exceptional birds: *Northern Gannet* and *Pileated Woodpecker* were recorded there for the first time, and a male *Yellow-headed Blackbird* seen there for only the second time over-wintered into 2013. An unprecedented spring shorebird migration included two *Ruff* sightings in April, *Red-necked Phalarope* in May, *American Golden-Plover, Black-necked Stilt, Willet, Whimbrel, Red Knot, Sanderling, Baird's Sandpiper*, and others. Other notable sightings on the island included *Dickcissel* in May and September, *Lark Sparrow* in August, *Long-billed Dowitcher* in September and through October, *Wilson's Phalarope* in September, *Black Skimmer* in November, and *Cave Swallow* in December.

In listing, Hank Kaestner's 333 sits atop the Life List category, 13 ahead of anyone else. Most impressive, Kevin Graff's 277 Year List blew away Rick Blom's long-standing record of 265 set back in 1977. There are no Big Days in the database for Baltimore County.

| | Baltimore County Life Lists (356 Max) | | | | | | | | | | | |
|--------------------|---------------------------------------|---------|-------------------|-------|---------|------------------|-------|---------|--|--|--|--|
| Name | Total | Updated | Name | Total | Updated | Name | Total | Updated | | | | |
| Hank Kaestner | 333 | 2012 | Harvey Mudd | 253 | 2011 | Burton Alexander | 212 | 2000 | | | | |
| Jim Stasz | 320 | 2012 | Steve Sanford | 252 | 2007 | Mark Hoffman | 210 | 2011 | | | | |
| Bob Ringler | 319 | 2012 | John Dennehy | 251 | 2012 | Tim Carney | 209 | 2012 | | | | |
| Kevin Graff | 316 | 2012 | Leslie Starr | 249 | 2012 | Dave Perry | 207 | 2012 | | | | |
| Edward Boyd | 315 | 2012 | Bill Hubick | 248 | 2012 | Pete Webb | 207 | 1989 | | | | |
| Rick Blom | 308 | 1999 | Jon Corcoran | 246 | 2012 | Steve Collins | 206 | 2012 | | | | |
| Debby Terry | 303 | 2012 | David Walbeck | 246 | 2002 | Leanne Pemburn | 205 | 1995 | | | | |
| Robert Dixon | 295 | 1993 | James Wilkinson | 246 | 1990 | Mark Pemburn | 205 | 1995 | | | | |
| Kye Jenkins | 285 | 2012 | Lou Nielsen | 245 | 2012 | J.B. Churchill | 198 | 2011 | | | | |
| Peggy Bohanan | 285 | 1991 | Hans Holbrook | 238 | 2009 | Jeff Culler | 196 | 2012 | | | | |
| Keith Eric Costley | 283 | 2012 | Marshall J. Iliff | 236 | 2011 | Ron Gutberlet | 196 | 2012 | | | | |
| Stephen Simon | 277 | 1992 | Elaine Hendricks | 235 | 2012 | Marcia Watson | 193 | 2006 | | | | |
| Joel Martin | 271 | 2012 | Dave Powell | 233 | 2012 | George Jett | 192 | 2012 | | | | |
| David Holmes | 271 | 1994 | Joe Turner | 233 | 2011 | Clifton Barry | 189 | 1990 | | | | |
| Shirley Geddes | 270 | 2002 | Jim Green | 230 | 2012 | Rod Burley | 187 | 2012 | | | | |
| Joe Hanfman | 267 | 2012 | Dave Harvey | 230 | 2007 | Derek Hudgins | 183 | 2012 | | | | |
| Eddie Slaughter | 265 | 2000 | Marion Mudd | 226 | 2011 | Lynn Davidson | 183 | 1998 | | | | |
| Elliot Kirschbaum | 262 | 2007 | Tomas Dahlen | 224 | 2012 | Mike Burchett | 181 | 2012 | | | | |
| Taylor McLean | 260 | 2007 | Michael O'Brien | 218 | 1999 | Marcia Balestri | 179 | 2012 | | | | |
| Matt Hafner | 257 | 2012 | Jim Brighton | 217 | 2012 | Kathy Calvert | 179 | 2012 | | | | |
| Stan Arnold | 257 | 2011 | Dan Haas | 217 | 2012 | Rob Ostrowski | 177 | 2012 | | | | |
| John Hubbell | 256 | 2012 | Nico Sarbanes | 214 | 2009 | Dotty Mumford | 173 | 2006 | | | | |

| | | Balt | imore County All-ti | me Hig | gh Year | Lists | | |
|--------------------|-------|----------|---------------------|--------|----------|----------------|-------|----------|
| Name | Total | Achieved | Name | Total | Achieved | Name | Total | Achieved |
| Kevin Graff | 277 | 2012 | Peggy Bohanan | 195 | 1990 | Lou Nielsen | 173 | 2006 |
| Rick Blom | 265 | 1977 | Shirley Geddes | 194 | 1989 | Leslie Starr | 172 | 2009 |
| Kevin Graff | 253 | 2009 | Elliot Kirschbaum | 193 | 2003 | Nico Sarbanes | 171 | 2009 |
| Kevin Graff | 253 | 2011 | Leslie Starr | 192 | 2012 | Dave Powell | 170 | 2001 |
| Kevin Graff | 251 | 2010 | Joe Hanfman | 191 | 2012 | Bill Hubick | 167 | 2005 |
| Kevin Graff | 243 | 2008 | Joe Hanfman | 189 | 2010 | Peggy Bohanan | 167 | 1991 |
| Kevin Graff | 241 | 2007 | Jim Stasz | 189 | 2005 | Shirley Geddes | 167 | 1987 |
| Kevin Graff | 235 | 2006 | Clifton Barry | 189 | 1990 | Joe Hanfman | 166 | 2011 |
| Keith Eric Costley | 230 | 2012 | Kye Jenkins | 188 | 2006 | Shirley Geddes | 166 | 1991 |
| Jon Corcoran | 230 | 2012 | Stephen Simon | 188 | 1986 | Joe Turner | 165 | 2010 |
| Bob Ringler | 226 | 1986 | David Walbeck | 186 | 1990 | Steve Collins | 165 | 2008 |
| Bob Ringler | 220 | 2012 | Leslie Starr | 185 | 2011 | Marcia Watson | 164 | 2006 |
| Kevin Graff | 219 | 2005 | Bob Ringler | 185 | 2006 | John Hubbell | 163 | 2003 |
| Peggy Bohanan | 215 | 1989 | Stan Arnold | 184 | 2005 | Shirley Geddes | 163 | 2000 |
| Kye Jenkins | 212 | 2012 | Jim Stasz | 183 | 2012 | Shirley Geddes | 163 | 1992 |
| Kevin Graff | 212 | 2004 | Stan Arnold | 183 | 2004 | Jim Stasz | 162 | 2002 |
| Kye Jenkins | 207 | 2011 | Leslie Starr | 183 | 2010 | Jim Stasz | 160 | 2007 |
| Pete Webb | 207 | 1989 | David Walbeck | 182 | 1989 | John Dennehy | 159 | 2010 |
| Robert Dixon | 205 | 1993 | John Dennehy | 179 | 2009 | Stan Arnold | 158 | 2001 |
| Bob Ringler | 203 | 1987 | Jim Stasz | 178 | 1992 | Joe Turner | 157 | 2011 |
| Tim Carney | 202 | 2012 | Stan Arnold | 177 | 2009 | Jim Stasz | 157 | 1999 |
| Keith Eric Costley | 200 | 2008 | Kye Jenkins | 177 | 1991 | Kevin Graff | 157 | 2003 |
| Bob Ringler | 197 | 2007 | Hans Holbrook | 176 | 2005 | Shirley Geddes | 157 | 1997 |
| David Walbeck | 195 | 1991 | Shirley Geddes | 176 | 1988 | Shirley Geddes | 156 | 1995 |

Harford County

The birding year started slow in Harford, but by the end of the year there were 253 birds reported for the county. The first *Rufous Hummingbird* for the county was present from the Fall of 2011 to April 5th at the Kellar's in Darlington. In March, there was a *Black-headed Gull* on the Susquehanna River and several *Louisiana Waterthrushes* arrived early. *American Bitterns* were "singing" at Swan Harbor into early April.

Henslow's Sparrows appeared in a field across the street from the Hafner's in Forest Hill from April 19th to May 17th for a second county record. The two singing males and a presumed female were seen by over 50 birders. Unfortunately, the field was mowed before breeding could be confirmed. Mark Johnson from Aberdeen discovered and photographed a probable **Red-shouldered x Red-tailed Hawk** in Susquehanna State Park in April. Mark Johnson from Baldwin banded a **Mourning Warbler** at Eden Mill in late May, which hung around for several days and was seen by many observers.

Swan Harbor produced several rare breeding birds that are becoming regular at that location including *King Rail, Virginia Rail, Least Bittern, Common Gallinule,* and *Pied-billed Grebe* with a one-day wonder *American Wigeon* on June 11th. The first confirmed breeding record of *Spotted Sandpiper* was found at Perryman Park on July 9th. Matt Tillet had a *Common Raven*, still very rare in the county near Broad Creek on July 11th. Chris Starling found a few rare shorebirds on Aberdeen Proving Ground in August with two sightings of *Upland Sandpiper* and a *Marbled Godwit* on the 23rd. Still quite rare in the county, there were *Clay-colored Sparrows* at Swan Harbor on September 22nd and Forest Hill on November 4th along with *Orange-crowned Warblers* at Perryman on October 9th and Swan Harbor on October 17th. Two *Rufous Hummingbirds* showed up in the county in November, a male in Havre de Grace at the Eastman's house and a female at the Ziolkowski's in Joppatowne. Very out-of-season, a *Yellow Warbler* was at Swan Harbor through the month of December and a *Yellow-breasted Chat* found its way into the Harford Glen banding nets multiple times in November and December.

Hurricane Sandy was an amazing event for Harford County along the Susquehanna River October 30-November 1, with 2-3 *Leach's Storm-Petrels*, 40+ *Pomarine Jaegers*, a *Parasitic Jaeger*, over a dozen *Red Phalaropes* and *Red-necked Phalaropes*, a minimum of four *Black Skimmers*, an adult *Northern Gannet*, two *Iceland Gulls*, hundreds of *Laughing Gulls*, hundreds of *Forster's Terns*, dozens of *Common Terns*, hundreds of *Brant*, hundreds of *Northern Pintails*, dozens of all three *Scoter* species, and hundreds of *Dunlin*. Fortunately, these birds were enjoyed by over a dozen birders. In the following days, Tom Feild found a *Red-necked Grebe* and a *Franklin's Gull* above the Dam. Overall, five new species were added to the county list!

The Finch Invasion of 2012 was definitely felt in Harford County. Starting in August, *Red-breasted Nuthatches* were widely reported. In September, large flocks of *Pine Siskins* and many *Purple Finches* were being found at feeders around the county. *Evening Grosbeaks* were reported from a few feeders across the county. A *Red Crossbill* was reported from Swan Harbor in early November, and December had several *White-winged Crossbills* scattered across the county as well. Unfortunately, the crossbills never hung out in one area to be seen by many birders.

In listing, Jim Stasz leads all birders with a 288 Life List, followed closely by Matt Hafner at 286. Rick Blom's astounding 1999 total of 255 year birds may never be broken; it is 26 birds higher than the next highest year list!

There is one Big Day in the database for Harford County, a May attempt.

| Total | Date | Team Members | Playback? | Best Birds | Noteworthy Misses |
|-------|----------|-----------------------------------|-----------|---|-------------------|
| 138 | 05/15/04 | Matt Hafner, Jim Stasz, Dave Webb | No | Black Rail, King Rail, Black- bellied Plover | American Kestrel |

| | Harford County Life Lists (316 Max) | | | | | | | | | | | | |
|-----------------|-------------------------------------|---------|-------------------|-------|---------|------------------|-------|---------|--|--|--|--|--|
| Name | Total | Updated | Name | Total | Updated | Name | Total | Updated | | | | | |
| Jim Stasz | 288 | 2012 | Jim Brighton | 219 | 2012 | Steve Sanford | 181 | 2007 | | | | | |
| Matt Hafner | 286 | 2012 | Joe Hanfman | 214 | 2012 | John Gregoire | 181 | 2005 | | | | | |
| Rick Blom | 284 | 1999 | Harvey Mudd | 211 | 2011 | Helen Patton | 179 | 2012 | | | | | |
| Dave Webb | 274 | 2010 | Kye Jenkins | 206 | 2012 | Dave Perry | 178 | 2012 | | | | | |
| John Wortman | 273 | 1997 | Jim Green | 205 | 2012 | Kathy Calvert | 177 | 2012 | | | | | |
| Dennis Kirkwood | 270 | 2012 | Elaine Hendricks | 203 | 2012 | Leslie Starr | 177 | 2012 | | | | | |
| Dave Powell | 253 | 2012 | Betsy Bangert | 202 | 2012 | Joel Martin | 174 | 2012 | | | | | |
| Mike Burchett | 242 | 2012 | Marshall J. Iliff | 199 | 2011 | John Cupp Jr. | 172 | 1994 | | | | | |
| Bob Ringler | 241 | 2012 | Lou Nielsen | 198 | 2012 | Steve Collins | 169 | 2011 | | | | | |
| Edward Boyd | 236 | 2012 | Stan Arnold | 196 | 2011 | Rob Ostrowski | 168 | 2012 | | | | | |
| John Cupp Sr. | 228 | 1995 | Hans Holbrook | 192 | 2009 | Mikey Lutmerding | 168 | 2011 | | | | | |
| Kevin Graff | 227 | 2010 | Marion Mudd | 190 | 2011 | Norm Saunders | 164 | 2011 | | | | | |
| John Hubbell | 226 | 2012 | Ron Gutberlet | 185 | 2012 | Fred Fallon | 160 | 2012 | | | | | |
| Bill Pfingsten | 226 | 1996 | Tim Carney | 183 | 2012 | Mike Ostrowski | 158 | 2012 | | | | | |
| Bill Hubick | 223 | 2012 | John Dennehy | 182 | 2012 | Fran Saunders | 156 | 2011 | | | | | |

| | Harford County All-time High Year Lists | | | | | | | | | | | |
|--------------------|---|----------|-----------------|-------|----------|-----------------|-------|----------|--|--|--|--|
| Name | Total | Achieved | Name | Total | Achieved | Name | Total | Achieved | | | | |
| Rick Blom | 255 | 1999 | Bill Hubick | 188 | 2007 | Dennis Kirkwood | 162 | 1996 | | | | |
| Matt Hafner | 229 | 2012 | Dennis Kirkwood | 186 | 2012 | Kevin Graff | 159 | 2007 | | | | |
| Matt Hafner | 224 | 2011 | Dave Webb | 186 | 1991 | Dave Powell | 159 | 1998 | | | | |
| Dave Webb | 224 | 1995 | John Wortman | 185 | 1993 | Bill Pfingsten | 158 | 1990 | | | | |
| Dave Webb | 221 | 1994 | Dave Webb | 185 | 1992 | John Wortman | 158 | 1986 | | | | |
| Matt Hafner | 217 | 2000 | Dennis Kirkwood | 182 | 2011 | Dennis Kirkwood | 157 | 1997 | | | | |
| Matt Hafner | 216 | 1999 | Dennis Kirkwood | 182 | 1994 | Dennis Kirkwood | 157 | 1991 | | | | |
| Matt Hafner | 213 | 2005 | Tim Carney | 180 | 2012 | John Cupp Sr. | 155 | 1993 | | | | |
| Dave Webb | 209 | 2005 | Jim Stasz | 180 | 2011 | Kevin Graff | 153 | 2009 | | | | |
| Dave Powell | 209 | 2000 | John Wortman | 180 | 1988 | Kevin Graff | 153 | 2008 | | | | |
| John Wortman | 209 | 1995 | Jim Stasz | 178 | 2012 | Dave Perry | 153 | 2000 | | | | |
| Dave Webb | 208 | 1999 | Les Eastman | 177 | 1994 | John Cupp Sr. | 153 | 1991 | | | | |
| Dave Webb | 208 | 1998 | Dennis Kirkwood | 177 | 1992 | Les Eastman | 151 | 1987 | | | | |
| Dave Webb | 208 | 1993 | John Wortman | 177 | 1990 | Jim Stasz | 150 | 2003 | | | | |
| Dave Webb | 206 | 2004 | Dennis Kirkwood | 175 | 1990 | Joe Hanfman | 149 | 2012 | | | | |
| Matt Hafner | 201 | 2004 | John Wortman | 173 | 1991 | Jim Green | 149 | 2012 | | | | |
| Matt Hafner | 200 | 2006 | John Cupp Sr. | 172 | 1995 | Ron Gutberlet | 149 | 2011 | | | | |
| Matt Hafner | 200 | 2002 | John Cupp Jr. | 172 | 1994 | Jim Stasz | 147 | 2007 | | | | |
| Dave Powell | 196 | 2001 | John Cupp Sr. | 172 | 1994 | John Cupp Sr. | 146 | 1992 | | | | |
| Dave Webb | 195 | 1997 | Jim Stasz | 170 | 2006 | Jim Stasz | 143 | 2009 | | | | |
| Dave Powell | 194 | 1999 | Bill Pfingsten | 169 | 1989 | Jim Green | 143 | 2009 | | | | |
| Dave Webb | 192 | 1996 | Jim Stasz | 168 | 2004 | Dennis Kirkwood | 140 | 1998 | | | | |
| Jim Stasz | 191 | 2002 | Jim Stasz | 168 | 2008 | Bill Hubick | 139 | 2006 | | | | |
| John Wortman | 190 | 1997 | Les Eastman | 167 | 1989 | Jim Green | 138 | 2011 | | | | |
| John Wortman | 190 | 1992 | John Cupp Sr. | 166 | 1990 | John Hubbell | 137 | 2005 | | | | |
| Jim Stasz | 189 | 1999 | Bill Pfingsten | 165 | 1987 | Kevin Graff | 137 | 2005 | | | | |

Cecil County

In Cecil County, 2012 will be a year that will be remembered and talked about by birders for many decades to come. It is believed that the drought that occurred to many parts of the nation caused a huge influx of bird species, bird numbers, altered ranges, and adjustments in migration patterns that delivered very well for Cecil County birders! As a result, many irruptive species made appearances in 2012, some of which hadn't been seen in the county for decades. One of the most defining moments was the fall-out from Hurricane Sandy. The late October storm hit slightly after peak migration but delivered some extraordinary species to Cecil County, many of which were first records for the county.

2012 started out like any other normal winter. There were a few good birds picked up here and there; for example, a *Red-necked Grebe* found January 10 by Mike Burchett was observed by many on the Sassafras River. A *Ross's Goose* was found by Mark Johnson on January 16 on New Cut Rd, and a *Common Redpoll* was spotted at the Stemmers Run Boat Ramp on February 28 (Sean McCandless). Was this Redpoll sighting an early sign of what was to come later in the year? Matt Hafner reported a *Black-headed Gull* near Port Deposit on March 6. A *Summer Tanager* was found near Elk Neck State Forest on June 7.

Fall migration started out early and on a high note. Good numbers of *Black Terns* were reported in Perryville Community Park by Lin Just on August 17. Jim Green found two *Stilt Sandpipers* at Bethel WMA on September 12. On August 26 an *Upland Sandpiper* appeared on a farm field near Cecilton (Sean McCandless). Warblers and many other passerines started moving through early at Turkey Point, which is one of the usual Hot Spots to find the goodies during fall migration. *Connecticut Warblers* were observed in several locations in September including Turkey Point (Lin Just) and Woodlawn WMA (Chris Startling). Some of the irruptive species started moving through in early October. *Pine Siskin's* came in record numbers with as many as 50-60 being seen regularly at feeding stations throughout the county. Large numbers of *Northern Saw-wet Owls* started pushing through Turkey Point in mid-October.

On Oct 24, 11 flyover *Evening Grosbeaks* were observed by Sean McCandless near Elkton. *Black-capped Chickadees* first arrived on October 25. On October 30, the fallout from Hurricane Sandy began, and the Susquehanna River was the place to be! Highlights included: *Red-throated Loon* (Marshall Iliff), *Northern Gannet* (Paul Dennehy), *Atlantic Brant*, all 3 species of *Scoter, Black Skimmers, Pomarine Jaeger* (Jim Stasz), *Parasitic Jaeger* (Marshall Iliff), *Leach's Storm-petrel* (Marshall Iliff), *Common Tern, Red-necked Phalarope*, and *Red Phalarope* (Matt Hafner). *White-winged Crossbills* were discovered at Bitter Sweet Golf Course in Elkton on November 17 (Sean McCandless). The same day was also a good day for Turkey Point which produced several views of *Cave Swallows* as well as a flight of *Red Crossbills* (Matt Hafner).



White-winged Crossbill – Bittersweet G.C. Sean McCandless

In listing, Sean McCandless narrowly leads the Life List category with 278, one more than Jim Stasz. Sean also established a new all-time high Year List of 225, which is four more than the long-standing record of 221 set in 1999 by Leslie Fisher and Marcia Watson.

There are no Big Days in the database for Cecil County.

| | | | Cecil County Life L | ists (3 | 322 Max) | | | |
|-----------------|-------|---------|----------------------------|---------|----------|----------------|-------|---------|
| Name | Total | Updated | Name | Total | Updated | Name | Total | Updated |
| Sean McCandless | 278 | 2012 | Jim Green | 208 | 2012 | Dave Perry | 168 | 2012 |
| Jim Stasz | 277 | 2012 | Harvey Mudd | 205 | 2011 | Lou Nielsen | 167 | 2012 |
| Marcia Watson | 265 | 2006 | Marshall J. Iliff | 203 | 2011 | Kye Jenkins | 164 | 2012 |
| Gary Griffith | 258 | 1997 | Joe Hanfman | 201 | 2012 | Helen Patton | 163 | 2012 |
| Rick Blom | 246 | 1999 | Edward Boyd | 197 | 2012 | Dan Small | 161 | 2012 |
| Matt Hafner | 242 | 2012 | Hans Holbrook | 195 | 2009 | George Jett | 161 | 2011 |
| Parke John | 241 | 2008 | Stan Arnold | 195 | 2011 | Dave Harvey | 160 | 2007 |
| Leslie Fisher | 241 | 2000 | Elaine Hendricks | 193 | 2012 | Mike Ostrowski | 154 | 2012 |
| Bob Ringler | 230 | 2012 | Ron Gutberlet | 183 | 2012 | Dylan Griffith | 154 | 1997 |
| John Hubbell | 225 | 2012 | Steve Sanford | 181 | 2007 | John Gregoire | 152 | 2005 |
| Bill Hubick | 223 | 2012 | Marion Mudd | 179 | 2011 | David Holmes | 151 | 1994 |
| Kenneth Drier | 217 | 2001 | John Dennehy | 177 | 2012 | Rob Ostrowski | 150 | 2012 |
| Jim Brighton | 214 | 2012 | Walter Ellison | 172 | 2010 | Michele Morris | 142 | 1992 |
| Kevin Graff | 212 | 2010 | Kathy Calvert | 169 | 2012 | Herb Morris | 139 | 1992 |
| Dave Powell | 210 | 2012 | John Cupp Sr. | 169 | 1995 | Dan Haas | 133 | 2012 |

| | | C | ecil County All-time | High | Year Lis | its | | |
|-----------------|-------|----------|----------------------|-------|----------|----------------|-------|----------|
| Name | Total | Achieved | Name | Total | Achieved | Name | Total | Achieved |
| Sean McCandless | 225 | 2012 | Gary Griffith | 166 | 1993 | Dave Perry | 133 | 2001 |
| Leslie Fisher | 221 | 1999 | Jim Stasz | 165 | 2002 | Stan Arnold | 130 | 2005 |
| Marcia Watson | 221 | 1999 | Marcia Watson | 165 | 2002 | Walter Ellison | 130 | 2004 |
| Sean McCandless | 216 | 2007 | Kevin Graff | 164 | 2005 | Jim Green | 129 | 2012 |
| Gary Griffith | 216 | 1994 | Kenneth Drier | 164 | 1996 | Dave Powell | 129 | 2000 |
| Gary Griffith | 214 | 1996 | Dave Powell | 161 | 2001 | Joe Hanfman | 128 | 2011 |
| Leslie Fisher | 212 | 2000 | Marcia Watson | 161 | 2004 | Timothy McNutt | 126 | 1994 |
| Marcia Watson | 212 | 1998 | Leslie Fisher | 157 | 1994 | Edward Boyd | 125 | 2012 |
| Gary Griffith | 211 | 1995 | Kenneth Drier | 155 | 1995 | Tim Carney | 125 | 2012 |
| Sean McCandless | 208 | 2009 | Jim Stasz | 153 | 1992 | Bill Hubick | 125 | 2010 |
| Marcia Watson | 204 | 1997 | Marcia Watson | 150 | 2006 | John Hubbell | 124 | 2010 |
| Parke John | 202 | 2004 | Hans Holbrook | 148 | 2005 | Jim Stasz | 123 | 2009 |
| Leslie Fisher | 200 | 1998 | Kenneth Drier | 148 | 1994 | John Hubbell | 122 | 2005 |
| Parke John | 199 | 2007 | Elaine Hendricks | 145 | 2012 | John Hubbell | 120 | 2009 |
| Marcia Watson | 198 | 2001 | Kevin Graff | 143 | 2006 | Jim Brighton | 120 | 2010 |
| Marcia Watson | 197 | 2000 | Joe Hanfman | 142 | 2012 | John Hubbell | 119 | 2011 |
| Sean McCandless | 196 | 2010 | Jim Stasz | 142 | 2005 | Stan Arnold | 117 | 2009 |
| Parke John | 195 | 2003 | Jim Green | 140 | 2009 | Kevin Graff | 114 | 2007 |
| Marcia Watson | 195 | 1996 | John Dennehy | 140 | 2010 | Bill Hubick | 114 | 2008 |
| Parke John | 192 | 2001 | Jim Green | 139 | 2011 | Rob Ostrowski | 112 | 2011 |
| Marcia Watson | 187 | 2003 | Ron Gutberlet | 139 | 2011 | Bill Hubick | 111 | 2011 |
| Parke John | 186 | 2002 | Parke John | 138 | 2006 | Mike Ostrowski | 110 | 2011 |
| Parke John | 181 | 2000 | John Cupp Sr. | 138 | 1993 | Jim Stasz | 108 | 1998 |
| Marcia Watson | 173 | 1995 | John Hubbell | 137 | 2008 | John Hubbell | 107 | 2006 |
| Marcia Watson | 168 | 2005 | Stan Arnold | 137 | 2008 | Bill Hubick | 105 | 2007 |
| Jim Stasz | 167 | 1999 | Marshall Iliff | 136 | 1992 | Kevin Graff | 103 | 2008 |
| Jim Stasz | 166 | 2012 | Jim Stasz | 134 | 2011 | Bill Hubick | 101 | 2012 |
| Parke John | 166 | 2008 | Jim Brighton | 134 | 2005 | Jim Stasz | 101 | 2006 |

Anne Arundel County

In 2012, Anne Arundel County brought in more than its fair share of great birds. A diversity of habitat, coupled with a variety of well-birded hotspots helped birders find 275 species in our county. The BEST BIRD for Anne Arundel County in 2012 was a well-documented first county record *Cave Swallow*. Rob Ostrowski must have been ecstatic to watch this rarity fly from Governor Bridge Park into Anne Arundel County on November 6. Following are the other notables in taxonomic order.

55 **Snow Geese** were observed on November 9 by Marcy Stutzman at Oxbow Lake. On October 30, Dan Haas observed 89 **Brant** (post-Sandy) at Sandy Point State Park. Rob Ostrowski found five **Cackling Geese** at Wooten's Landing on February 29, Leap Day! No doubt he "leaped" when he saw them! Two **Harlequin Ducks** made appearances, at both ends of the county! Wendy Crowe found one at Fort Armistead on December 27, which Dan Haas observed a few hours later swimming far into Anne Arundel waters. On December 29, Jeff Shenot found another at Herrington Harbor in Rosehaven, and counted 135 **Black Scoters** at the same time. Three **White-Winged Scoters** were observed from Thomas Point Park on October 30. Twenty sometimes-difficult-to-find **Common Mergansers** were diving in Jug Bay on January 2.



Anhinga – Lake Waterford Bill Hubick

Matt Grey might have found the last county *Northern Bobwhite* on June 22 along the Solley Road power line. The high-count for *Great Cormorant* was reached on March 11, when Dan Haas found 19 at Sandy Point SP. One of the best finds of the year for the state was Matt Grey's *Anhinga*, discovered at Lake Waterford Park in Pasadena on May 4. The post-Sandy bird distribution was evident with a count of 87 *Brown Pelicans* on and around the Bay Bridge on November 11.

A *Tricolored Heron* was found at Fort Smallwood on May 29, and Dan Haas found another on the beach at Herrington Harbor on September 7. Fred Shaffer's count of 92 *Cattle Egret*s on Rossback Road was a high-count for the county on August 14. Dan Haas found a young *Yellow-Crowned Night Heron*

feeding alongside a Black-Crowned Night Heron at Herrington Harbor in Rosehaven on July 24. Twenty-seven *Glossy Ibis* were found by Benjamin Wechsler in Patapsco Pond #10 on April 10.

Fort Smallwood's Hawk Watch had an interesting spring raptor migration in 2012. Notables included a **Golden Eagle** observed by Sue Ricciardi on March 7 and a **Mississippi Kite** on May 27. On April 8, Sue and the gang counted nine **Merlin** and 58 **American Kestrel**. As for **Peregrine Falcon**, the high-count of five came when the pair that nested on the Severn River Bridge had their three chicks banded on May 21.

For certain rarities, one can hardly beat Swan Creek. As in the past, 2012 was another banner year for this site. On April 16, Stan Arnold found a *Clapper Rail* in the wetlands. Usually found at Swan Creek, the county's lone *Common Gallinule* was found at Oxbow Lake on April 10, the same day that the *Sandhill Crane* high count of four was achieved there. But let's get back to Swan Creek...A *Black-Bellied Plover* was found by Warren Strobel on April 17. Tim Carney, who works at the site, located an *American Golden-Plover* on September 17; the high-count of five occurred two days later. A *Black-Necked Stilt* dropped by on April 29, as did an *American Avocet* found by Stan Arnold. A high-count of four *American Avocets* were observed by John Dennehy on July 11. Tim Carney photographed a *Willet* on August 31.

Two Godwit species visited Anne Arundel in 2012, which is quite exceptional. Danny Bystrak had a *Hudsonian Godwit* fly past his bucket over Jug Bay on October 2. Bill Hubick had 19(!) *Hudsonian Godwits* from Fort Smallwood on August 25. Two *Marbled Godwits* showed up at Swan Creek on August 16. Eventually, another *Hudsonian Godwit* arrived at Swan Creek on September 17. Rounding out the list of fantastic Swan Creek birds were five *White-rumped Sandpipers* on June 6. A *Baird's Sandpiper* arrived for Bill Hubick on August 24. Matt Hafner found a *Stilt Sandpiper* on July 19, but Stan Arnold nabbed the high-count with seven on July 28. A *Wilson's Phalarope* was present on May 9, and a *Red-Necked Phalarope* was discovered in the South Cell on June 6.

Other great shorebirds in the county included Jim Stasz's 27 *Purple Sandpipers* on the jetty at Herrington Harbor in Rosehaven on January 10. A *Ruff* was found by Fred Shaffer while he kayaked around Jug Bay on April 16. While Fred might have lost a camera in the process, he gained the thanks of a few lucky birders who chased and observed this rarity. Dan Haas found three *Buff-Breasted Sandpipers* working the mud at the Central Sod Farm on Swamp Circle Road. Post-Sandy, he counted 174 tired *Dunlin* on the beach at Sandy Point on October 30. That same morning, a *Red Phalarope* flew from the beach at Sandy Point after Hurricane Sandy had passed over, closing out Phalaropes for the county in 2012.

Matt Grey found a *Black Tern* near Riviera Beach on June 12. Bill Hubick was startled early on the morning of April 12 when he flushed a *Barn Owl* out of a tree in his yard! The high-count for *Eastern Whip-Poor-Will* was ONLY six at Patuxent North Tract on April 2. The high-count for *Chuck-Will's-Widow* was two in Weinberg Park on April 23. A Selasphorus Hummingbird was a one-day-wonder at Pat Tate's feeder on September 9 in Annapolis. But two *Rufous Humminbirds* have spent the winter at Dan Haas' home in Annapolis (St. Margaret's) since the Thanksgiving holiday. Another Rufous is wintering in Annapolis proper, arriving just off of Forest Drive in late November.

Rob Ostrowski found the *Olive-Sided Flycatcher* at Governor Bridge Park in PG County on September 16. For some patient birders, this flycatcher would often sally for insects and fly across the river into AA County. *Philadelphia Vireos* were found in good numbers throughout the county, the first being a bird located in Kinder Farm Park by Wendy Crowe on September 1. *Common Ravens* were almost regular at Swan Creek, But three observed on August 25 by Pat Tate perhaps offered up some proof of post-breeding success? But where are they nesting?

Stan Arnold found a **Sedge Wren** at Swan Creek on April 29. On May 9 at the same location, Bill Hubick, Joe Hanfman, and Matt Hafner had a **Sandhill Crane** fly over. Always a great yard bird, Bill Hubick heard a night-migrating **Bicknell's Thrush** over his home near Fort Smallwood on May 26. Matt Grey found an **Orange-crowned Warbler** on November 2 at Perryman Park, and Dan Haas found and photographed another at Kinder Farm Park on November 17. He also found three separate **Connecticut Warblers** in the fall of 2012 - one on an AA Bird Club trip to the (restricted access) USNA Dairy Farm on September 8, another at Kinder Farm Park on October 5, and yet another at Kinder (in another section of the park) on October 20. That said, Jim Stasz accomplished this same feat in one visit to Wooten's Landing on September 12, finding three! Matt Grey found the county's only **Mourning Warbler** on September 10 at Fort Smallwood.

Notable sparrow sightings included three **Vesper Sparrows** at Sandy Point on April 3 and two **Nelson's Sparrows** at Swan Creek on October 1. Marshall lliff returned to Anne Arundel only to have a **Dickcissel** flyover while he visited Swan Creek on August 14. As for winter finches, one of Maryland's first confirmed **Red Crossbill** observations of 2012 occurred when one flew by Todd Day's place on the bay in extreme Southern Anne Arundel on September 2. Bill Hubick also had two in September at Fort Mead on the 24th, and later recorded both Type 3 and Type 10 Red Crossbills over his house on the morning of November 12! AA's first **White-Winged Crossbill** of the year was photographed feeding in a Sweet Gum tree at Thomas Point Park by Virginia Smith on November 12. Lastly, Bill Hubick alerted the MD birding community of a Common Redpoll at Fort Smallwood on December 16.

In listing, Jim Stasz's Life List stands a full 10 species higher than anyone else, at 307 birds. Nobody else is over 300 for the county. Dan Haas made a valiant run in 2012 at Stan Arnold's one year old Year List record of 260, but fell two short at 258.

There are no Big Days in the database for Anne Arundel County.

| | Anne Arundel County Life Lists (355 Max) | | | | | | | | | | | | |
|-------------------|--|---------|------------------|-------|---------|------------------|-------|---------|--|--|--|--|--|
| Name | Total | Updated | Name | Total | Updated | Name | Total | Updated | | | | | |
| Jim Stasz | <i>307</i> | 2012 | Elaine Hendricks | 241 | 2012 | Paul Nistico | 194 | 2005 | | | | | |
| Stan Arnold | 297 | 2011 | Mikey Lutmerding | 239 | 2012 | Ross Geredien | 193 | 2012 | | | | | |
| Dan Haas | 292 | 2012 | Dave Powell | 239 | 2012 | Kathy Calvert | 192 | 2012 | | | | | |
| Bill Hubick | 278 | 2012 | Hans Holbrook | 239 | 2009 | Arlene Ripley | 192 | 2006 | | | | | |
| Mark Hoffman | 278 | 2011 | J. Tyler Bell | 231 | 2012 | Leslie Starr | 191 | 2012 | | | | | |
| Marshall J. Iliff | 272 | 2011 | Rob Ostrowski | 230 | 2012 | Kurt R. Schwarz | 190 | 2012 | | | | | |
| Rod Burley | 267 | 2012 | Joel Martin | 229 | 2012 | David Kidwell | 190 | 2012 | | | | | |
| Dave Perry | 265 | 2012 | Peter Osenton | 228 | 2012 | Mike Ostrowski | 190 | 2012 | | | | | |
| Dotty Mumford | 262 | 2006 | Harvey Mudd | 226 | 2011 | Burton Alexander | 190 | 2000 | | | | | |
| Lynn Davidson | 260 | 1998 | Kevin Graff | 226 | 2010 | Ron Gutberlet | 188 | 2012 | | | | | |
| Rick Blom | 258 | 1999 | Phil Davis | 224 | 2011 | Shirley Geddes | 188 | 2002 | | | | | |
| Matt Hafner | 256 | 2012 | John Gregoire | 223 | 2005 | Helen Patton | 187 | 2012 | | | | | |
| Joe Hanfman | 256 | 2012 | Al Haury | 223 | 2005 | Michael O'Brien | 187 | 1999 | | | | | |
| Bob Ringler | 254 | 2012 | Jim Green | 220 | 2012 | Mark Schilling | 186 | 2012 | | | | | |
| John Hubbell | 252 | 2012 | Jim Brighton | 216 | 2012 | Dave Harvey | 178 | 2007 | | | | | |
| Edward Boyd | 244 | 2012 | David Walbeck | 216 | 2002 | Larry Bonham | 178 | 1995 | | | | | |
| Warren Strobel | 243 | 2012 | John Dennehy | 206 | 2012 | Marion Mudd | 176 | 2011 | | | | | |
| Fred Shaffer | 242 | 2012 | Tim Carney | 204 | 2012 | Steve Sanford | 176 | 2007 | | | | | |
| Fred Fallon | 242 | 2012 | Jane Fallon | 199 | 2011 | Tom Feild | 175 | 2007 | | | | | |

| Anne Arundel County All-time High Year Lists | | | | | | | | | | | |
|--|-------|----------|----------------|-------|----------|----------------|---------------|----------|--|--|--|
| Name | Total | Achieved | Name | Total | Achieved | Name | Total | Achieved | | | |
| Stan Arnold | 260 | 2011 | Dave Perry | 205 | 1996 | Kevin Graff | 172 | 2009 | | | |
| Dan Haas | 258 | 2012 | Lynn Davidson | 205 | 1991 | Dave Perry | 172 | 2006 | | | |
| Hal Wierenga | 258 | 1976 | Tim Carney | 204 | 2012 | Rod Burley | 171 | 1997 | | | |
| Dan Haas | 254 | 2011 | Rod Burley | 204 | 2001 | Dotty Mumford | 171 | 1988 | | | |
| Stan Arnold | 248 | 2010 | Bill Hubick | 203 | 2010 | Marshall Iliff | 170 | 1991 | | | |
| Stan Arnold | 246 | 2009 | Rod Burley | 203 | 1999 | Edward Boyd | 167 | 2012 | | | |
| Dan Haas | 238 | 2009 | Jim Stasz | 198 | 2012 | Rob Ostrowski | 167 | 2010 | | | |
| Mark Hoffman | 233 | 1976 | Jim Stasz | 196 | 2011 | Joe Hanfman | 165 | 2009 | | | |
| Mark Hoffman | 231 | 1975 | Dave Perry | 196 | 1999 | Stan Arnold | 164 | 2005 | | | |
| Jim Stasz | 229 | 1992 | Rod Burley | 196 | 1996 | Stan Arnold | 163 | 2004 | | | |
| Dan Haas | 227 | 2010 | Bill Hubick | 195 | 2007 | Kevin Graff | 162 | 2008 | | | |
| Marshall Iliff | 219 | 1992 | Dotty Mumford | 188 | 1994 | Rob Ostrowski | 161 | 2012 | | | |
| Bill Hubick | 218 | 2011 | Bill Hubick | 187 | 2008 | Joe Hanfman | 161 | 2010 | | | |
| Rod Burley | 218 | 2006 | Stan Arnold | 185 | 2008 | Dave Perry | 161 | 2000 | | | |
| Rod Burley | 217 | 2012 | Stan Arnold | 185 | 2000 | Fred Shaffer | 158 | 2012 | | | |
| Rod Burley | 217 | 2004 | Warren Strobel | 184 | 2012 | John Hubbell | 158 | 2010 | | | |
| Bill Hubick | 213 | 2012 | Dotty Mumford | 184 | 1992 | J. Tyler Bell | 158 | 2009 | | | |
| Mikey Lutmerding | 211 | 2008 | Dotty Mumford | 184 | 1990 | Joe Hanfman | 156 | 2011 | | | |
| Rod Burley | 211 | 2005 | Marshall Iliff | 184 | 1989 | Dave Perry | 154 | 2001 | | | |
| Rod Burley | 211 | 2003 | Joe Hanfman | 181 | 2012 | Ron Gutberlet | 150 | 2011 | | | |
| Rod Burley | 209 | 2008 | Rod Burley | 181 | 1998 | John Dennehy | 150 | 2010 | | | |
| Rod Burley | 209 | 2002 | Dotty Mumford | 180 | 1989 | Jim Stasz | 149 | 2008 | | | |
| Dan Haas | 208 | 2008 | Rod Burley | 179 | 1995 | Dave Perry | 149 | 2004 | | | |
| Warren Strobel | 207 | 2009 | Rob Ostrowski | 177 | 2011 | Warren Strobel | 149 | 2010 | | | |
| Rod Burley | 206 | 2011 | J. Tyler Bell | 177 | 2008 | J. Tyler Bell | 147 | 2012 | | | |
| Rod Burley | 206 | 2000 | Warren Strobel | 173 | 2011 | Kevin Graff | 147 | 2006 | | | |
| Dave Perry | 206 | 1997 | Jim Stasz | 172 | 2002 | Dave Perry | 147 | 2002 | | | |
| Marshall Iliff | 206 | 1990 | Bill Hubick | 172 | 2009 | Jim Stasz | 145 Page # | 1999 | | | |

Prince George's County

2012 was another great year for birding in Prince George's County. The most exciting find was a county first *Red Knot*, found by Mikey Lutmerding on August 17 near the Woodrow Wilson Bridge. According to eBird, 252 species were seen in the county in 2012.

In early January a **Northern Shrike** was found at Beltsville Agricultural Research Center by Richard Orr on the Bowie CBC; it stayed in the area for over a week and was seen by many observers the following weekend. A **Black-headed Gull** was found on January 6 by Fred Shaffer at Schoolhouse pond on one of his very productive lunch walks, and he found another while kayaking down the Patuxent River in November. **Lincoln's Sparrows** put on quite a show in the county with the first being detected by Mike Ostrowski in late January; another was seen in March at Patuxent Wildlife Research Center (PWRC), and many were detected at more regular times of the year and another wintered (still present as of this writing) at PWRC. Jeff Shenot found an **Iceland Gull** at Brown Station Landfill on March 2.

The spring was notable for a heavy (and for some species record early) migration. A stalled frontal system produced fallouts of migrant land birds in the northern part of the county during the first couple of days of May, highlighted by a male *Cerulean Warbler* at PWRC. Walking the fields along Mellwood Road in late April yielded a surprise *Sedge Wren* for Mikey Lutmerding and Jim Green. This bird sang continuously from a damp meadow. Another Sedge was found at Saddlebrook Community Park East in mid-October. *Least Terns* were found at Bladensburg in late June by Rob Ostrowski and David Boltz; another two were spotted in late August by Jeff Shenot.

Shorebirds showed up in good numbers starting in late July with a total of 23 species including *Buff-breasted Sandpiper, American Golden-Plover, Black-bellied Plover, Ruddy Turnstone, Sanderling, Short-billed Dowitcher, and Upland Sandpiper*. A harbinger of things to come was a flyover *Red Crossbill* at Governor Bridge Natural area in early September, seen and audio recorded by Mikey Lutmerding. Another 25 Red Crossbills were found by Rod Burley and Derek Richardson on December 15 at Rocky Gorge Reservoir. Dave Mozurkewich found an immature *White Ibis* at Oxon Cove on August 9. An *Olive-sided Flycatcher* returned to a tree favored by the species at Governor Bridge Natural Area on September 15 (Warren Strobel and Michael Stewart). On the September 16 fall count, a *Western Kingbird* flew over and landed at Milltown Landing in front of Mikey Lutmerding and John Hubbell.

Fall sparrow highlights included two *Clay-colored Sparrows* in October, the first found by Michael Stewart at Milltown Landing on October 6, and another at PWRC in late October. A *Nelson's Sparrow* was found in a wet ditch at PWRC on October 9 by Mikey Lutmerding. On November 6, Danny Bystrak and Mikey Lutmerding heard single flyover *Evening Grosbeaks*. *White-winged Crossbills* were found by Fred Shaffer (Governor Bridge Natural Area) and Rob Ostrowski (Bladensburg Waterfront Park) in mid-November. A single *Rufous Hummingbird* stayed a couple of days at a house in Upper Marlboro before continuing on.

Hands down the most exciting PG birding of the year was when Hurricane Sandy hit on October 30, bringing many storm waifs with it. Observers (Lutmerding, Ostrowski, Suter) covering the Potomac were rewarded with some spectacular birds including *Pomarine Jaegers* (one flock totaling 31 birds!), multiple *Red Phalaropes* and *Red-necked Phalaropes*, 100+ *Atlantic Brant*, and impressive numbers of all three scoters with *Surf Scoter* being the most common. Rob Ostrowski also found a single *Cave Swallow* at Piscataway National Historic Park and another just a week later at Governor's Bridge Natural Area.

In listing, Fred Shaffer stands atop the county's Life List heap at 283, only three more than Jim Stasz. Mikey Lutmerding made a valiant try at John Gregoire's 28-year old(!) Year List record of 243, but fell three short of that lofty goal. There are two Big Days in the database for Prince George's County, both attempts in May.

| Total | Date | Team Members | Playback? | Best Birds | Noteworthy Misses |
|-------|----------|---|-----------|---|-------------------|
| 120 | 05/05/10 | Stan Arnold, Dave Mozurkewich, Rob Ostrowski, Fred Shaffer | No | | |
| 120 | 05/06/09 | Dave Mozurkewich, Rob Ostrowski, Fred Shaffer | No | Chuck-will's Widow, Least Tern, Black Tern | Northern Flicker |

| Prince George's County Life Lists (335 Max) | | | | | | | | | | | | |
|---|-------|---------|-------------------|-------|---------|----------------|-------|---------|--|--|--|--|
| Name | Total | Updated | Name | Total | Updated | Name | Total | Updated | | | | |
| Fred Shaffer | 283 | 2012 | Mike Ostrowski | 221 | 2012 | Jim Brighton | 194 | 2012 | | | | |
| Jim Stasz | 280 | 2012 | Dave Perry | 218 | 2012 | Wain Barnes | 192 | 2003 | | | | |
| Jeff Shenot | 273 | 2012 | Hans Holbrook | 218 | 2009 | J.B. Churchill | 189 | 2011 | | | | |
| Mikey Lutmerding | 273 | 2012 | Dave Powell | 214 | 2012 | Kevin Graff | 185 | 2010 | | | | |
| Fred Fallon | 272 | 2012 | Jim Green | 213 | 2012 | Helen Patton | 183 | 2012 | | | | |
| John Gregoire | 262 | 2005 | Marshall J. Iliff | 213 | 2011 | Joel Martin | 182 | 2012 | | | | |
| Rob Ostrowski | 260 | 2012 | Greg Kearns | 213 | 1990 | Phil Davis | 181 | 2012 | | | | |
| Rod Burley | 256 | 2012 | George Jett | 211 | 2012 | Edward Boyd | 179 | 2012 | | | | |
| Jane Fallon | 254 | 2012 | Matt Hafner | 210 | 2012 | Warren Strobel | 177 | 2012 | | | | |
| David Mozurkewich | 251 | 2004 | Harvey Mudd | 207 | 2011 | David Kidwell | 177 | 2012 | | | | |
| Peter Osenton | 245 | 2012 | Dan Haas | 205 | 2012 | Steve Sanford | 175 | 2007 | | | | |
| Joe Hanfman | 243 | 2012 | Stan Arnold | 205 | 2011 | John Dennehy | 174 | 2012 | | | | |
| Elaine Hendricks | 237 | 2012 | Michael Donovan | 201 | 1995 | Dotty Mumford | 172 | 2006 | | | | |
| John Hubbell | 237 | 2012 | Derek Richardson | 199 | 2012 | Ron Gutberlet | 170 | 2012 | | | | |
| Rick Blom | 237 | 1999 | Lynn Davidson | 199 | 1998 | Leslie Starr | 167 | 2012 | | | | |
| Paul Nistico | 233 | 2005 | Tom Ostrowski | 198 | 2009 | Dave Harvey | 167 | 2007 | | | | |
| Bob Ringler | 228 | 2012 | Rob Hilton | 196 | 2012 | Tom Feild | 166 | 2007 | | | | |
| Bill Hubick | 223 | 2012 | Clifford Comeau | 196 | 2011 | Marion Mudd | 163 | 2011 | | | | |

| Prince George's County All-time High Year Lists | | | | | | | | | | | |
|---|-------|----------|------------------|-------|----------|------------------|-------|----------|--|--|--|
| Name | Total | Achieved | Name | Total | Achieved | Name | Total | Achieved | | | |
| John Gregoire | 243 | 1984 | Rod Burley | 205 | 2003 | Bill Hubick | 164 | 2009 | | | |
| Mikey Lutmerding | 240 | 2012 | Rod Burley | 204 | 2011 | Jim Stasz | 162 | 2002 | | | |
| John Gregoire | 238 | 1985 | Fred Shaffer | 204 | 2005 | Jim Stasz | 162 | 1999 | | | |
| Fred Shaffer | 235 | 2010 | Fred Shaffer | 204 | 2001 | Mike Ostrowski | 161 | 2010 | | | |
| Jeff Shenot | 229 | 2010 | Fred Shaffer | 202 | 2003 | Rod Burley | 161 | 1999 | | | |
| Rob Ostrowski | 225 | 2010 | Fred Shaffer | 201 | 2012 | Elaine Hendricks | 159 | 2008 | | | |
| Rob Ostrowski | 223 | 2011 | Fred Shaffer | 200 | 2007 | Michael Donovan | 159 | 1995 | | | |
| Jeff Shenot | 223 | 2011 | Fred Shaffer | 197 | 2008 | Peter Osenton | 159 | 1995 | | | |
| Fred Shaffer | 219 | 2004 | Jeff Shenot | 197 | 2008 | Rod Burley | 156 | 1997 | | | |
| Fred Shaffer | 216 | 2011 | Derek Richardson | 196 | 2010 | John Hubbell | 154 | 2009 | | | |
| Rod Burley | 214 | 2012 | Fred Shaffer | 190 | 2006 | Wain Barnes | 154 | 1996 | | | |
| Fred Shaffer | 213 | 2009 | Rod Burley | 190 | 2001 | Peter Osenton | 153 | 1994 | | | |
| John Gregoire | 212 | 1986 | Tom Ostrowski | 185 | 2009 | Stan Arnold | 152 | 2009 | | | |
| Jeff Shenot | 211 | 2012 | Rod Burley | 183 | 2000 | Rod Burley | 152 | 1998 | | | |
| Rod Burley | 211 | 2006 | Jim Stasz | 180 | 1992 | Wain Barnes | 151 | 1995 | | | |
| John Gregoire | 211 | 1983 | Fred Shaffer | 179 | 2000 | Jim Green | 150 | 2010 | | | |
| Rob Ostrowski | 210 | 2012 | Mike Ostrowski | 173 | 2007 | Bill Hubick | 150 | 2008 | | | |
| Fred Shaffer | 210 | 2002 | Mike Ostrowski | 171 | 2009 | Bill Hubick | 148 | 2010 | | | |
| Rob Ostrowski | 209 | 2009 | Joe Hanfman | 171 | 2010 | Elaine Hendricks | 146 | 2012 | | | |
| Rod Burley | 208 | 2005 | Rob Ostrowski | 170 | 2008 | Hans Holbrook | 146 | 2004 | | | |
| Rod Burley | 208 | 2002 | Dave Perry | 168 | 1999 | John Hubbell | 144 | 2010 | | | |
| Jeff Shenot | 207 | 2009 | Rob Ostrowski | 165 | 2007 | Bill Hubick | 144 | 2007 | | | |
| Rod Burley | 206 | 2004 | Elaine Hendricks | 165 | 2007 | John Hubbell | 141 | 2008 | | | |
| Rod Burley | 205 | 2008 | Mike Ostrowski | 164 | 2011 | Frank Fogarty | 140 | 2012 | | | |

Calvert County

Calvert lies off the main migrant routes, so migrant passerines do not figure largely among our exceptional birds. Nevertheless, 240 species appeared in the county according to eBird.

Sandhill Cranes provided maybe the most excitement, starting with one discovered on Yellow Bank Road by Mary Burton on Feb 16; its presence was sporadic and missed by more birders than saw it. Then around August 27, local residents in the Huntingtown area began reporting a strange bird in their yards, which by its description alerted Tyler Bell that we again had a Sandhill Crane. This one was elusive at first, but by December had settled down to within a small area along Deep Landing Road; it has been so cooperative it has now been seen by nearly all of Maryland's serious birders. The locals, proud to have him in their yards, have dubbed him "Oscar."

A *King Rail* first seen from the new Fishing Creek boardwalk on Dec 22, 2011 by Ron Gutberlet and subsequently by several others the next day, persisted until January 6. The presence of *Purple Sandpipers* in nearby Anne Arundel County at Rosehaven prompted searches by area birders along the Chesapeake Beach jetties, paying off for Jim Stasz on January 16. A number were present sporadically for the rest of the winter. Sixteen *Hudsonian Godwits* were observed at North Beach on August 25 by Todd Day. A *Sanderling* at Flag Ponds on November 4 was also a good county find, discovered by Frank Marenghi.

Rufous Hummingbirds have been showing up regularly here in recent winters, and this year has been no exception, with one again at Jim Stasz' feeder starting on November 29 and persisting into March 2012. A **Sedge Wren** discovered April 29 by Jared Fisher at the Huntingtown WMA (aka "Smoky Rd") was a rarity for the county; it remained in the same spot for over a week and was seen (or at least heard) by many.

The county's only *Olive-sided Flycatcher* for the year was found by Todd Day at the North Beach Marsh on September 17. Calvert County shared in the odd flush of *Tennessee Warblers* noted all over Maryland around October 7, one even showing up in the Fallon's yard in Huntingtown.

The Pine Siskin invasion reached as far as Calvert County by October 13, with large numbers reported at many feeders. Nearly all disappeared at the coming of tropical storm "Sandy," then returned briefly in even larger numbers (100+ at one feeder) before vanishing again. Calvert also saw some of the winter finches that invaded Maryland in 2012, but had no *Red Crossbills* and only two *Common Redpolls*; these arrived just under the gun at Broome's Island Road on December 30, as found by Tom Harten.

The first *White-winged Crossbill* of the year was actually one at Scientist Cliffs on February 12 last winter. The first of the fall irruption were 12 found by James Tyler Bell at Twin Shields Golf Course on November 19. The only others were Sherman Suter's three at Mackall Road on December 25, and two on Broome's Island (Tyler Bell and Jane Kostenko). Only one *Evening Grosbeak* was found in the county, on December 11 at a private residence in Lusby.

In listing, it may be never before someone catches Jim Stasz's Life List in his home county of Calvert; he currently stands at 311. No one else is within 23 birds of 300! Jim also holds the top Year List of 233, achieved way back in 1992.

There are no Big Days in the database for Calvert County.

| | Calvert County Life Lists (326 Max) | | | | | | | | | | | |
|-------------------|-------------------------------------|---------|------------------|-------|---------|----------------|-------|---------|--|--|--|--|
| Name | Total | Updated | Name | Total | Updated | Name | Total | Updated | | | | |
| Jim Stasz | 311 | 2012 | Stan Arnold | 215 | 2011 | Dan Haas | 192 | 2012 | | | | |
| J. Tyler Bell | 277 | 2012 | Rick Blom | 214 | 1999 | Kevin Graff | 191 | 2010 | | | | |
| Edward Boyd | 250 | 2012 | Matt Hafner | 213 | 2012 | Hans Holbrook | 190 | 2009 | | | | |
| Arlene Ripley | 250 | 2006 | Jim Brighton | 212 | 2012 | Rod Burley | 189 | 2012 | | | | |
| Sue Hamilton | 243 | 2003 | Mikey Lutmerding | 210 | 2011 | Dotty Mumford | 183 | 2006 | | | | |
| John Hubbell | 233 | 2012 | Kyle Rambo | 210 | 2008 | John Dennehy | 179 | 2012 | | | | |
| Marshall J. Iliff | 233 | 2011 | Joe Hanfman | 207 | 2012 | Phil Davis | 177 | 2012 | | | | |
| John Gregoire | 233 | 2005 | Dave Perry | 206 | 2012 | Rob Ostrowski | 177 | 2012 | | | | |
| Joe Turner | 231 | 2011 | Jim Green | 206 | 2012 | Ron Gutberlet | 176 | 2012 | | | | |
| Bill Hubick | 229 | 2012 | Dave Powell | 206 | 2012 | Paul Nistico | 172 | 2005 | | | | |
| Fred Fallon | 227 | 2012 | Patty Craig | 206 | 2011 | Kathy Calvert | 169 | 2012 | | | | |
| Leslie Starr | 227 | 2012 | Harvey Mudd | 201 | 2011 | Marion Mudd | 165 | 2011 | | | | |
| Jane Kostenko | 222 | 2012 | Helen Patton | 195 | 2012 | Mike Ostrowski | 162 | 2012 | | | | |
| Bob Ringler | 222 | 2012 | George Jett | 194 | 2012 | Steve Sanford | 160 | 2007 | | | | |
| Jane Fallon | 221 | 2012 | Elaine Hendricks | 192 | 2012 | Dave Harvey | 158 | 2007 | | | | |

| | Calvert County All-time High Year Lists | | | | | | | | | | | |
|---------------|---|----------|----------------|-------|----------|----------------|-------|----------|--|--|--|--|
| Name | Total | Achieved | Name | Total | Achieved | Name | Total | Achieved | | | | |
| Jim Stasz | 233 | 1992 | Dave Perry | 164 | 2001 | Jim Green | 130 | 2011 | | | | |
| Jim Stasz | 231 | 1989 | Stan Arnold | 161 | 2008 | Dave Powell | 130 | 2007 | | | | |
| John Gregoire | 221 | 1984 | John Hubbell | 161 | 2007 | George Jett | 129 | 1992 | | | | |
| Jim Stasz | 218 | 1991 | Rod Burley | 161 | 2001 | Ron Gutberlet | 129 | 2010 | | | | |
| Jim Stasz | 212 | 1990 | Bill Hubick | 160 | 2008 | Mike Ostrowski | 129 | 2011 | | | | |
| Jim Stasz | 212 | 1987 | J. Tyler Bell | 158 | 2010 | Joe Turner | 129 | 2009 | | | | |
| Jim Stasz | 209 | 1986 | Rod Burley | 157 | 2002 | Ron Gutberlet | 128 | 2011 | | | | |
| Jim Stasz | 206 | 1988 | Jim Stasz | 155 | 2012 | Leslie Starr | 128 | 2009 | | | | |
| Arlene Ripley | 205 | 2004 | Dave Perry | 153 | 1999 | Leslie Starr | 127 | 2011 | | | | |
| Arlene Ripley | 202 | 2005 | John Hubbell | 152 | 2010 | Rob Ostrowski | 125 | 2010 | | | | |
| Arlene Ripley | 198 | 2000 | Hans Holbrook | 151 | 2005 | J. Tyler Bell | 124 | 2009 | | | | |
| Arlene Ripley | 196 | 2003 | Jim Stasz | 150 | 2007 | Jim Stasz | 120 | 2004 | | | | |
| Sue Hamilton | 193 | 2000 | J. Tyler Bell | 150 | 2011 | Joe Hanfman | 119 | 2010 | | | | |
| Jim Stasz | 192 | 1998 | Bill Hubick | 146 | 2011 | Jim Green | 118 | 2012 | | | | |
| Arlene Ripley | 186 | 2002 | Bill Hubick | 146 | 2007 | John Hubbell | 118 | 2008 | | | | |
| Sue Hamilton | 184 | 2003 | Leslie Starr | 145 | 2010 | Jim Stasz | 117 | 2005 | | | | |
| J. Tyler Bell | 182 | 2008 | Kevin Graff | 142 | 2008 | Joe Hanfman | 115 | 2009 | | | | |
| J. Tyler Bell | 182 | 2003 | Jim Stasz | 141 | 2000 | Joe Hanfman | 113 | 2012 | | | | |
| Jim Stasz | 180 | 2002 | Jim Green | 141 | 2008 | George Jett | 110 | 1998 | | | | |
| Fred Fallon | 180 | 2009 | Joe Turner | 138 | 2010 | Jim Brighton | 109 | 2010 | | | | |
| Sue Hamilton | 179 | 1999 | Rob Ostrowski | 137 | 2011 | Bill Hubick | 108 | 2010 | | | | |
| Sue Hamilton | 174 | 1998 | John Hubbell | 137 | 2011 | Bill Hubick | 108 | 2006 | | | | |
| Jim Stasz | 172 | 2011 | John Hubbell | 135 | 2004 | Jim Green | 104 | 2010 | | | | |
| Jim Stasz | 170 | 1999 | Leslie Starr | 134 | 2012 | Bill Hubick | 104 | 2009 | | | | |
| Dave Perry | 170 | 2011 | Joe Hanfman | 133 | 2011 | Jim Stasz | 104 | 2008 | | | | |
| Sue Hamilton | 170 | 1995 | Joe Turner | 132 | 2011 | Stan Arnold | 103 | 2009 | | | | |
| J. Tyler Bell | 169 | 2012 | Jared Satchell | 131 | 2011 | George Jett | 103 | 2005 | | | | |

Charles County

According to eBird, Charles County was host to at least 196 species in 2012. Perhaps the best (though never confirmed) sighting of the year was a *Swallow-tailed Kite* found by Carol Ghebelian and Lynne Wheeler while working on the December 30 Fort Belvoir CBC, Maryland side. Around 11 a.m., while staring over the Mattawoman Creek from Mattingly Road, Lynne spotted the bird. Unfortunately, this observation, which is quite bizarre given the time of year, was a one minute wonder and the bird was not relocated again unless the West Virginia report a few days later was the same bird. Swallow-tails are not a statewide review species, but the bird was reported to eBird; the record was not validated due to the extraordinary time of year and lack of photographic evidence.

On January 1, Beth and Jason Groth found a gold mine of *Red-headed Woodpeckers* on the Indian Head Rail Trail while assisting on the Fort Belvoir, Maryland side, Christmas Bird Count (CBC). They tallied 36 birds in a very short distance! Jim Stasz reported a *Black-headed Gull* on March 13 in Morgantown, and a *Little Gull* was found a month later by Jim Moore on April 14 at Port Tobacco Marina. A *Clapper/King Rail* (most likely a King) showed for Dan Haas on August 9 at Allen's Fresh. Later the same month, an *Olive-sided Flycatcher* was spotted by John Hubbell at Bumpy Oak Road on the 30th.

The next chase-able bird for Charles County listers was a *Clay-colored Sparrow* found by Jim Green on October 14 at the Indian Creek Wildlife Management area west of Benedict. In November, a hunter reported four *Snow Geese* on Mt. Victoria Road, but they did not stay around to be seen by birders.

Another highlight of the year was at Allen's Fresh. Tropical storm Sandy came through the state in late October and pushed a lot of water and carp up the Potomac River and Wicomico River and into Allen's Fresh. This resulted in a massive fish kill. What came next were the scavengers - *Black Vultures, Turkey Vultures, Bald Eagles*, and three *Golden Eagles*. The vultures and eagles were counted in huge numbers. One count at Allen's Fresh resulted in 132 Bald Eagles by Robert Lukinic. Jim Green, working on his county list, found one immature Golden, and Dave Henderson, helping on the Port Tobacco CBC, found two adult Golden Eagles.

Post-Hurricane Sandy on October 30, Rob Ostrowski reported nine **Brant** and 31 **Pomarine Jaegers** flying from PG into Charles south of Piscataway Park. In the first week of November, a **Rufous Hummingbird** appeared in La Plata, initially reported by Jan Ivie.

Pine Siskins came through in droves in November, filling platform feeders to capacity in many locations. A handful of **Purple Finches** also visited during that frantic period. **Red-breasted Nuthatches** also made a good showing this fall, similar to virtually every other county in Maryland.

Charles County was a poor host for winter finches in a year when they were irrupting into and throughout the state. There were no reports of *Evening Grosbeak, Common Redpoll, or Red Crossbills* in the county in 2012. This may have more to do with too few birders in the county rather than a true dearth of these species. On November 11, George Jett and Gwen Brewer decided to make a try for crossbills in the county; they were successful in finding two flyover *White-winged Crossbills* calling at Doncaster State Park.

In listing, George Jett's 277 Life List tops all, with the next highest total 17 birds behind. George also holds most of the top county Year Lists of all-time, with his 2004 record of 217 still standing the test of time. There have only been five other year lists that topped 200 in Charles County.

There are no Big Days in the database for Charles County.

| | Charles County Life Lists (303 Max) | | | | | | | | | | | |
|-------------------|-------------------------------------|---------|------------------|-------|---------|-----------------|-------|---------|--|--|--|--|
| Name | Total | Updated | Name | Total | Updated | Name | Total | Updated | | | | |
| George Jett | 277 | 2012 | Stan Arnold | 192 | 2011 | Helen Patton | 164 | 2012 | | | | |
| Jim Stasz | 260 | 2012 | Rod Burley | 190 | 2012 | Hans Holbrook | 164 | 2009 | | | | |
| Gwen Brewer | 249 | 2012 | Matt Hafner | 189 | 2012 | Fred Fallon | 162 | 2012 | | | | |
| Paul Nistico | 234 | 2005 | Joe Hanfman | 189 | 2012 | Michael Donovan | 160 | 1995 | | | | |
| John Hubbell | 227 | 2012 | Rick Blom | 185 | 1999 | Ron Gutberlet | 159 | 2012 | | | | |
| John Gregoire | 217 | 2005 | Patty Craig | 184 | 2011 | Mike Ostrowski | 158 | 2012 | | | | |
| Bill Hubick | 210 | 2012 | Rob Ostrowski | 183 | 2012 | Steve Sanford | 157 | 2007 | | | | |
| Jim Green | 207 | 2012 | Jim Brighton | 177 | 2012 | Dan Haas | 153 | 2012 | | | | |
| Bob Ringler | 205 | 2012 | Edward Boyd | 177 | 2012 | Michele Morris | 153 | 1992 | | | | |
| Kyle Rambo | 202 | 2008 | Dave Perry | 176 | 2012 | Herb Morris | 153 | 1992 | | | | |
| Harvey Mudd | 201 | 2011 | Elaine Hendricks | 175 | 2012 | Dave Harvey | 150 | 2007 | | | | |
| Marshall J. Iliff | 201 | 2011 | Mikey Lutmerding | 169 | 2011 | Tom Feild | 150 | 2007 | | | | |
| Dave Powell | 195 | 2012 | Marion Mudd | 167 | 2011 | Kathy Calvert | 148 | 2012 | | | | |

| | Charles County All-time High Year Lists | | | | | | | | | | | |
|---------------|---|----------|---------------|-------|----------|----------------|-------|----------|--|--|--|--|
| Name | Total | Achieved | Name | Total | Achieved | Name | Total | Achieved | | | | |
| George Jett | 217 | 2004 | Jim Stasz | 160 | 2011 | John Hubbell | 134 | 2012 | | | | |
| George Jett | 212 | 1996 | Jim Stasz | 158 | 1992 | Bill Hubick | 134 | 2006 | | | | |
| George Jett | 207 | 1994 | Jim Stasz | 158 | 1998 | John Hubbell | 132 | 2008 | | | | |
| George Jett | 206 | 1995 | Paul Nistico | 157 | 1989 | Dave Perry | 132 | 2001 | | | | |
| Gwen Brewer | 203 | 2004 | Jim Stasz | 155 | 2002 | Stan Arnold | 130 | 2005 | | | | |
| George Jett | 200 | 2003 | Dave Perry | 155 | 1999 | Bill Hubick | 130 | 2007 | | | | |
| George Jett | 197 | 2005 | John Hubbell | 152 | 2009 | Jim Green | 128 | 2012 | | | | |
| George Jett | 194 | 1999 | Rod Burley | 151 | 2003 | Ron Gutberlet | 128 | 2011 | | | | |
| George Jett | 193 | 2006 | Jim Stasz | 150 | 1999 | Bill Hubick | 119 | 2008 | | | | |
| John Gregoire | 192 | 1984 | Jim Stasz | 148 | 2008 | Mike Ostrowski | 118 | 2011 | | | | |
| George Jett | 192 | 2001 | Bill Hubick | 147 | 2009 | Bill Hubick | 116 | 2011 | | | | |
| George Jett | 188 | 1997 | Rod Burley | 146 | 1999 | Jim Stasz | 116 | 2004 | | | | |
| George Jett | 188 | 1991 | Rob Ostrowski | 144 | 2011 | Jared Satchell | 115 | 2011 | | | | |
| George Jett | 187 | 2007 | Rod Burley | 144 | 2001 | Jim Green | 115 | 2009 | | | | |
| George Jett | 187 | 1992 | Rob Ostrowski | 143 | 2012 | Bill Hubick | 115 | 2010 | | | | |
| George Jett | 186 | 2008 | John Hubbell | 143 | 2005 | Joe Hanfman | 113 | 2012 | | | | |
| George Jett | 183 | 1993 | Stan Arnold | 141 | 2009 | Stan Arnold | 113 | 2008 | | | | |
| George Jett | 182 | 1998 | Hans Holbrook | 140 | 2005 | Jim Stasz | 113 | 2006 | | | | |
| George Jett | 180 | 2009 | Rod Burley | 140 | 2002 | Dave Powell | 113 | 2008 | | | | |
| George Jett | 178 | 2002 | Joe Hanfman | 139 | 2011 | Dave Powell | 110 | 2007 | | | | |
| Hans Holbrook | 174 | 2004 | Rob Ostrowski | 138 | 2010 | Dan Haas | 103 | 2011 | | | | |
| John Hubbell | 169 | 2011 | Jim Green | 135 | 2011 | Jim Green | 103 | 2008 | | | | |
| Jim Stasz | 160 | 2012 | John Hubbell | 135 | 2006 | Dave Powell | 99 | 2006 | | | | |

St. Mary's County

The total number of species seen in the county for 2012 was 240; 238 were reported to eBird.

The warm winter of 2011-2012 kept waterfowl around in above average numbers. Normally difficult to find in the county, *Northern Shovelers* were present at Beauvue Ponds until the usual duck departure in March. Also present were *Northern Pintail* and *Common Merganser*, also tough birds. Perhaps the star of the season was the drake *Barrow's Goldeneye* at the Elms Environmental Education Center found during the 2011 Pt. Lookout CBC by James Tyler Bell. That bird lingered through the end of February 2012, allowing many to tick a Barrow's in St. Mary's for the first time since the Pax NAS bird of the 1990s. Another Barrow's, perhaps the same bird, was relocated during the 2012 Pt. Lookout CBC in the same location.

The presence of Mikey Lutmerding cannot be denied. He singlehandedly dug up a number of rarities including a *Black-headed Gull* on March 24, a *Connecticut Warbler* (with Jon Hubbell) on September 15, a *Clay-colored Sparrow* on September 22, a *Pomarine Jaeger* and a *Cave Swallow* on November 3, and both a *Red Crossbill* and two *Evening Grosbeaks* on November 18. All of these birds were found at Point Lookout. Joe Hanfman turned up another of the winter finches, six *White-winged Crossbills*, also at Point Lookout on November 5.

The winter of 2012-2013 started out fairly warm but the unprecedented northern forest species irruption was felt in St. Mary's with the presence of Evening Grosbeaks and both crossbills mentioned above, plus *Red-breasted Nuthatches*, *Purple Finches* and *Pine Siskins*. St. Mary's was not one of the counties that partook of the *Common Redpoll* irruption, however. Will more species move into the county as winter progresses? Let's hope so!

In listing, Patty Craig's Life List of 323 is ten better than anyone else and a full 29 better than any other active lister. She also holds the top Year List total of 258, achieved 16 years ago in 1996. Only four other Year Lists have topped 250.

There are no Big Days in the database for St. Mary's County.

| | St. Mary's County Life Lists (334 Max) | | | | | | | | | | | |
|-------------------|--|---------|---------------|-------|---------|------------------|-------|---------|--|--|--|--|
| Name | Total | Updated | Name | Total | Updated | Name | Total | Updated | | | | |
| Patty Craig | 323 | 2012 | Matt Hafner | 218 | 2012 | Kevin Graff | 188 | 2010 | | | | |
| Kyle Rambo | 313 | 2008 | Rick Blom | 212 | 1999 | Elaine Hendricks | 184 | 2012 | | | | |
| J. Tyler Bell | 294 | 2012 | Harvey Mudd | 212 | 2011 | Sue Hamilton | 184 | 2003 | | | | |
| Jim Stasz | 290 | 2012 | Dave Powell | 211 | 2012 | Mike Ostrowski | 183 | 2012 | | | | |
| Jane Kostenko | 286 | 2012 | Jim Green | 205 | 2012 | Jeff Culler | 183 | 2012 | | | | |
| Mikey Lutmerding | 259 | 2012 | Edward Boyd | 204 | 2012 | Fred Fallon | 182 | 2012 | | | | |
| Martie Cribb | 251 | 1996 | Stan Arnold | 204 | 2011 | Dave Perry | 179 | 2012 | | | | |
| John Hubbell | 248 | 2012 | Hans Holbrook | 202 | 2009 | Matthew Anthony | 177 | 2012 | | | | |
| George Jett | 237 | 2012 | John Gregoire | 202 | 2005 | Rob Ostrowski | 177 | 2012 | | | | |
| Marshall J. Iliff | 228 | 2011 | Joe Hanfman | 201 | 2012 | Rod Burley | 176 | 2012 | | | | |
| Bill Hubick | 226 | 2012 | Erika Wilson | 201 | 1991 | Steve Sanford | 176 | 2007 | | | | |
| Michael O'Brien | 226 | 1999 | Matt Tillett | 197 | 2010 | John Dennehy | 175 | 2012 | | | | |
| Paul Nistico | 222 | 2005 | Matt Tillett | 197 | 2010 | Ron Gutberlet | 174 | 2012 | | | | |
| Greg Miller | 222 | 2000 | Paul O'Brien | 190 | 2012 | Helen Patton | 171 | 2012 | | | | |
| Bob Ringler | 221 | 2012 | Lynn Davidson | 190 | 1998 | Dave Harvey | 170 | 2007 | | | | |
| Jim Brighton | 220 | 2012 | Paul O'Brien | 190 | 2010 | Kathy Calvert | 166 | 2012 | | | | |

| St. Mary's County All-time High Year Lists | | | | | | | | | | | |
|--|-------|----------|---------------|-------|----------|-----------------|-------|----------|--|--|--|
| Name | Total | Achieved | Name | Total | Achieved | Name | Total | Achieved | | | |
| Patty Craig | 258 | 1996 | Kyle Rambo | 227 | 2004 | Matt Tillett | 172 | 2007 | | | |
| Kyle Rambo | 254 | 1996 | Kyle Rambo | 225 | 2006 | Bill Hubick | 167 | 2010 | | | |
| Patty Craig | 251 | 2000 | Kyle Rambo | 224 | 2002 | Jim Stasz | 166 | 2011 | | | |
| Patty Craig | 251 | 1999 | Kyle Rambo | 222 | 2001 | John Hubbell | 166 | 2011 | | | |
| Martie Cribb | 251 | 1996 | Kyle Rambo | 222 | 2001 | John Hubbell | 163 | 2012 | | | |
| Patty Craig | 249 | 1998 | Kyle Rambo | 222 | 1995 | Ron Gutberlet | 161 | 2011 | | | |
| Kyle Rambo | 247 | 2008 | Patty Craig | 220 | 2006 | J. Tyler Bell | 161 | 1999 | | | |
| Patty Craig | 242 | 2003 | Kyle Rambo | 220 | 2005 | Jane Kostenko | 160 | 1999 | | | |
| Patty Craig | 242 | 2001 | Kyle Rambo | 220 | 1997 | Matthew Anthony | 159 | 2012 | | | |
| Patty Craig | 242 | 1997 | Patty Craig | 219 | 2010 | Bill Hubick | 158 | 2011 | | | |
| Patty Craig | 238 | 2002 | Martie Cribb | 217 | 1995 | Jim Stasz | 157 | 1992 | | | |
| Kyle Rambo | 238 | 2000 | Kyle Rambo | 215 | 1994 | J. Tyler Bell | 156 | 2010 | | | |
| Kyle Rambo | 236 | 2007 | J. Tyler Bell | 212 | 1996 | J. Tyler Bell | 156 | 2008 | | | |
| Kyle Rambo | 236 | 1999 | Patty Craig | 212 | 1993 | Mike Ostrowski | 155 | 2011 | | | |
| Patty Craig | 236 | 1995 | Jane Kostenko | 211 | 1996 | John Hubbell | 154 | 2010 | | | |
| Patty Craig | 234 | 2012 | Jim Stasz | 190 | 2012 | J. Tyler Bell | 154 | 2011 | | | |
| Kyle Rambo | 234 | 2003 | J. Tyler Bell | 187 | 1997 | Jane Kostenko | 152 | 2012 | | | |
| Patty Craig | 233 | 2004 | Jane Kostenko | 185 | 1997 | Joe Hanfman | 152 | 2011 | | | |
| Kyle Rambo | 233 | 1998 | J. Tyler Bell | 180 | 1998 | Jim Green | 151 | 2011 | | | |
| Patty Craig | 232 | 2011 | Jim Stasz | 179 | 2002 | Jim Stasz | 150 | 1998 | | | |
| Mikey Lutmerding | 230 | 2012 | Jim Stasz | 177 | 1999 | George Jett | 150 | 1992 | | | |
| Mikey Lutmerding | 230 | 2011 | Jane Kostenko | 175 | 1998 | Jim Brighton | 149 | 2005 | | | |
| Patty Craig | 228 | 1994 | J. Tyler Bell | 173 | 2012 | Dave Perry | 149 | 1999 | | | |

Kent County

Many good birds were found in Kent County in 2012. In total, birders and in one case a non-birder found 236 different species. Below are some of the highlights listed in order by date.

The year began with a great find by Jared and Zack Parks of a **Red-necked Grebe**. They found the bird swimming on the Sassafras River during the Chesterville CBC on January 1. John Hubbell had a good day of birding when he decided to spend some time walking around Sassafras NRMA. On January 2, he found a Nashville Warbler, always a great bird in the winter, and a **Clay-colored Sparrow**. Maren Gimpel and Dan Small found a **Barnacle Goose** on January 9 resting on the Chester River with several thousand Canada Geese. Many people over the next week or so were able to find the Barnacle as it moved between the river and the farm fields.

A great find by Nancy and Walter were 9 Glossy Ibis feeding in a farm pond along Flatland Rd on April 20. Just over a month later, on May 23 a lone individual flew into the large pond at Chesapeake Farms. Nancy and Walter along with Dan Small and Maren Gimpel were lucky enough to be there. A *Red-necked Phalarope* was found by Dan Small at Chesapeake Farms on May 21. Twelve *Upland Sandpipers* were a great find by Mark Johnson on August 17 along Sassafras Caldwell Road; luckily, they stayed around long enough to be enjoyed by a few birders. Most likely an annual species in Kent Co. but rarely reported are *Black-crowned Night Herons*. Walter Ellison and Nancy Martin found one individual on August 19 in Rock Hall Harbor, the only one reported in 2012 for Kent. During a national big sit competition on October 13, Walter, Nancy, Joe Hanfman and Bob Ringler found a *Nelson's Sparrow* in the marshes at Eastern Neck NWR.

A total of 20 **Atlantic Brant** were found by Dan Small the morning after super storm Sandy; several small groups flew south down the bay seen from Tolchester Beach. Walter Ellison and Nancy Martin found two **Brown Pelicans** while leading a bird walk on November 18; the birds were seen in the waters off Eastern

Neck NWR. They stayed in Kent waters at least until December 2 and were enjoyed by several observers. Two **Soras** were notable finds during the Chesterville CBC by Walter and Nancy on December 23 (note that due to adverse weather during the 2011-2012 CBC dates, the Chesterville CBC was conducted twice in 2012).

It was only a matter of time before *Rufous Hummingbirds* found their way to Kent County. During this year's large incursion a female Rufous frequented a private feeder during November and most of December. This is a first county record for Kent.

Five species of winter finches were reported during the fall in Kent, with *Pine Siskin* and *Purple Finches* being widely reported. There were two reports of a *Red Crossbill*, each from either end of the county. While participating in the Lower Kent CBC, Mikey and Joanna Lutmerding had one flyover while covering the Eastern Neck NWR portion of the circle and a week later while doing the Chesterville CBC Amanda Spears and Jim Gruber had a small group flyover Millington WMA. Three different sightings of *White-winged Crossbills* were reported, all in December. The largest group (16) was found by Ron Gutberlet and Dan Small on Eastern Neck NWR. The only report of a *Common Redpoll* came from Eastern Neck NWR when Dan Small found one bird on December 8.

Significant bird sightings were reported from all of the major non-private land holdings around the county in 2012, though Eastern Neck NWR probably still ranks as the best place to find interesting birds in county. Birders looking for a place to find rarities would be smart to send more time at Eastern Neck while birding Kent County in 2013.

In listing, Floyd Parks' 282 Life List from 2004 still leads the county and is six more than the nearest birder, Walter Ellison. However, Walter's seven different Year Lists of over 200, including his record 228 from 2004, are the only ones to ever top 200.

There are no Big Days in the database for Kent County.

| | Kent County Life Lists (315 Max) | | | | | | | | | | | |
|-------------------|----------------------------------|---------|------------------|-------|---------|----------------|-------|---------|--|--|--|--|
| Name | Total | Updated | Name | Total | Updated | Name | Total | Updated | | | | |
| Floyd Parks | 282 | 2004 | Jim Green | 203 | 2012 | Steve Sanford | 171 | 2007 | | | | |
| Walter Ellison | 276 | 2010 | Rick Blom | 201 | 1999 | Kathy Calvert | 167 | 2012 | | | | |
| Jim Stasz | 264 | 2012 | Joe Hanfman | 199 | 2012 | Dan Haas | 167 | 2012 | | | | |
| Dan Small | 243 | 2012 | Dave Powell | 197 | 2012 | Mike Ostrowski | 166 | 2012 | | | | |
| Bob Ringler | 234 | 2012 | Stan Arnold | 192 | 2011 | Fred Fallon | 164 | 2012 | | | | |
| John Hubbell | 231 | 2012 | Maren Gimpel | 191 | 2012 | Dave Harvey | 164 | 2007 | | | | |
| Jim Brighton | 230 | 2012 | Ron Gutberlet | 188 | 2012 | Joel Martin | 163 | 2012 | | | | |
| Bill Hubick | 230 | 2012 | Kevin Graff | 188 | 2010 | Michael Bowen | 161 | 2012 | | | | |
| Matt Hafner | 220 | 2012 | Elaine Hendricks | 184 | 2012 | Rob Ostrowski | 161 | 2012 | | | | |
| Marshall J. Iliff | 219 | 2011 | Helen Patton | 176 | 2012 | Jeff Culler | 159 | 2012 | | | | |
| Dave Perry | 211 | 2012 | Edward Boyd | 175 | 2012 | Tom Feild | 159 | 2007 | | | | |
| Hans Holbrook | 209 | 2009 | John Dennehy | 172 | 2012 | Michael Bowen | 155 | 2010 | | | | |
| Harvey Mudd | 204 | 2011 | Marion Mudd | 172 | 2011 | John Gregoire | 153 | 2005 | | | | |

| | Kent County All-time High Year Lists | | | | | | | | | | | |
|----------------|--------------------------------------|----------|---------------|-------|----------|----------------|-------|----------|--|--|--|--|
| Name | Total | Achieved | Name | Total | Achieved | Name | Total | Achieved | | | | |
| Walter Ellison | 228 | 2004 | John Hubbell | 146 | 2010 | Joe Hanfman | 118 | 2012 | | | | |
| Walter Ellison | 228 | 2003 | Jim Brighton | 143 | 2010 | Kevin Graff | 117 | 2008 | | | | |
| Walter Ellison | 227 | 2006 | Dave Perry | 142 | 2001 | Jim Green | 116 | 2012 | | | | |
| Walter Ellison | 227 | 2005 | Jim Green | 140 | 2011 | Rob Ostrowski | 115 | 2011 | | | | |
| Walter Ellison | 223 | 2002 | John Hubbell | 140 | 2007 | Bill Hubick | 114 | 2006 | | | | |
| Walter Ellison | 215 | 2010 | Jim Stasz | 140 | 2009 | Jim Green | 114 | 2008 | | | | |
| Walter Ellison | 215 | 2007 | Dave Perry | 140 | 1999 | Dave Powell | 113 | 2006 | | | | |
| Dave Perry | 194 | 2002 | Ron Gutberlet | 138 | 2011 | Jim Stasz | 112 | 2011 | | | | |
| Jim Stasz | 192 | 2002 | Hans Holbrook | 135 | 2004 | John Hubbell | 111 | 2008 | | | | |
| Dan Small | 183 | 2010 | Stan Arnold | 134 | 2009 | Ron Gutberlet | 111 | 2010 | | | | |
| Bill Hubick | 158 | 2010 | Joe Hanfman | 133 | 2010 | Jan Reese | 107 | 1987 | | | | |
| Jim Stasz | 157 | 1999 | Jim Green | 133 | 2009 | Hans Holbrook | 106 | 2005 | | | | |
| Bill Hubick | 155 | 2007 | Jim Brighton | 131 | 2005 | Kevin Graff | 105 | 2007 | | | | |
| Joe Hanfman | 153 | 2011 | John Hubbell | 129 | 2009 | Jim Stasz | 104 | 1998 | | | | |
| Jim Green | 153 | 2010 | Bill Hubick | 128 | 2008 | Michael Bowen | 102 | 2010 | | | | |
| Bill Hubick | 152 | 2009 | Jim Stasz | 123 | 2000 | Jim Stasz | 101 | 2007 | | | | |
| Jim Stasz | 150 | 1992 | John Hubbell | 122 | 2011 | Mike Ostrowski | 100 | 2011 | | | | |
| Jim Stasz | 147 | 2012 | Dave Powell | 120 | 2004 | Jim Stasz | 100 | 2003 | | | | |

Queen Anne's County

Birders in Queen Anne's County had a good year in 2012 finding 251 species. There were many good sightings throughout the year, but most of the highlights came in the Fall and Winter months thanks to super storm Sandy and the very impressive irruption of northern finches.

The *Northern Shrike* on Chino Farms continued for a fifth winter on the farm and nearby roads. Rob Ostrowski found a *Eurasian Wigeon* on February 18 at Chesapeake Bay Environmental Center. A *Clay-colored Sparrow* was found for the second winter in a row on the restored grasslands on Chino Farms. While certainly not a rare bird in the county, numbers of breeding *Dickcissels* seem to be on the rise. They made another strong push east this summer, many finding their way to the Eastern Shore and especially to Chino Farms. A record number of 25 (12 males and 13 females) spent the summer in the grasslands. Dickcissels were found at two additional locations in the county; Mark Schilling found a singing male on May 6 along Elevator Road; this location was checked by several other birders during May and eventually three birds were found. Walter Ellison and Nancy Martin found a male on June 7 along Greenville Rd towards the southern end of the county. Six *American White Pelican*, rarely seen this far north in the bay, were found by Maren Gimpel on May 12 from Route 50 on Kent Island. Two male *Sedge Wrens* found their way to Chino Farms this fall with the first being found on August 2 by Dan Small.

Starting off the highlights of the fall was a *Common Gallinule* at Tuckahoe State Park found on September 29 by James Moore and Anna Urciolo. Luckily for them the bird was seen in both QA and Caroline waters. A *Rufous Hummingbird*, a county first, was seen throughout the fall and winter at a private residence. Two notable birds were found in QA waters during and after super storm Sandy: three *Pomarine Jaegers* were seen during the storm and an incredible 70 to 80 *Brant* were seen on October 31 by Bill Hubick, Jim Stasz, Marshall Iliff and Joe Hanfman. The first of only two (unfortunately!) reports of *Evening Grosbeaks* came from Jim Wilson, who had four males and one female type on November 4. Danny Poet was the other only lucky person to have an *Evening Grosbeak* stop by his feeder when one showed up on December 12. *Red Crossbills* (type 3 and 10) and a *White-winged Crossbill* as well as a *Common Redpoll* were seen and recorded on Chino Farms from November 12 through the 21st by Dan Small and Maren Gimpel. Danny Poet and Tom field found a flock of 20 *White-winged Crossbills* on a private farm in QA while participating in the Lower Kent CBC on December 16. A *Ruff* was found by Harry Armistead in a flooded farm field along Damstown road in the southern end of the county on November 27. A great way to round out the year was

Mark Schilling's December 16 find of a female *Tufted Duck* on Kent Narrows at the very same cove where one was found in 2010. It was enjoyed by many observers through the end of the year and was being seen into March of 2013!

In listing, Jim Stasz enjoys a comfortable 10-bird lead in the Life List category at 284. Dan Small still has the top Year List of 229 from 2010.

There are no Big Days in the database for Queen Anne's County.

| | Queen Anne's County Life Lists (320 Max) | | | | | | | | | | | |
|-------------------|--|---------|------------------|-------|---------|----------------|-------|---------|--|--|--|--|
| Name | Total | Updated | Name | Total | Updated | Name | Total | Updated | | | | |
| Jim Stasz | 284 | 2012 | Dave Powell | 222 | 2012 | Glenn Therres | 185 | 1996 | | | | |
| Dan Small | 274 | 2012 | Joe Hanfman | 217 | 2012 | Joel Martin | 182 | 2012 | | | | |
| Maren Gimpel | 265 | 2012 | Jim Green | 216 | 2012 | John Dennehy | 181 | 2012 | | | | |
| Danny Poet | 262 | 2011 | Rick Blom | 214 | 1999 | Rob Ostrowski | 181 | 2012 | | | | |
| Mark Schilling | 259 | 2012 | Dave Palmer | 213 | 2012 | Helen Patton | 177 | 2012 | | | | |
| Kevin Graff | 253 | 2010 | Dan Haas | 213 | 2012 | Michael Bowen | 176 | 2012 | | | | |
| John Hubbell | 249 | 2012 | Harvey Mudd | 213 | 2011 | Mike Ostrowski | 171 | 2012 | | | | |
| Bill Hubick | 247 | 2012 | Stan Arnold | 210 | 2011 | Marion Mudd | 171 | 2011 | | | | |
| Matt Hafner | 246 | 2012 | Edward Boyd | 205 | 2012 | Kathy Calvert | 170 | 2012 | | | | |
| Jim Brighton | 243 | 2012 | Elaine Hendricks | 204 | 2012 | Warren Strobel | 166 | 2012 | | | | |
| Bob Ringler | 237 | 2012 | Ron Gutberlet | 201 | 2012 | Dotty Mumford | 165 | 2006 | | | | |
| Marshall J. Iliff | 233 | 2011 | Walter Ellison | 192 | 2010 | Lynn Davidson | 164 | 1998 | | | | |
| Dave Perry | 228 | 2012 | John Gregoire | 188 | 2005 | David Holmes | 162 | 1994 | | | | |
| Hans Holbrook | 227 | 2009 | Fred Fallon | 185 | 2012 | Steve Sanford | 161 | 2007 | | | | |

| | Queen Anne's County All-time High Year Lists | | | | | | | | | | | |
|-----------------------|--|----------|---------------|-------|----------|----------------|-------|----------|--|--|--|--|
| Name | Total | Achieved | Name | Total | Achieved | Name | Total | Achieved | | | | |
| Dan Small | 229 | 2010 | Danny Poet | 192 | 2003 | Ron Gutberlet | 157 | 2011 | | | | |
| Mark Schilling | 226 | 2010 | Danny Poet | 191 | 2008 | John Hubbell | 154 | 2005 | | | | |
| Mark Schilling | 224 | 2012 | Jim Stasz | 188 | 1999 | Jim Brighton | 154 | 2005 | | | | |
| Maren Gimpel | 221 | 2012 | Jim Stasz | 187 | 2002 | Jim Stasz | 153 | 1992 | | | | |
| Danny Poet | 214 | 2010 | John Hubbell | 186 | 2010 | Jim Green | 153 | 2010 | | | | |
| Dave Perry | 210 | 2003 | Dave Palmer | 178 | 2012 | Jim Stasz | 153 | 2011 | | | | |
| Danny Poet | 206 | 2009 | Danny Poet | 178 | 2000 | Kevin Graff | 153 | 2005 | | | | |
| Danny Poet | 205 | 2004 | Hans Holbrook | 169 | 2004 | Walter Ellison | 153 | 2004 | | | | |
| Danny Poet | 203 | 2011 | Danny Poet | 167 | 1999 | Dave Perry | 152 | 2001 | | | | |
| Maren Gimpel | 202 | 2011 | Bill Hubick | 166 | 2010 | Joe Hanfman | 151 | 2011 | | | | |
| Mark Schilling | 201 | 2011 | Danny Poet | 162 | 1998 | Walter Ellison | 151 | 2003 | | | | |
| Danny Poet | 199 | 2005 | Jim Stasz | 160 | 2012 | Danny Poet | 150 | 1997 | | | | |
| Danny Poet | 198 | 2007 | Jim Brighton | 160 | 2010 | Rob Ostrowski | 149 | 2011 | | | | |
| Danny Poet | 192 | 2006 | Kevin Graff | 158 | 2004 | Bill Hubick | 148 | 2009 | | | | |

Caroline County

Caroline County is generally one of the least birded counties in Maryland. With few resident birders and even fewer birding hotspots, the county is generally overlooked. On occasion, a notable bird such as the late-2011 Black-headed Grosbeak will show up and attract birders from around the state. The landlocked county has only a few areas that attract birders and these are mostly en route to more attractive birding areas of the state or into Delaware. Overall for 2012, there were at least 220 species recorded in the county; 209 species were reported to eBird.

January started strong with rarities including a *Greater White-Fronted Goose* found by David Palmer on January 2, a *Black-headed Gull* found in Denton WWTP on January 9, an overwintering *Dickcissel* found by Joe Hanfman near Ridgely on January 24, and some nice gulls including *Iceland, Glaucous* and *Lesser Black-backed gulls* in the area around Choptank. Choptank is one of the few areas in the county where there is access to open water and it also gives the benefit of seeing gulls flying into both Dorchester and Talbot Counties.

The best bird of 2012 was an immature *White Ibis* found by Lisa and Warren Strobel on August 18 at the Tanyard Marsh along the Choptank River, another hot spot regularly visited by birders on their way to Ocean City. The Ibis stayed around for ten days and was seen and photographed by a large number of observers. Other good birds recorded at Tanyard Marsh included a *Barn Owl* and *King Rail*, heard by Matt Hafner, numerous observations of *Common Gallinules*, a regular breeder there, as well as many species of shorebirds and terns since this is about the only place in the county that has dependable (or any) mudflats.

Spring migration is generally slow in Caroline with few good migratory corridors. The only notable spring migrant was an extended view of a *Swallow-tailed Kite* reported by Kurt Plinke near Denton on April 23. Fall migration, however, can be much more interesting with good warbler fallouts at Adkins Arboretum, regularly birded by Karen and Bill Harris, and Tuckahoe State Park near Ridgely. This was the case in 2012 with a few sightings of *Connecticut Warblers* in September, a *Mourning Warbler* and 19 other species of warblers at Atkins.

One well-kept secret of Caroline County is that it can be a major migratory corridor for **Northern Saw-whet Owls** on the eastern shore. While there was only one e-Bird report for Saw-whets for 2012 (during the Christmas Count), volunteers at Tuckahoe State Park banded over 130 migrating birds from late October into late November. This was a big migration year for Saw-whets throughout eastern North America, so these high numbers will not be expected for another few years. The northern finch invasion was not big in Caroline, but there were a few reports of **White-winged Crossbills**, and **Pine Siskins** were seen throughout the county.

In listing, Jim Stasz's 261 Life List is almost 20 better than any other birder's. Dave Perry's 187 from 2010 is the best Year List reported for Caroline.

There are no Big Days in the database for Caroline County.

| | Caroline County Life Lists (298 Max) | | | | | | | | | | | |
|-------------------|--------------------------------------|---------|-----------------|-------|---------|------------------|-------|---------|--|--|--|--|
| Name | Total | Updated | Name | Total | Updated | Name | Total | Updated | | | | |
| Jim Stasz | 261 | 2012 | Danny Poet | 206 | 2011 | Elaine Hendricks | 166 | 2012 | | | | |
| Marvin Hewitt | 243 | 1996 | Jim Green | 193 | 2012 | Kathy Calvert | 165 | 2012 | | | | |
| Ethel Engle | 240 | 2002 | Stephen Ford | 192 | 2012 | Dan Small | 162 | 2012 | | | | |
| Roberta Fletcher | 239 | 1994 | Harvey Mudd | 191 | 2011 | Marion Mudd | 162 | 2011 | | | | |
| Jim Brighton | 232 | 2012 | Dave Powell | 190 | 2012 | John Gregoire | 161 | 2005 | | | | |
| Matt Hafner | 222 | 2012 | Ron Gutberlet | 188 | 2012 | Rob Ostrowski | 158 | 2012 | | | | |
| Marshall J. Iliff | 222 | 2011 | Stan Arnold | 186 | 2011 | John Dennehy | 156 | 2012 | | | | |
| John Hubbell | 217 | 2012 | Dave Palmer | 178 | 2012 | Steve Sanford | 156 | 2007 | | | | |
| Glen Lovelace | 215 | 2009 | Edward Boyd | 178 | 2012 | George Armistead | 155 | 2003 | | | | |
| Dave Perry | 213 | 2012 | Joe Hanfman | 176 | 2012 | Dave Harvey | 149 | 2007 | | | | |
| Bob Ringler | 211 | 2012 | Rick Blom | 175 | 1999 | Mike Ostrowski | 142 | 2012 | | | | |
| Bill Hubick | 208 | 2012 | Don Meritt | 174 | 1996 | Kevin Graff | 141 | 2010 | | | | |
| Hans Holbrook | 208 | 2009 | Michael O'Brien | 172 | 1999 | Michele Morris | 136 | 1992 | | | | |

| | | Car | oline County All-tir | ne Hig | h Year L | ists | | |
|---------------|-------|----------|----------------------|--------|----------|------------------|-------|----------|
| Name | Total | Achieved | Name | Total | Achieved | Name | Total | Achieved |
| Dave Perry | 187 | 2010 | Bill Hubick | 137 | 2007 | Roberta Fletcher | 119 | 1993 |
| Jim Stasz | 183 | 1999 | Jim Green | 137 | 2009 | John Hubbell | 118 | 2011 |
| Jim Brighton | 179 | 2005 | John Hubbell | 137 | 2005 | Jim Green | 117 | 2010 |
| Jim Stasz | 171 | 2002 | Danny Poet | 136 | 2004 | Jared Satchell | 116 | 2011 |
| Danny Poet | 159 | 2007 | Jim Stasz | 136 | 2008 | Joe Hanfman | 115 | 2011 |
| Jim Brighton | 159 | 2010 | Bill Hubick | 133 | 2011 | Jim Green | 115 | 2011 |
| Bill Hubick | 158 | 2008 | John Hubbell | 133 | 2009 | Edward Boyd | 114 | 2011 |
| Hans Holbrook | 158 | 2005 | Roberta Fletcher | 132 | 1989 | Jim Stasz | 114 | 2005 |
| Dave Perry | 155 | 2000 | Jim Stasz | 131 | 2011 | John Hubbell | 111 | 2007 |
| Dave Palmer | 155 | 2012 | Danny Poet | 130 | 2003 | Ron Gutberlet | 110 | 2010 |
| Hans Holbrook | 153 | 2004 | Ethel Engle | 129 | 1993 | Mike Ostrowski | 109 | 2011 |
| Danny Poet | 151 | 2010 | Jim Stasz | 128 | 2006 | John Hubbell | 108 | 2008 |
| Jim Stasz | 151 | 1992 | Dave Palmer | 126 | 2011 | Jim Stasz | 106 | 1998 |
| Jim Stasz | 150 | 2012 | Jim Green | 126 | 2012 | John Hubbell | 106 | 2010 |
| Dave Perry | 148 | 2004 | Danny Poet | 125 | 2006 | Jim Stasz | 104 | 2003 |
| Jim Stasz | 147 | 2000 | Ron Gutberlet | 125 | 2009 | Hans Holbrook | 103 | 2007 |
| Danny Poet | 146 | 2011 | Ethel Engle | 124 | 1994 | Roberta Fletcher | 102 | 1992 |
| Danny Poet | 146 | 2009 | Jim Green | 124 | 2008 | Stan Arnold | 99 | 2009 |
| Danny Poet | 146 | 2008 | Bill Hubick | 123 | 2010 | John Hubbell | 98 | 2012 |
| Ron Gutberlet | 144 | 2011 | Edward Boyd | 123 | 2012 | Bill Hubick | 92 | 2006 |
| Bill Hubick | 144 | 2009 | Rob Ostrowski | 121 | 2011 | Dave Powell | 91 | 2008 |
| Dave Perry | 142 | 2001 | Jim Stasz | 121 | 2004 | Dave Powell | 90 | 2007 |
| Marvin Hewitt | 141 | 1989 | Stan Arnold | 121 | 2008 | Jim Stasz | 90 | 2009 |
| Danny Poet | 138 | 2005 | Joe Hanfman | 121 | 2012 | | | |

Talbot County

Birding in Talbot County attracted many participants in 2012, reflecting the growing recognition that the county carries quite a few species, if one knows where to look for them. eBird users reported 261 species in the county for the year, and there probably were a few more outside that listing.

Early in the year, an obvious choice for "Bird of the Year" showed up. This was a *Virginia's Warbler* at Pickering Creek, first found January 26 but later confirmed on February 15 by Jim Stasz and Ed Boyd. It stayed around until at least Mar 18. During the stay it was regularly re-found and greatly enjoyed by numerous birders from near and far. The Virginia's Warbler, a first for Maryland, put Pickering Creek onto the birder destination list for the year. With lots of birders on the grounds, *Golden Eagles* were often seen, all of the expected duck species were tallied, many warblers were found and scads of sparrows were present including both nesting and wintering species.

Another great birding site in the county is Poplar Island, and in 2012 many species turned up out there that would not be found elsewhere in Talbot. Highlights were ducks, waders and shorebirds in season. An example of Poplar Island use by late summer birds came on August 28 when a trip for birders to the island turned up 33 *Black-necked Stilts*, 110 *American Avocets*, 4 *Wilson's Phalaropes* and 60 *Black Terns* along with many other species.

During autumn migration many migrants converge on Black Walnut Point, Tilghman Island, to provide a mini-Cape May for local birders. The warbler pinch at that site was what allowed recording of a high percentage of the 32 warbler species that were found in the county in 2012. Throughout the year, Black Walnut Point is recognized as one of the best places in the county for viewing the full range of cormorants, grebes, ducks, geese and other waterfowl that are normally found on the Chesapeake Bay.

Private residences and small local hot spots provided numerous other happy birding experiences. Most county birders shared in the year's visits of *Pine Siskins* and *Red-breasted Nuthatches*. A few residents hosted *Evening Grosbeaks* and *White-winged Crossbills*. The sole county report of *Red Crossbills* came from Peter Kaestner who managed to find seven of them at his brother John's home in Trappe. Possibly the top residential visitor was a *Calliope Hummingbird* that stopped in at the home of Vince and Francine DeSanctis in Tilghman for the period of November 15-20. This was the second year in a row for the county to be graced by the presence of a Calliope Hummer.



Calliope Hummingbird – Tilghman Island Mike Burchett

On Dec 11 a *Barrow's Goldeneye*, another county first, showed up on the Talbot County side of the Choptank River Bridge to

cap off a year of fine birding. This bird was first spotted by Jeff Culler and Joe Hanfman, and it was reliably found at the same site for the remainder of the year.

In listing, Henry Armistead's impressive 295 Life List is tops. In 2012, Dave Palmer and Les Roslund both had impressive years, with Dave topping the previous all-time high of 233 for the county by three birds, while Les tied the record.

There is one Big Day in the database for Talbot County, from May.

| Γotal | Date | Team Members | Playback? | Best Birds | Noteworthy Misses |
|-------|----------|--------------|--------------------|-------------------------------------|-----------------------|
| 110 | 05/12/12 | Dave Palmer | Rails/Owls only | Warbling Vireo, Kentucky Warbler | House Wren, Fish Crow |

| | | 7 | Γalbot County Life | Lists (| 330 Max | x) | | |
|-------------------|-------|---------|--------------------|---------|---------|----------------|-------|---------|
| Name | Total | Updated | Name | Total | Updated | Name | Total | Updated |
| Henry Armistead | 295 | 2012 | Stan Arnold | 227 | 2011 | Michael Bowen | 183 | 2012 |
| Les Roslund | 289 | 2012 | Dave Powell | 222 | 2012 | Dave Perry | 182 | 2012 |
| Dick Kleen | 287 | 1996 | Jared Satchell | 221 | 2011 | Steve Sanford | 181 | 2007 |
| Jim Stasz | 283 | 2012 | Mikey Lutmerding | 219 | 2012 | Jan Reese | 180 | 1989 |
| Don Meritt | 272 | 1996 | Hans Holbrook | 218 | 2009 | Dan Haas | 179 | 2012 |
| Jim Brighton | 268 | 2012 | Dan Small | 216 | 2012 | Phil Davis | 177 | 2012 |
| Stephen Ford | 262 | 2012 | Elaine Hendricks | 216 | 2012 | Fred Fallon | 176 | 2012 |
| Wayne Bell | 262 | 2010 | Kevin Graff | 212 | 2010 | Rob Ostrowski | 176 | 2012 |
| Dave Palmer | 259 | 2012 | Jeff Culler | 209 | 2012 | Edward Boyd | 172 | 2012 |
| Bob Ringler | 256 | 2012 | Kathy Calvert | 204 | 2012 | Walter Ellison | 168 | 2010 |
| Joe Hanfman | 247 | 2012 | Harvey Mudd | 202 | 2011 | Rod Burley | 166 | 2012 |
| John Hubbell | 244 | 2012 | Jan Reese | 202 | 1989 | Mark Schilling | 165 | 2012 |
| Danny Poet | 242 | 2011 | Joel Martin | 201 | 2012 | Mike Ostrowski | 165 | 2012 |
| Matt Hafner | 240 | 2012 | Marcia Balestri | 200 | 2012 | Tom Feild | 164 | 2007 |
| Marshall J. Iliff | 238 | 2011 | Helen Patton | 199 | 2012 | Marion Mudd | 163 | 2011 |
| Bill Hubick | 232 | 2012 | John Dennehy | 196 | 2012 | Rod Burley | 163 | 2010 |
| Jim Green | 231 | 2012 | Michael O'Brien | 192 | 1999 | John Gregoire | 161 | 2005 |
| Ron Gutberlet | 229 | 2012 | Leslie Starr | 189 | 2012 | Lynn Davidson | 160 | 1998 |
| George Armistead | 229 | 2003 | Carol McCollough | 186 | 2012 | Norm Saunders | 160 | 2011 |
| | | | Rick Blom | 186 | 1999 | | | |

| | Talbot County All-time High Year Lists | | | | | | | | | | | |
|----------------|--|----------|-----------------|-------|----------|-----------------|--------|----------|--|--|--|--|
| Name | Total | Achieved | Name | Total | Achieved | Name | Total | Achieved | | | | |
| Dave Palmer | 236 | 2012 | Wayne Bell | 189 | 2002 | Wayne Bell | 170 | 1994 | | | | |
| Les Roslund | 233 | 2012 | Danny Poet | 187 | 2007 | Wayne Bell | 169 | 1997 | | | | |
| Jim Brighton | 233 | 2011 | Danny Poet | 187 | 2004 | Henry Armistead | 168 | 2006 | | | | |
| Les Roslund | 231 | 2011 | Les Roslund | 187 | 2002 | Henry Armistead | 168 | 2005 | | | | |
| Dave Palmer | 230 | 2011 | Henry Armistead | 185 | 2009 | Henry Armistead | 167 | 1998 | | | | |
| Jared Satchell | 219 | 2011 | Wayne Bell | 183 | 2005 | Hans Holbrook | 166 | 2004 | | | | |
| Les Roslund | 212 | 2010 | Wayne Bell | 183 | 2000 | Wayne Bell | 166 | 2009 | | | | |
| Les Roslund | 208 | 2009 | Danny Poet | 181 | 2003 | Jim Brighton | 165 | 2005 | | | | |
| Les Roslund | 208 | 2008 | Wayne Bell | 180 | 2006 | Henry Armistead | 165 | 1999 | | | | |
| Joe Hanfman | 206 | 2012 | Jan Reese | 180 | 1987 | Henry Armistead | 163 | 1992 | | | | |
| Les Roslund | 204 | 2005 | Jim Stasz | 179 | 2012 | Henry Armistead | 161 | 2012 | | | | |
| Jan Reese | 202 | 1989 | Wayne Bell | 179 | 2003 | Jim Stasz | 161 | 1999 | | | | |
| Les Roslund | 201 | 2007 | Wayne Bell | 179 | 2001 | Bill Hubick | 161 | 2008 | | | | |
| Les Roslund | 200 | 2003 | Wayne Bell | 178 | 1999 | Henry Armistead | 161 | 2003 | | | | |
| Jim Stasz | 199 | 2002 | Jim Stasz | 176 | 2011 | Wayne Bell | 161 | 1998 | | | | |
| Wayne Bell | 199 | 2010 | Wayne Bell | 176 | 2008 | Wayne Bell | 160 | 1996 | | | | |
| Danny Poet | 198 | 2011 | Michael O'Brien | 175 | 1990 | Jeff Culler | 159 | 2011 | | | | |
| Ron Gutberlet | 197 | 2011 | Les Roslund | 175 | 2001 | Henry Armistead | 159 | 2008 | | | | |
| Les Roslund | 197 | 2006 | Jim Stasz | 174 | 1992 | Henry Armistead | 159 | 2007 | | | | |
| Danny Poet | 197 | 2005 | Wayne Bell | 174 | 2007 | Joe Hanfman | 158 | 2009 | | | | |
| Les Roslund | 194 | 2004 | Henry Armistead | 174 | 2000 | Wayne Bell | 158 | 1993 | | | | |
| Danny Poet | 191 | 2009 | Henry Armistead | 174 | 1995 | Stan Arnold | 157 | 2008 | | | | |
| Joe Hanfman | 189 | 2011 | Ron Gutberlet | 173 | 2009 | Henry Armistead | 157 | 1997 | | | | |
| Danny Poet | 189 | 2010 | Henry Armistead | 173 | 1993 | Jim Green | 156 | 2008 | | | | |
| Danny Poet | 189 | 2008 | Henry Armistead | 172 | 1996 | Henry Armistead | 156 | 2011 | | | | |
| Wayne Bell | 189 | 2004 | Danny Poet | 170 | 2006 | Henry Armistead | 154 | 1994 | | | | |
| | | | | | | | Page # | 62 | | | | |

Page # 62

Dorchester County

2012 was a great year to bird Dorchester County. According to eBird data, 264 birds were observed in the county for the year. Of the 264 species, a few birds really stand out. The first great bird of 2012 was a continuing **Western Kingbird** at the Hurlock WWTP. Originally found by Jonathon Willey during the last week of 2011, it stuck around for a few days into the new year. Amazingly, this wouldn't be the only Western Kingbird seen in Dorchester in 2012.

The winter months in Dorchester are known for a few specialties like *Golden Eagle, Rough-legged Hawks*, and *Short-eared Owls*. All three of these species were observed regularly throughout the winter with Blackwater NWR being the place to view Golden Eagles, Cedar Creek Road and Shorter's Wharf held Rough-legged Hawks, and Short-eared Owls were viewed in many of the lower county salt marshes. The *American White Pelicans* that have been present at Blackwater NWR since 2006 were once again present through most of the year with most observations (according to eBird) in the cooler months.

Along with warmer weather, spring brought back our breeding birds and one of Dorchester County's rarest breeders is the *Eastern Whip-poor-will*. Once fairly regular in the southern parts of the county, whip-poor-wills are now virtually gone as breeders from the county. The northeastern section of Dorchester still has breeding whips with North Tara Road being one of the better places to hear these nocturnal birds. David Palmer reported the first Eastern Whip-poor-will from North Tara Road on April 28. Another spring specialty in Dorchester is the *Black Rail*. Black Rails have seen a resurgence in the past few years. Driving the southern county salt marshes on still spring nights is the best way to hear their distinctive calls. *Dickcissels*, another uncommon breeding species in Dorchester County, were observed with regularity along Egypt Road.

On June 22, Gordon Dimmig took a photo of a *Wilson's Storm-Petrel* while on a boat in the Chesapeake Bay just north of Taylor's Island. *Yellow-crowned Night-Herons* are the bane of county listers in Dorchester County. Even though they are annual breeders on a few of the bay islands, they are almost non-existent on the mainland. On July 28, John Hubbel and Jim Brighton spooked a juvenile Yellow-crowned Night-Heron out of a ditch in far south Toddville. Luckily, Jared Satchell was able to chase the bird and even obtained photos. Only a couple rarities were observed in August. George Radcliff had his first of two *Olive-sided Flycatchers* on his farm in Lloyds on August 13. He would have another at the same location on September 24. Hurlock WWTP once again came through with a rarity on August 26 with Ed Boyd and Jim Stasz finding a *Wilson's Phalarope* that stayed for the day and allowed a few birders the opportunity for a successful chase.

September 15 might go down as the best birding day of the year in Dorchester County. During the annual fall count George and Harry Armistead found a juvenile dark morph **Swainson's Hawk** that was entering its second year. George got stellar photos that easily documented this stunning bird. Around the same time Jim Brighton found a **Clay-colored Sparrow** in a sunflower field off of Chapel of Ease Road in Vienna. The bird was feeding with large flock of American Goldfinches. Unfortunately, the two rarities were not found again.

Dorchester County's second *Western Kingbird* of the year was found on December 5 by Jeff Culler and Joe Hanfman. They observed the bird feeding along Key Wallace Drive. During the first week of December the unprecedented finch invasion hit. Once again, Jonathon Willey scored with the first sightings of *Red Crossbills* on December 4 along Decoursey Bridge Road. Jonathon would also find the first *White-winged Crossbills* on December 9 in Cambridge. Both species of crossbills would continue to be seen in various places throughout the county up through the new year. One of the last rarities of 2012 were three *Snow Buntings* observed at the Hooper's Island Bridge on December 24 by Chuck Parker and Joette Borzik.

In listing, Henry Armistead comfortably leads the Life List category by 19 birds, and owns 23 of the top 25 Year Lists ever reported for the county! His best year of 244 goes all the way back to 1967(!) and probably will never be approached. There is one March Big Day in the database for Dorchester County.

| Total | Date | Team Members | Playback? | Best Birds | Noteworthy Misses |
|-------|----------|--|-----------|------------|---|
| 113 | 03/12/11 | Jim Green, Bill Hubick, Mike Ostrowski, Rob Ostrowski | No | | Ruby-crowned Kinglet, Gray Catbird, Brown Thrasher, Fox Sparrow |

| | Dorchester County Life Lists (334 Max) | | | | | | | | | | | |
|-------------------|--|---------|------------------|-------|---------|------------------|-------|---------|--|--|--|--|
| Name | Total | Updated | Name | Total | Updated | Name | Total | Updated | | | | |
| Henry Armistead | 309 | 2012 | Dan Small | 229 | 2012 | Larry Bonham | 201 | 1995 | | | | |
| Jim Stasz | 290 | 2012 | Kevin Graff | 229 | 2010 | Marcia Balestri | 200 | 2012 | | | | |
| Jim Brighton | 286 | 2012 | J.B. Churchill | 227 | 2011 | Fred Fallon | 200 | 2012 | | | | |
| Stephen Ford | 267 | 2012 | Harvey Mudd | 220 | 2011 | John Dennehy | 197 | 2012 | | | | |
| Bob Ringler | 267 | 2012 | Rick Blom | 220 | 1999 | Dick Homan | 197 | 2004 | | | | |
| John Hubbell | 266 | 2012 | Mary Ann Todd | 218 | 2012 | Mike Ostrowski | 193 | 2012 | | | | |
| Samuel H. Dyke | 264 | 2012 | Paul O'Brien | 216 | 2012 | Jared Satchell | 193 | 2011 | | | | |
| Hans Holbrook | 259 | 2009 | Rod Burley | 216 | 2012 | Dave Harvey | 192 | 2007 | | | | |
| George Armistead | 257 | 2003 | Helen Patton | 215 | 2012 | Rob Hilton | 191 | 2012 | | | | |
| Bill Hubick | 256 | 2012 | Rob Ostrowski | 214 | 2012 | Steve Sanford | 189 | 2007 | | | | |
| Matt Hafner | 256 | 2012 | Elaine Hendricks | 214 | 2012 | Peter Osenton | 188 | 2012 | | | | |
| Michael O'Brien | 252 | 1999 | Erika Wilson | 214 | 1991 | Jeff Culler | 185 | 2012 | | | | |
| Marshall J. Iliff | 248 | 2011 | Dave Perry | 213 | 2012 | Mikey Lutmerding | 185 | 2011 | | | | |
| Carol Broderick | 246 | 2012 | John Gregoire | 213 | 2005 | Marion Mudd | 185 | 2011 | | | | |
| Jim Green | 246 | 2012 | Mark Hoffman | 212 | 2011 | Clifford Comeau | 185 | 2011 | | | | |
| Joe Hanfman | 240 | 2012 | Norm Saunders | 211 | 2011 | George Jett | 184 | 2012 | | | | |
| Ron Gutberlet | 240 | 2012 | Lynn Davidson | 205 | 1998 | Tom Feild | 180 | 2007 | | | | |
| Stan Arnold | 235 | 2011 | Carol McCollough | 204 | 2012 | Leslie Starr | 179 | 2012 | | | | |
| Don Meritt | 233 | 1996 | Mike Burchett | 204 | 2012 | Dotty Mumford | 179 | 2006 | | | | |
| Don Broderick | 232 | 2003 | Dan Haas | 204 | 2012 | Kye Jenkins | 173 | 2012 | | | | |
| Dave Palmer | 231 | 2012 | Fran Saunders | 204 | 2011 | Joy Peters | 172 | 2009 | | | | |
| Dave Powell | 231 | 2012 | Kathy Calvert | 203 | 2012 | Jim Moore | 170 | 2011 | | | | |
| Mike Walsh | 229 | 2012 | Joel Martin | 201 | 2012 | David Holmes | 169 | 1994 | | | | |
| | | | Edward Boyd | 201 | 2012 | | | | | | | |

| Dorchester County All-time High Year Lists | | | | | | | | | | | |
|--|-------|----------|------------------|-------|----------|------------------|-------|----------|--|--|--|
| Name | Total | Achieved | Name | Total | Achieved | Name | Total | Achieved | | | |
| Henry Armistead | 244 | 1967 | Dave Palmer | 201 | 2012 | John Hubbell | 163 | 2009 | | | |
| Henry Armistead | 223 | 2006 | Jim Stasz | 196 | 2006 | Jim Stasz | 162 | 2012 | | | |
| Henry Armistead | 220 | 2003 | Hans Holbrook | 195 | 2004 | Dave Perry | 162 | 2002 | | | |
| Henry Armistead | 219 | 2007 | Jared Satchell | 193 | 2011 | Dave Perry | 160 | 1999 | | | |
| Henry Armistead | 219 | 2000 | George Armistead | 190 | 1989 | Mike Ostrowski | 159 | 2011 | | | |
| Henry Armistead | 218 | 1992 | Jim Stasz | 187 | 1999 | Dave Perry | 158 | 2001 | | | |
| Henry Armistead | 217 | 2008 | Dave Palmer | 186 | 2011 | Jim Green | 158 | 2007 | | | |
| Henry Armistead | 215 | 1998 | Jim Green | 183 | 2011 | George Armistead | 158 | 1990 | | | |
| Henry Armistead | 215 | 1988 | Ron Gutberlet | 183 | 2009 | Bill Hubick | 157 | 2010 | | | |
| Jim Stasz | 212 | 2002 | John Hubbell | 182 | 2011 | Stan Arnold | 156 | 2005 | | | |
| Henry Armistead | 212 | 2005 | Rob Ostrowski | 177 | 2011 | Jim Stasz | 153 | 1998 | | | |
| Henry Armistead | 212 | 2004 | Ron Gutberlet | 177 | 2011 | Fran Saunders | 153 | 2007 | | | |
| Henry Armistead | 211 | 2009 | Jim Brighton | 177 | 2005 | Jim Green | 152 | 2009 | | | |
| Jim Brighton | 210 | 2010 | Jim Stasz | 176 | 2011 | Dave Powell | 152 | 2004 | | | |
| Henry Armistead | 209 | 1997 | Jim Stasz | 175 | 1992 | Jim Green | 151 | 2008 | | | |
| Henry Armistead | 208 | 2011 | Bill Hubick | 174 | 2009 | Dan Small | 150 | 2010 | | | |
| Henry Armistead | 208 | 1999 | Bill Hubick | 172 | 2006 | Kevin Graff | 149 | 2005 | | | |
| Henry Armistead | 208 | 1996 | Mike Walsh | 170 | 2010 | Joe Hanfman | 148 | 2009 | | | |
| Henry Armistead | 207 | 1995 | Ron Gutberlet | 170 | 2008 | Bill Hubick | 147 | 2011 | | | |
| Henry Armistead | 205 | 2012 | Norm Saunders | 170 | 2007 | Jim Stasz | 147 | 2007 | | | |
| Henry Armistead | 203 | 1993 | Joe Hanfman | 168 | 2011 | Hans Holbrook | 146 | 2005 | | | |
| Henry Armistead | 202 | 2010 | John Hubbell | 167 | 2007 | John Hubbell | 146 | 2006 | | | |
| Henry Armistead | 202 | 1994 | Stan Arnold | 165 | 2001 | Kevin Graff | 146 | 2007 | | | |

Page # 64

Somerset County

Somerset County has a bit of everything except urban and mountain birding. In 2012, the county had at least 228 species of birds within its borders, per eBird.

The marshes of Deal Island WMA and Rumbly Point had nice surprises in 2012. Deal had an *American White Pelican* found by Ron Gutberlet on February 2 and subsequently seen by many, an *Orange-crowned Warbler* found by Jim Stasz on February 5, and a *King Rail* reported by Tom Feild and Geraldine King on March 4. A trip out to Smith Island in May turned up *Purple Sandpipers* and *Ruddy Turnstones*. Jim Stasz had a *Black Rail* at Rumbly Point on April 18, and Dave Yeany had a *Wilson's Phalarope* there on May 16.

Bob Ringler and Kevin Graff found *Black Skimmers* in Chance on the first of May, and Kathy Calvert had one at Rumbly Point in June. September was a good month for migrating warblers along Riley Roberts Road, although Somerset was not one of the Maryland counties that got in on the increased *Connecticut Warbler* action that seemed to evident in 2012. On November 3, Tom Feild reported a *Nelson's Sparrow* at Rumbly Point. *Common Redpolls* visited a feeder in the town of Rumbley and were first reported to eBird by Ron Gutberlet on December 19. Other than the Redpolls, Somerset essentially missed out on the winter finch invasion save for *Purple Finches* and *Pine Siskins* – there were no reports of *Evening Grosbeak* or either *Crossbill* species.

A good trend for the county is that several pairs of *Black-necked Stilts* bred successfully in Deal Island WMA. A bad trend is that *Mute Swans* were seen every month of 2012 within the county.

In listing, Jim Stasz has a whopping 26 bird lead in the Life List category, standing at 290 at the end of 2012. His 1982 Year List total of 245 is probably the highest relative differential between first and second place of any list in this report; the next-closest Year List, also Jim's is 191!

There are no Big Days in the database for Somerset County.

| | Somerset County Life Lists (319 Max) | | | | | | | | | | | |
|-------------------|--------------------------------------|---------|------------------|-------|---------|------------------|-------|---------|--|--|--|--|
| Name | Total | Updated | Name | Total | Updated | Name | Total | Updated | | | | |
| Jim Stasz | 290 | 2012 | Dave Powell | 216 | 2012 | Kevin Graff | 184 | 2010 | | | | |
| Samuel H. Dyke | 264 | 2012 | Edward Boyd | 215 | 2012 | George Jett | 181 | 2012 | | | | |
| Carol Broderick | 262 | 2012 | Charlie Vaughn | 214 | 2000 | Rob Ostrowski | 179 | 2012 | | | | |
| Don Broderick | 254 | 2003 | Dave Perry | 209 | 2012 | Steve Sanford | 176 | 2007 | | | | |
| Jim Brighton | 252 | 2012 | Mark Hoffman | 209 | 2011 | John Dennehy | 175 | 2012 | | | | |
| Marshall J. Iliff | 246 | 2011 | Stan Arnold | 208 | 2011 | Dotty Mumford | 175 | 2006 | | | | |
| John Hubbell | 245 | 2012 | Gail Vaughn | 206 | 2000 | Helen Patton | 173 | 2012 | | | | |
| Mike Walsh | 239 | 2012 | John Gregoire | 204 | 2005 | Marion Mudd | 172 | 2011 | | | | |
| Bill Hubick | 239 | 2012 | Joe Hanfman | 201 | 2012 | Kathy Calvert | 170 | 2012 | | | | |
| Bob Ringler | 235 | 2012 | Jim Green | 201 | 2012 | Joel Martin | 168 | 2012 | | | | |
| Henry Armistead | 232 | 2012 | Lynn Davidson | 201 | 1998 | Jeff Culler | 168 | 2012 | | | | |
| Ron Gutberlet | 230 | 2012 | Carol McCollough | 192 | 2012 | Dave Harvey | 168 | 2007 | | | | |
| Eddie Slaughter | 221 | 2000 | Harvey Mudd | 192 | 2011 | Polly Batchelder | 168 | 1990 | | | | |
| Mikey Lutmerding | 219 | 2011 | Elaine Hendricks | 188 | 2012 | Phil Davis | 167 | 2012 | | | | |
| Matt Hafner | 218 | 2012 | Rick Blom | 186 | 1999 | Mike Ostrowski | 167 | 2012 | | | | |
| Hans Holbrook | 217 | 2009 | J.B. Churchill | 185 | 2011 | Larry Bonham | 161 | 1995 | | | | |

| Somerset County All-time High Year Lists | | | | | | | | | | | |
|--|-------|----------|------------------|-------|----------|------------------|-------|----------|--|--|--|
| Name | Total | Achieved | Name | Total | Achieved | Name | Total | Achieved | | | |
| Jim Stasz | 245 | 1982 | Stan Arnold | 154 | 2005 | Bill Hubick | 137 | 2011 | | | |
| Jim Stasz | 191 | 2002 | Dave Perry | 153 | 1999 | John Hubbell | 137 | 2004 | | | |
| Jim Stasz | 189 | 1999 | Jim Stasz | 152 | 2005 | Dave Powell | 135 | 2008 | | | |
| Ron Gutberlet | 187 | 2012 | Jim Stasz | 151 | 2009 | Jim Green | 133 | 2011 | | | |
| Bill Hubick | 184 | 2009 | Carol McCollough | 150 | 2012 | Stan Arnold | 133 | 2009 | | | |
| Ron Gutberlet | 184 | 2009 | Jim Stasz | 150 | 2007 | Jim Stasz | 129 | 2004 | | | |
| Jim Brighton | 183 | 2010 | Kevin Graff | 150 | 2007 | Jared Satchell | 128 | 2011 | | | |
| Jim Stasz | 179 | 2012 | George Jett | 149 | 1992 | Carol McCollough | 128 | 2007 | | | |
| Mike Walsh | 178 | 2010 | Bill Hubick | 148 | 2010 | Kevin Graff | 126 | 2008 | | | |
| Jim Stasz | 173 | 1992 | Bill Hubick | 148 | 2005 | Bill Hubick | 123 | 2007 | | | |
| Mike Walsh | 172 | 2012 | Mike Walsh | 148 | 2009 | Hans Holbrook | 123 | 2005 | | | |
| John Hubbell | 171 | 2008 | Dave Weesner | 148 | 1990 | Mike Ostrowski | 122 | 2011 | | | |
| Ron Gutberlet | 171 | 2010 | Joe Hanfman | 147 | 2012 | Kevin Graff | 120 | 2009 | | | |
| Jim Stasz | 170 | 2000 | Jim Green | 147 | 2012 | John Hubbell | 120 | 2006 | | | |
| Ron Gutberlet | 169 | 2011 | Hans Holbrook | 145 | 2004 | Jim Stasz | 120 | 2008 | | | |
| Jim Stasz | 168 | 2011 | Bill Hubick | 142 | 2008 | Joe Hanfman | 118 | 2010 | | | |
| John Hubbell | 164 | 2009 | Rob Ostrowski | 141 | 2011 | Carol McCollough | 118 | 2011 | | | |
| Jim Brighton | 161 | 2005 | Joe Hanfman | 140 | 2011 | George Jett | 117 | 1998 | | | |
| Mike Walsh | 157 | 2008 | Stan Arnold | 140 | 2008 | Jim Green | 116 | 2010 | | | |
| Jim Stasz | 156 | 1998 | Jim Green | 139 | 2008 | Carol McCollough | 115 | 2009 | | | |
| Dave Perry | 155 | 2001 | Dave Powell | 139 | 2004 | Elaine Hendricks | 112 | 2012 | | | |
| John Hubbell | 154 | 2012 | Edward Boyd | 137 | 2012 | John Hubbell | 112 | 2010 | | | |

Wicomico County

A few unusual birds were found in Wicomico County during 2012, though missed birds (no *Crossbills*, *Redpolls*, or *Evening Grosbeaks*; no Hurricane Sandy birds) were also part of the story. The total number of bird species reported to eBird in Wicomico County in 2012 was 223, but eBird coverage in the county is notably light. The eBird Top 100 for Wicomico shows that only four residents of the county contributed eBird checklists in 2012. Furthermore, only two observers contributed over 100 checklists (and only one of them was a county resident!). Only 21 observers contributed more than ten checklists during the year. Who knows what other birds passed through Wicomico in 2012? Surely, many go undetected with this level of coverage. Thanks are due to the active county listers and other roving birders for generating much of the eBird data for Wicomico County, and of course to Sam Dyke for his indefatigable study of this region's birdlife.

While Wicomico did not produce any statewide rarities in 2012, two finds - *Wilson's Phalarope* and *Tricolored Heron* - were very exciting at the county level. The Wilson's Phalarope was found by Sam Dyke on August 26 at the Oakwood Turf Farm on Taylor Rd and continued through August 28 (multiple observers, photos). Soon after this, on August 31, a first-year Tricolored Heron was found and photographed by Jeff Culler and Joe Hanfman at the Plantations ponds (many additional observers through September 2). The strangest report in Wicomico this year was of a *Ruffed Grouse* (!) described well by Kim Check and Betty Pitney; they had a brief encounter with the bird during the Salisbury CBC on December 16, generating some lively discussion at the evening's tally. Wicomico has relatively few records of *Clay-colored Sparrow*, but two separate observations occurred this year (Walsh,



Tricolored Heron – Plantations Ponds Ron Gutberlet

Nanticoke WMA on Nutters Neck Rd, October 17; Gutberlet, Brick Kiln Rd, December 16, photos).

Other birds of note in Wicomico in 2012 included a **Ross's Goose** at the Hebron Woods pond (Dyke and Wilbur, November 24-December 5, photos, many observers); one **Common Merganser** (Dyke and Wilbur, Wetipquin Marsh, December 5; later found by Paul Bystrak on Wetipquin Creek near Nanticoke Rd on December 16); one **White-winged Scoter** (Stasz, Roaring Point, March 4); and separate first-year **Iceland Gulls** at the Salisbury Landfill at the beginning (Lutmerding, Stasz, and Boyd, January 7-17, many observers, photos) and end (Dyke, November 28-December 16, many observers) of the year. First-year **Glaucous Gulls** also appeared at the landfill at both ends of the year (Dyke, Burchett, Bangert, February 5; G. Armistead, December 31). On December 31, George Armistead also found a **Nelson's Gull (HERG x GLGU)** and recorded 8 **Lesser Black-backed Gulls** (the eBird high count in Wicomico in 2012) at the landfill.

Despite their common status in Dorchester and Worcester Counties, *Least Terns* are not often reported in Wicomico, so Joe Hanfman's observation of three at Sharptown on June 18 is noteworthy. Jim Stasz and Ed Boyd found a *Warbling Vireo* at Leonardtown Mill Park on August 26, and Bill Hubick was kind enough to find and photograph a *Philadelphia Vireo* in the Gutberlets' yard on September 9! The next day Mike Walsh had a *Philadelphia Vireo* at the Nanticoke WMA. An *Orange-crowned Warbler* was at Waterview on January 7 (Stasz and Boyd). Nesting of *Belted Kingfishers* and *Baltimore Orioles* was confirmed for the Delaware Breeding Bird Atlas in the Wicomico County portion of a "border block" (Gutberlet).

In listing, Sam Dyke has the high Life List at 303, and is the only birder over the 300 mark for the county. He also owns the top seven all-time high Year Lists for the county, with his 2011 mark of 224 at the top of the heap.

There are no Big Days in the database for Wicomico County.

| Wicomico County Life Lists (309 Max) | | | | | | | | | | |
|--------------------------------------|-------|---------|-------------------|-------|---------|----------------|-------|---------|--|--|
| Name | Total | Updated | Name | Total | Updated | Name | Total | Updated | | |
| Samuel H. Dyke | 303 | 2012 | Marshall J. Iliff | 214 | 2011 | Edward Boyd | 172 | 2012 | | |
| Carol Broderick | 296 | 2012 | Hans Holbrook | 212 | 2009 | Rob Ostrowski | 167 | 2012 | | |
| Don Broderick | 291 | 2003 | Jim Green | 205 | 2012 | Dan Small | 166 | 2012 | | |
| Jim Stasz | 270 | 2012 | Ellen Lawler | 203 | 2012 | Mike Ostrowski | 165 | 2012 | | |
| Mike Walsh | 255 | 2012 | Dave Powell | 203 | 2012 | John Gregoire | 164 | 2005 | | |
| Jim Brighton | 253 | 2012 | Rick Blom | 189 | 1999 | Jeff Culler | 161 | 2012 | | |
| Ron Gutberlet | 243 | 2012 | Stan Arnold | 188 | 2011 | Kevin Graff | 159 | 2010 | | |
| John Hubbell | 230 | 2012 | Joe Hanfman | 187 | 2012 | Joel Martin | 158 | 2012 | | |
| Bill Hubick | 226 | 2012 | Harvey Mudd | 179 | 2011 | Marion Mudd | 158 | 2011 | | |
| Charlie Vaughn | 225 | 2000 | Dave Perry | 177 | 2012 | Tom Feild | 158 | 2007 | | |
| Gail Vaughn | 225 | 2000 | Eddie Slaughter | 175 | 2000 | Kathy Calvert | 157 | 2012 | | |
| Matt Hafner | 224 | 2012 | Elaine Hendricks | 174 | 2012 | Rod Burley | 156 | 2012 | | |
| Bob Ringler | 217 | 2012 | Mikey Lutmerding | 173 | 2011 | Norm Saunders | 155 | 2011 | | |

| Wicomico County All-time High Year Lists | | | | | | | | | | |
|--|-------|----------|-----------------|-------|----------|----------------|-------|----------|--|--|
| Name | Total | Achieved | Name | Total | Achieved | Name | Total | Achieved | | |
| Samuel H. Dyke | 224 | 2011 | Carol Broderick | 183 | 2001 | Jim Green | 135 | 2010 | | |
| Samuel H. Dyke | 223 | 2005 | Don Broderick | 183 | 2001 | Dave Weesner | 135 | 1990 | | |
| Samuel H. Dyke | 223 | 2003 | Jim Stasz | 177 | 2002 | Hans Holbrook | 134 | 2005 | | |
| Samuel H. Dyke | 218 | 2004 | Jim Brighton | 176 | 2010 | Jim Green | 133 | 2008 | | |
| Samuel H. Dyke | 216 | 2012 | Jim Stasz | 175 | 2011 | Joe Hanfman | 132 | 2011 | | |
| Samuel H. Dyke | 214 | 2006 | Ron Gutberlet | 175 | 2010 | Rob Ostrowski | 130 | 2011 | | |
| Samuel H. Dyke | 210 | 2009 | Mike Walsh | 170 | 2012 | Jim Green | 129 | 2009 | | |
| Carol Broderick | 210 | 2005 | Ron Gutberlet | 169 | 2008 | Dave Powell | 129 | 2007 | | |
| Don Broderick | 210 | 2005 | Jim Stasz | 164 | 2012 | Jim Stasz | 128 | 2005 | | |
| Samuel H. Dyke | 209 | 2010 | Hans Holbrook | 162 | 2004 | John Hubbell | 126 | 2009 | | |
| Samuel H. Dyke | 208 | 2007 | Mike Walsh | 162 | 2008 | Mike Ostrowski | 126 | 2011 | | |
| Samuel H. Dyke | 208 | 2000 | Mike Walsh | 161 | 2009 | John Hubbell | 126 | 2005 | | |
| Samuel H. Dyke | 207 | 2002 | Jim Stasz | 160 | 1992 | John Hubbell | 125 | 2010 | | |
| Samuel H. Dyke | 207 | 2001 | Bill Hubick | 156 | 2011 | Jared Satchell | 121 | 2011 | | |
| Carol Broderick | 201 | 2004 | Jim Brighton | 152 | 2005 | Bill Hubick | 120 | 2006 | | |
| Don Broderick | 201 | 2004 | Jim Green | 151 | 2011 | Dave Powell | 119 | 2008 | | |
| Carol Broderick | 200 | 2006 | Jim Stasz | 151 | 1999 | Stan Arnold | 118 | 2009 | | |
| Don Broderick | 200 | 2006 | Bill Hubick | 151 | 2008 | Jim Stasz | 118 | 2009 | | |
| Samuel H. Dyke | 200 | 1998 | John Hubbell | 149 | 2008 | Jim Stasz | 118 | 2007 | | |
| Carol Broderick | 199 | 2003 | Bill Hubick | 146 | 2007 | Jim Stasz | 115 | 2004 | | |
| Don Broderick | 199 | 2003 | Mike Walsh | 146 | 2010 | Edward Boyd | 113 | 2011 | | |
| Carol Broderick | 199 | 2002 | Bill Hubick | 145 | 2009 | Jim Stasz | 112 | 1998 | | |
| Don Broderick | 199 | 2002 | Stan Arnold | 145 | 2005 | Hans Holbrook | 109 | 2007 | | |
| Samuel H. Dyke | 198 | 1999 | Joe Hanfman | 143 | 2012 | Jim Green | 108 | 2012 | | |
| Ron Gutberlet | 192 | 2012 | Bill Hubick | 143 | 2010 | Dave Powell | 105 | 2004 | | |
| Ron Gutberlet | 192 | 2009 | John Hubbell | 143 | 2007 | Fran Saunders | 105 | 2007 | | |
| Ron Gutberlet | 189 | 2011 | Jim Stasz | 140 | 2000 | Norm Saunders | 105 | 2007 | | |
| Carol Broderick | 187 | 2000 | Dave Perry | 138 | 2001 | Kevin Graff | 102 | 2007 | | |
| Don Broderick | 187 | 2000 | Edward Boyd | 137 | 2012 | Stan Arnold | 100 | 2008 | | |

Worcester County

The eBird total for the county was a respectable 306 species, with at least one more not in yet (Eurasian Collared-Dove). Although a little distant for the bulk of MD's active birders, Worcester County received great coverage this year, in large part due to Mike Burchett and Besty Bangert taking up residence in Ocean Pines, plus Rob Ostrowski's frequent visits, not to mention the almost weekly cascade of folks from the Western Shore and Salisbury area. The real lynch-pin, however, was Scott Housten (a.k.a. Scotty Astro) and his uncovering of an amazing "new" birding spot – Sunset Park – within walking distance of the Inlet. Neat birds he found at Sunset this past fall included *Clay-colored Sparrow*, *Western Kingbird*, *Black-billed Cuckoo* and *Common Redpoll*!!

Clearly the birding event of the year was the August 25th SeeLife Paulagics trip. The overnighter left Lewes DE and we were just north of the MD-VA border at dawn. The large storm-petrel show was unprecedented for MD waters: *Leach's* (58) and *Band-rumped* (122). Then the roof blew off with a dark phase *Herald Petrel* (first record in "MD waters"), and then multiple *Black-capped Petrels* (final count 5). Two state birds for almost everyone on board! Then *Arctic Tern*. It didn't end there, however, as Ed Boyd came up with a *White-faced Storm-Petrel* on the way home. Some have claimed it was the best MD pelagic ever, and anyone would be hard pressed to disagree. There were also several very good pelagics out of MD on the Morningstar, with the highlights of state-record 112 *Manx Shearwaters* on 3/17 and 1,516 *Dovekies* on February 4.

Stand-out rarities include a *Western Grebe* in Sinepuxent Bay found on November 19 by Sam Dyke and lingering to the 24th to the delight of many, a *Yellow Rail* flushed from the Spartina on the north end of Assateague on November 24 (that then landed in the open sand!!) by Dave Czaplak and MaryAnn Todd (don't feel too sorry for them that they missed the Western Grebe), two *White-winged Doves* (one found May 24 along the Assateague Causeway by Rob Ostrowski, and a second near the West OC Pond on November 15 by Scott Housten), two *Sandhill Crane* records - a flock of four at Vaughn/North on May 12 (Jo Lutmerding), and a single fly-by at Assateague/Bayside Point on October 8 (Hafner, Housten) - and Worcester got its share of the winter finch invasion – county birds for many.

Other popular birds were two cooperative *Hudsonian Godwits* on Skimmer Island on August 27 thru September 1 by Burchett and Bangert, and an equally cooperative *Wilson's Phalarope* found by Jim Stasz and Ed Boyd at the Murray Sod Farms on August 26. Both have been hard to come by in Worcester in recent years.

Notable misses (per eBird) include Greater White-fronted Goose, Mute Swan, King Eider, Common Merganser (though frequently misreported in the county), Red-necked Grebe, Golden Eagle, American Avocet, Baird's Sandpiper, Ruff, Black-headed Gull, Franklin's Gull, Bridled Tern, Roseate Tern, Yellow-bellied Flycatcher, Northern Shrike, Lapland Longspur, Golden-winged Warbler, Connecticut Warbler, Morning Warbler, and American Tree Sparrow. Sometime what is not seen is as interesting as what is seen.

In listing, Mark Hoffman's 361 leads in the Life List category, while his 303 Year List total from 1994 is the only one that exceeds the magical 300 mark.

There are two Big Days in the database for Worcester County – one in May and one in January. The May Big Day is the highest single-county Big Day in the database.

| Total | Date | Team Members | Playback? | Best Birds | Noteworthy Misses |
|-------|----------|---|------------------|---|--|
| 158 | 05/14/11 | Matt Hafner, Bill Hubick, Jim Brighton, Mikey Lutmerding | No | American Bittern, Warbling Vireo | Eastern Screech-Owl, American Woodcock, Belted Kingfisher |
| 75 | 01/13/13 | Tim Carney | Yes - minimal | NORTHERN SAW-WHET OWL, RED CROSSBILL type 3; Brant, Long-tailed Duck, Purple Sandpiper, others | Harlequin Duck, Common Eider, Northern Gannet; Red- bellied Woodpecker, Fish Crow, House Sparrow. |

| Worcester County Life Lists (395 Max) | | | | | | | | | | | |
|---------------------------------------|-------|---------|------------------|-------|---------|-------------------|-------|---------|--|--|--|
| Name | Total | Updated | Name | Total | Updated | Name | Total | Updated | | | |
| Mark Hoffman | 361 | 2012 | Rob Ostrowski | 292 | 2012 | Kathy Calvert | 236 | 2012 | | | |
| Jim Stasz | 358 | 2012 | Joe Hanfman | 291 | 2012 | Dotty Mumford | 236 | 2006 | | | |
| Samuel H. Dyke | 355 | 2012 | Dan Small | 289 | 2012 | Jeff Shenot | 236 | 2011 | | | |
| Jim Brighton | 336 | 2012 | Kathy Fleming | 285 | 2012 | Jim Moore | 235 | 2011 | | | |
| Michael O'Brien | 336 | 1999 | Henry Armistead | 282 | 2012 | Peter Osenton | 230 | 2012 | | | |
| Paul O'Brien | 335 | 2012 | Mike Ostrowski | 279 | 2012 | David Kidwell | 229 | 2012 | | | |
| Matt Hafner | 334 | 2012 | Eddie Slaughter | 277 | 2000 | Helen Patton | 229 | 2012 | | | |
| Mary Ann Todd | 331 | 2012 | John Gregoire | 275 | 2005 | Fred Fallon | 227 | 2012 | | | |
| Edward Boyd | 327 | 2012 | Lynn Davidson | 274 | 1998 | Joe Turner | 227 | 2011 | | | |
| Bill Hubick | 323 | 2012 | Jared Fisher | 271 | 2012 | Warren Strobel | 223 | 2012 | | | |
| Mike Burchett | 322 | 2012 | Jane Coskren | 270 | 2008 | Jeff Culler | 223 | 2012 | | | |
| John Hubbell | 320 | 2012 | Gail Vaughn | 269 | 2000 | Elliot Kirschbaum | 220 | 2007 | | | |
| Marshall J. Iliff | 320 | 2011 | Charlie Vaughn | 268 | 2000 | Burton Alexander | 215 | 2000 | | | |
| Kevin Graff | 318 | 2011 | Marcia Balestri | 265 | 2012 | Steve Sanford | 213 | 2007 | | | |
| Mike Walsh | 317 | 2012 | David Holmes | 261 | 1994 | Michael Bowen | 212 | 2012 | | | |
| Rick Blom | 317 | 1999 | Ottavio Janni | 260 | 2001 | Dave Perry | 212 | 2012 | | | |
| Bob Ringler | 313 | 2012 | Dan Haas | 256 | 2012 | Nico Sarbanes | 211 | 2009 | | | |
| Mikey Lutmerding | 312 | 2011 | John Dennehy | 254 | 2012 | Jared Satchell | 209 | 2011 | | | |
| Ron Gutberlet | 311 | 2012 | Don Meritt | 253 | 1996 | Rod Burley | 206 | 2012 | | | |
| Dave Powell | 307 | 2012 | Leslie Starr | 250 | 2012 | Dave Palmer | 206 | 2012 | | | |
| Norm Saunders | 305 | 2011 | George Armistead | 249 | 2003 | Walter Ellison | 206 | 2010 | | | |
| Hans Holbrook | 303 | 2009 | Joel Martin | 246 | 2012 | Greg Miller | 206 | 2000 | | | |
| George Jett | 300 | 2012 | Tom Feild | 246 | 2007 | Michael Bowen | 206 | 2010 | | | |
| Fran Saunders | 298 | 2011 | Larry Bonham | 246 | 1995 | Steve Collins | 203 | 2012 | | | |
| Stan Arnold | 296 | 2011 | Elaine Hendricks | 244 | 2012 | Kye Jenkins | 200 | 2012 | | | |
| J.B Churchill | 295 | 2012 | Harvey Mudd | 243 | 2011 | Chuck Stirrat | 200 | 2012 | | | |
| Jim Green | 294 | 2012 | Dave Harvey | 241 | 2007 | Sue Hamilton | 200 | 2003 | | | |
| Betsy Bangert | 293 | 2012 | Phil Davis | 236 | 2012 | Joy Bowen | 199 | 2010 | | | |

| Worcester County All-time High Year Lists | | | | | | | | | | |
|---|-------|----------|---------------|-------|----------|----------------|-------|----------|--|--|
| Name | Total | Achieved | Name | Total | Achieved | Name | Total | Achieved | | |
| Mark Hoffman | 303 | 1994 | Ron Gutberlet | 259 | 2011 | Rob Ostrowski | 240 | 2010 | | |
| Mark Hoffman | 300 | 1992 | Bill Hubick | 259 | 2011 | Matt Hafner | 240 | 2011 | | |
| Michael O'Brien | 298 | 1994 | Mark Hoffman | 259 | 2011 | Jim Stasz | 239 | 2004 | | |
| Michael O'Brien | 295 | 1995 | Bill Hubick | 258 | 2009 | George Jett | 239 | 1992 | | |
| Mike Burchett | 287 | 2012 | Jim Stasz | 256 | 2009 | Stan Arnold | 238 | 2009 | | |
| Dave Czaplak | 285 | 1994 | Rob Ostrowski | 255 | 2011 | Jared Fisher | 237 | 2012 | | |
| Michael O'Brien | 284 | 1991 | Dan Small | 255 | 2010 | Mike Ostrowski | 237 | 2011 | | |
| Betsy Bangert | 282 | 2012 | Hans Holbrook | 250 | 2004 | Mike Ostrowski | 237 | 2010 | | |
| Matt Hafner | 281 | 2003 | Jim Stasz | 249 | 1999 | Fran Saunders | 237 | 2004 | | |
| Jim Brighton | 273 | 2010 | Jim Stasz | 249 | 2003 | Jim Stasz | 234 | 2002 | | |
| Bill Hubick | 272 | 2010 | Ron Gutberlet | 247 | 2012 | Ron Gutberlet | 230 | 2008 | | |
| Jim Stasz | 269 | 2000 | Ron Gutberlet | 246 | 2010 | Mike Walsh | 228 | 2010 | | |
| Jim Stasz | 264 | 2011 | Kevin Graff | 245 | 2009 | Norm Saunders | 227 | 2005 | | |
| Mark Hoffman | 264 | 1991 | Mark Hoffman | 245 | 1995 | Mike Walsh | 226 | 2012 | | |
| Ron Gutberlet | 263 | 2009 | John Hubbell | 244 | 2010 | Mike Walsh | 224 | 2009 | | |
| Jane Coskren | 263 | 1994 | Jim Stasz | 244 | 2007 | Edward Boyd | 223 | 2012 | | |
| Jim Stasz | 262 | 2012 | Norm Saunders | 241 | 2004 | Bill Hubick | 223 | 2012 | | |
| Mark Hoffman | 260 | 2007 | Rob Ostrowski | 240 | 2012 | Mary Ann Todd | 223 | 1995 | | |
| Mark Hoffman | 260 | 1993 | John Hubbell | 240 | 2009 | Jim Stasz | 222 | 2008 | | |

District of Columbia

The District of Columbia continued to see increased interest from birders as a bunch of "new" birders discovered the fun in urban DC birding. At the end of 2012, 100+ DC birders recorded the second highest eBird tally in history with 228 species, and with 15 birders passing the 100 species bar and six birders over 150 species!

2012 started off slow with waterfowl diversity okay, but numbers were rather disappointing. Winter finch and irruptive species were pretty much absent – including a complete absence of *Red-breasted Nuthatches* and *Purple Finches*. Owl sightings were limited to a *Great Horned Owl*. That changed as spring brought more *Barred Owl* sightings including a nesting family at eye-level at the Rock Creek equestrian field!

Spring also brought what most felt was a rather weak warbler migration, but several days were hot and provided nice 12-18 warbler species mornings. Spring highlights included *Cerulean Warblers*, *Golden Eagle*, *Upland Sandpiper*, and *Chuck-wills-widow*. The summer had a number of fun species including breeding *Cliff Swallows*, *Brown Pelican*, *Yellow-breasted Chat* and *Willow Flycatchers*.

Fall 2012 treated DC to an average migration with warbler numbers and diversity surpassing spring migration. Connecticut Warbler was found at Rock Creek by Wallace Kornack on September 19. Other Fall highlights (augmented by Hurricane Sandy) included Henslow's Sparrow and Sedge Wren (Scott Loss at Kenilworth Gardens, both on October 21!), Brant, Scoters, Short-eared Owl, and Dunlin. Late Fall and early winter saw healthier waterfowl movements along with good numbers of Red-breasted Nuthatches, Pine Siskins, and the first time in many years that Red Crossbills and White-winged Crossbills were seen in the District. Chris Tonra reported Reds at the National Arboretum on December 10, while Hugh McGuinness found White-wingeds on the second-to-last day of the year (December 31) at 48th Street NW. No Evening Grosbeaks or Common Redpolls were observed in the District in 2012.

In listing, Paul Pisano's Life List of 280 is tops, but Dave Czaplak's 240 Year List from 1983 still leads in the Year List category.

There are no Big Days in the database for the District of Columbia.

| | District of Columbia Life Lists (330 Max) | | | | | | | | | | |
|-----------------|---|---------|-----------------|-------|---------|------------------|-------|---------|--|--|--|
| Name | Total | Updated | Name | Total | Updated | Name | Total | Updated | | | |
| Paul Pisano | 280 | 2012 | Mary Ann Todd | 232 | 2011 | John Beetham | 200 | 2007 | | | |
| Rob Hilton | 275 | 2012 | Jason Berry | 232 | 2012 | Michael Jennison | 189 | 2006 | | | |
| Ottavio Janni | 262 | 2001 | Byron Swift | 231 | 2010 | Fred Fallon | 182 | 2012 | | | |
| Gail Mackiernan | 256 | 2012 | John Hubbell | 229 | 2012 | Tony White | 179 | 1994 | | | |
| Barry Cooper | 252 | 2011 | Gary Allport | 225 | 2008 | Joy Bowen | 174 | 2010 | | | |
| Michael Bowen | 246 | 2012 | Jason Berry | 220 | 2011 | Norm Saunders | 166 | 2011 | | | |
| Lisa Shannon | 241 | 2012 | Greg Butcher | 206 | 2012 | Fran Saunders | 166 | 2011 | | | |
| John Gregoire | 238 | 2005 | Clifford Comeau | 201 | 2011 | Bob Ringler | 158 | 2011 | | | |

| District of Columbia All-time High Year Lists | | | | | | | | |
|---|-------|----------|---------------|-------|----------|---------------|-------|----------|
| Name | Total | Achieved | Name | Total | Achieved | Name | Total | Achieved |
| Dave Czaplak | 240 | 1983 | Paul Pisano | 184 | 2012 | John Hubbell | 157 | 2004 |
| Dave Czaplak | 236 | 1982 | John Hubbell | 183 | 2002 | Rob Hilton | 155 | 2007 |
| Dave Czaplak | 224 | 1988 | Rob Hilton | 182 | 1990 | Rob Hilton | 155 | 2006 |
| Jason Berry | 218 | 2011 | Gary Allport | 181 | 2007 | Michael Bowen | 154 | 2005 |
| Ottavio Janni | 217 | 1993 | Paul Pisano | 181 | 2004 | Michael Bowen | 151 | 2000 |
| Dave Czaplak | 217 | 1989 | John Hubbell | 180 | 2003 | John Beetham | 149 | 2007 |
| Dave Czaplak | 215 | 1987 | Paul Pisano | 179 | 2007 | Michael Bowen | 148 | 2012 |
| Gary Allport | 214 | 2008 | Rob Hilton | 178 | 2003 | Michael Bowen | 147 | 2010 |
| Dave Czaplak | 211 | 1991 | Paul Pisano | 177 | 2010 | Michael Bowen | 146 | 2006 |
| Dave Czaplak | 211 | 1986 | Michael Bowen | 176 | 2001 | Michael Bowen | 143 | 2007 |
| Paul Pisano | 210 | 2008 | Ottavio Janni | 175 | 1991 | John Beetham | 143 | 2005 |
| Dave Czaplak | 210 | 1993 | John Beetham | 172 | 2004 | Rob Hilton | 141 | 2005 |
| Dave Czaplak | 209 | 1990 | Rob Hilton | 172 | 2004 | Michael Bowen | 140 | 2011 |
| Ottavio Janni | 206 | 1992 | Byron Swift | 170 | 1982 | Michael Bowen | 139 | 2003 |
| Paul Pisano | 203 | 2011 | John Beetham | 168 | 2006 | Michael Bowen | 138 | 1998 |
| Paul Pisano | 202 | 2003 | Rob Hilton | 168 | 2002 | Michael Bowen | 137 | 2009 |
| John Gregoire | 201 | 1986 | Michael Bowen | 167 | 2008 | Greg Butcher | 136 | 2009 |
| Paul Pisano | 198 | 2006 | Ottavio Janni | 165 | 1989 | Rob Hilton | 135 | 2000 |
| Dave Czaplak | 198 | 1992 | Byron Swift | 164 | 1983 | Michael Bowen | 135 | 1999 |
| Paul Pisano | 197 | 2000 | Rob Hilton | 162 | 1991 | John Hubbell | 130 | 2005 |
| Ottavio Janni | 194 | 1991 | Michael Bowen | 161 | 2004 | Dave Perry | 123 | 2002 |
| Jason Berry | 192 | 2012 | Rob Hilton | 160 | 2001 | Bob Ringler | 123 | 2004 |
| Dave Czaplak | 192 | 1994 | Byron Swift | 159 | 1984 | Rob Ostrowski | 122 | 2012 |
| Paul Pisano | 190 | 2009 | Greg Butcher | 158 | 2008 | Greg Butcher | 119 | 2011 |
| Paul Pisano | 189 | 2002 | Greg Butcher | 158 | 2007 | Joy Bowen | 114 | 2008 |
| Paul Pisano | 186 | 2005 | Michael Bowen | 158 | 2002 | Rob Hilton | 105 | 1992 |

| Major Regions - Life Lists | | | | | | | | | | | | |
|----------------------------|-------|--------------------|-------|--|--|--|--|--|--|--|--|--|
| Eastern Shor | е | Western Shor | e | | | | | | | | | |
| Name | Total | Name | Total | | | | | | | | | |
| Jim Stasz | 391 | Jim Stasz | 398 | | | | | | | | | |
| Samuel H. Dyke | 377 | Mark Hoffman | 358 | | | | | | | | | |
| Mark Hoffman | 376 | Matt Hafner | 348 | | | | | | | | | |
| Matt Hafner | 360 | Bill Hubick | 345 | | | | | | | | | |
| Jim Brighton | 357 | Joe Hanfman | 341 | | | | | | | | | |
| Bill Hubick | 353 | Patty Craig | 339 | | | | | | | | | |
| John Hubbell | 351 | John Hubbell | 337 | | | | | | | | | |
| Mike Burchett | 350 | Mikey Lutmerding | 332 | | | | | | | | | |
| Marshall J. Iliff | 345 | Marshall J. Iliff | 328 | | | | | | | | | |
| Ron Gutberlet | 341 | Dan Haas | 327 | | | | | | | | | |
| Joe Hanfman | 340 | Jim Brighton | 326 | | | | | | | | | |
| Mikey Lutmerding | 336 | Mike Burchett | 325 | | | | | | | | | |
| Dave Powell | 334 | Dave Powell | 325 | | | | | | | | | |
| Dan Small | 330 | Fred Fallon | 323 | | | | | | | | | |
| Edward Boyd | 326 | Edward Boyd | 316 | | | | | | | | | |
| Betsy Bangert | 321 | Chuck Stirrat | 309 | | | | | | | | | |
| Rob Ostrowski | 320 | Rob Ostrowski | 307 | | | | | | | | | |
| Dan Haas | 319 | Keith Eric Costley | 303 | | | | | | | | | |
| Dave Palmer | 312 | Ron Gutberlet | 301 | | | | | | | | | |
| Mike Ostrowski | 304 | Mike Ostrowski | 290 | | | | | | | | | |
| Jared Fisher | 297 | Jared Fisher | 288 | | | | | | | | | |
| Mark Schilling | 294 | Betsy Bangert | 283 | | | | | | | | | |
| Fred Fallon | 290 | Russ Ruffing | 270 | | | | | | | | | |
| Sean McCandless | 287 | Tim Carney | 268 | | | | | | | | | |
| Jared Satchell | 267 | Steve Collins | 261 | | | | | | | | | |
| David Kidwell | 260 | David Kidwell | 251 | | | | | | | | | |
| Chuck Stirrat | 248 | Dan Small | 232 | | | | | | | | | |
| Steve Collins | 236 | Sean McCandless | 232 | | | | | | | | | |
| Patty Craig | 236 | Derek Hudgins | 226 | | | | | | | | | |
| Russ Ruffing | 206 | Derek Richardson | 218 | | | | | | | | | |
| Tim Carney | 199 | Jim Nelson | 213 | | | | | | | | | |
| Keith Eric Costley | 178 | Jared Satchell | 205 | | | | | | | | | |

There are five Big Days in the database for the Eastern Shore, and none for the Western Shore.

| Region | Total | Date | Team Members | Playback? | Best Birds | Noteworthy Misses |
|---------------|-------|---|---|------------|---|---|
| Eastern Shore | 157 | 08/27/06 | Matt Hafner, Jim Brighton, Bill Hubick, Mike Parr | Yes | Brant, Merlin | Clapper Rail |
| Eastern Shore | 152 | 08/25/01 | Marshall Iliff, Matt Hafner, Todd Day, Andrew Gilbert | Yes | Black Rail, Lark Sparrow | Eastern Meadowlark |
| Eastern Shore | 138 | 01/08/00 | Marshall Iliff, Matt Hafner, Jim Stasz, George Armistead | Yes | Harris's Sparrow, Clay-colored Sparrow, Black-legged Kittiwake, Semipalmated Plover, Glossy Ibis | Cedar Waxwing, Black Scoter, Red-shouldered Hawk |
| Eastern Shore | 123 | 05/05/12 | Dave Palmer | No | | American Black Duck, Black Vulture, House Finch, Baltimore oriole |
| Eastern Shore | 92 | 01/07/13 Matt Hafner, Matt Anthony or Josh Emm? | | Rails Only | Nashville Warbler, Palm Warbler, Red Crossbills | White-breasted Nuthatch, Ruddy Turnstone, American Robin, Owls, Woodpeckers |

| Mary | /land/l | nly (last five years) | | | | | | |
|-------------------|---------|-----------------------|--------------------|-------|---------|--------------------|-------|---------|
| Name | Total | Updated | Name | Total | Updated | Name | Total | Updated |
| Henry Armistead | 271 | 2012 | Danny Poet | 136 | 2011 | Harvey Mudd | 103 | 2011 |
| Jeff Shenot | 237 | 2012 | Dave Webb | 135 | 2010 | Carol McCollough | 102 | 2012 |
| Jim Stasz | 224 | 2012 | Andy Wilson | 130 | 2012 | Ron Gutberlet | 101 | 2012 |
| Marshall J. Iliff | 220 | 2011 | J. Tyler Bell | 129 | 2012 | Duvall Sollers | 99 | 2012 |
| Patty Craig | 217 | 2012 | Jane Kostenko | 129 | 2012 | Joy Bowen | 93 | 2010 |
| Dennis Kirkwood | 201 | 2012 | Matt Hafner | 129 | 2012 | Michael Bowen | 93 | 2010 |
| Les Roslund | 190 | 2012 | Fred Fallon | 127 | 2012 | Elaine Hendricks | 90 | 2012 |
| Bonnie Ott | 180 | 2011 | Stephen Ford | 126 | 2012 | Tim Carney | 88 | 2012 |
| Wayne Bell | 171 | 2010 | Chuck Stirrat | 126 | 2012 | Joy Peters | 87 | 2009 |
| Rod Burley | 168 | 2012 | Andrew Wilson | 126 | 2011 | Diane Ford | 80 | 2010 |
| Samuel H. Dyke | 167 | 2011 | Jane Fallon | 124 | 2012 | Allen Lewis | 76 | 2012 |
| Carol Broderick | 167 | 2011 | J.B Churchill | 122 | 2012 | John Hubbell | 76 | 2012 |
| George Jett | 166 | 2012 | Joe Hanfman | 121 | 2012 | Warren Strobel | 75 | 2011 |
| Mark Schilling | 165 | 2012 | Kye Jenkins | 120 | 2012 | Leo Weigant | 74 | 2012 |
| Paul O'Brien | 164 | 2012 | Lou Nielsen | 119 | 2012 | Tomas Dahlen | 74 | 2012 |
| Walter Ellison | 164 | 2010 | Kurt R. Schwarz | 119 | 2012 | Derek Hudgins | 74 | 2012 |
| Sean McCandless | 163 | 2012 | Derek Richardson | 118 | 2012 | Jared Satchell | 74 | 2011 |
| Kyle Rambo | 156 | 2008 | Clifford Comeau | 116 | 2011 | Winger West | 74 | 2010 |
| Dan Haas | 155 | 2012 | Jim Nelson | 115 | 2012 | Ross Geredien | 73 | 2012 |
| Bill Hubick | 153 | 2012 | Norm Saunders | 115 | 2011 | Evelyn Ralston | 69 | 2011 |
| Russ Ruffing | 152 | 2012 | Fran Saunders | 115 | 2011 | Michael O'Sullivan | 67 | 2012 |
| Mikey Lutmerding | 149 | 2012 | Dan Small | 115 | 2010 | Rob Hilton | 62 | 2012 |
| Stan Arnold | 148 | 2011 | Phil Davis | 113 | 2012 | David Gersten | 60 | 2008 |
| Marcia Balestri | 144 | 2012 | Keith Eric Costley | 112 | 2012 | Saundra Byrd | 60 | 2012 |
| Parke John | 144 | 2008 | Byron Swift | 112 | 2010 | Hans Holbrook | 59 | 2009 |
| Don Simonson | 140 | 2012 | Andy Martin | 111 | 2011 | Helen Patton | 52 | 2011 |
| Jon Corcoran | 140 | 2012 | Barbara Gearhart | 110 | 2009 | Howard Patterson | 51 | 2012 |
| Jo Solem | 140 | 2010 | Ellen Lawler | 109 | 2012 | Ed Carlson | 51 | 2009 |
| Peter Osenton | 139 | 2012 | Bob Ringler | 107 | 2012 | | | |

| Yard Life Lists, by County | | | | | | | | | |
|----------------------------|------------------|-------|---------|--|--|--|--|--|--|
| Name | County | Total | Updated | | | | | | |
| J.B Churchill | Allegany | 122 | 2012 | | | | | | |
| Marshall J. Iliff | Anne Arundel | 220 | 2011 | | | | | | |
| Dan Haas | Anne Arundel | 155 | 2012 | | | | | | |
| Bill Hubick | Anne Arundel | 153 | 2012 | | | | | | |
| Stan Arnold | Anne Arundel | 148 | 2011 | | | | | | |
| Peter Osenton | Anne Arundel | 139 | 2012 | | | | | | |
| Phil Davis | Anne Arundel | 113 | 2012 | | | | | | |
| Warren Strobel | Anne Arundel | 75 | 2011 | | | | | | |
| Leo Weigant | Anne Arundel | 74 | 2012 | | | | | | |
| Winger West | Anne Arundel | 74 | 2010 | | | | | | |
| Ross Geredien | Anne Arundel | 73 | 2012 | | | | | | |
| Ed Carlson | Anne Arundel | 51 | 2009 | | | | | | |
| Jon Corcoran | Baltimore | 140 | 2012 | | | | | | |
| Kye Jenkins | Baltimore | 120 | 2012 | | | | | | |
| Lou Nielsen | Baltimore | 119 | 2012 | | | | | | |
| Keith Eric Costley | Baltimore | 112 | 2012 | | | | | | |
| Duvall Sollers | Baltimore | 99 | 2012 | | | | | | |
| Tim Carney | Baltimore | 88 | 2012 | | | | | | |
| Tomas Dahlen | Baltimore | 74 | 2012 | | | | | | |
| Derek Hudgins | Baltimore | 74 | 2012 | | | | | | |
| Saundra Byrd | Baltimore | 60 | 2012 | | | | | | |
| Jim Stasz | Calvert | 224 | 2012 | | | | | | |
| Fred Fallon | Calvert | 127 | 2012 | | | | | | |
| Jane Fallon | Calvert | 124 | 2012 | | | | | | |
| Bob Ringler | Carroll | 107 | 2012 | | | | | | |
| Sean McCandless | Cecil | 163 | 2012 | | | | | | |
| Parke John | Cecil | 144 | 2008 | | | | | | |
| George Jett | Charles | 166 | 2012 | | | | | | |
| Byron Swift | District of Col. | 112 | 2010 | | | | | | |
| John Hubbell | District of Col. | 76 | 2012 | | | | | | |
| Norm Saunders | Dorchester | 115 | 2011 | | | | | | |
| Fran Saunders | Dorchester | 115 | 2011 | | | | | | |
| Marcia Balestri | Frederick | 144 | 2012 | | | | | | |
| Andy Wilson | Frederick | 130 | 2012 | | | | | | |
| Barbara Gearhart | Frederick | 110 | 2009 | | | | | | |
| Dennis Kirkwood | Harford | 201 | 2012 | | | | | | |
| Dave Webb | Harford | 135 | 2010 | | | | | | |
| Matt Hafner | Harford | 129 | 2012 | | | | | | |

| Yard Life Lists, by County | | | | | | | | | | |
|----------------------------|-----------------|-------|---------|--|--|--|--|--|--|--|
| Name | County | Total | Updated | | | | | | | |
| Bonnie Ott | Howard | 180 | 2011 | | | | | | | |
| Russ Ruffing | Howard | 152 | 2012 | | | | | | | |
| Jo Solem | Howard | 140 | 2010 | | | | | | | |
| Chuck Stirrat | Howard | 126 | 2012 | | | | | | | |
| Joe Hanfman | Howard | 121 | 2012 | | | | | | | |
| Kurt R. Schwarz | Howard | 119 | 2012 | | | | | | | |
| Allen Lewis | Howard | 76 | 2012 | | | | | | | |
| Michael O'Sullivan | Howard | 67 | 2012 | | | | | | | |
| Howard Patterson | Howard | 51 | 2012 | | | | | | | |
| Walter Ellison | Kent | 164 | 2010 | | | | | | | |
| Paul O'Brien | Montgomery | 164 | 2012 | | | | | | | |
| Don Simonson | Montgomery | 140 | 2012 | | | | | | | |
| Jim Nelson | Montgomery | 115 | 2012 | | | | | | | |
| Andy Martin | Montgomery | 111 | 2011 | | | | | | | |
| Harvey Mudd | Montgomery | 103 | 2011 | | | | | | | |
| Rob Hilton | Montgomery | 62 | 2012 | | | | | | | |
| Helen Patton | Montgomery | 52 | 2011 | | | | | | | |
| Jeff Shenot | Prince George's | 237 | 2012 | | | | | | | |
| Rod Burley | Prince George's | 168 | 2012 | | | | | | | |
| Mikey Lutmerding | Prince George's | 149 | 2012 | | | | | | | |
| Derek Richardson | Prince George's | 118 | 2012 | | | | | | | |
| Clifford Comeau | Prince George's | 116 | 2011 | | | | | | | |
| Elaine Hendricks | Prince George's | 90 | 2012 | | | | | | | |
| Mark Schilling | Queen Anne's | 165 | 2012 | | | | | | | |
| Danny Poet | Queen Anne's | 136 | 2011 | | | | | | | |
| Dan Small | Queen Anne's | 115 | 2010 | | | | | | | |
| Patty Craig | St. Mary's | 217 | 2012 | | | | | | | |
| Kyle Rambo | St. Mary's | 156 | 2008 | | | | | | | |
| J. Tyler Bell | St. Mary's | 129 | 2012 | | | | | | | |
| Jane Kostenko | St. Mary's | 129 | 2012 | | | | | | | |
| Henry Armistead | Talbot | 271 | 2012 | | | | | | | |
| Les Roslund | Talbot | 190 | 2012 | | | | | | | |
| Wayne Bell | Talbot | 171 | 2010 | | | | | | | |
| Stephen Ford | Talbot | 126 | 2012 | | | | | | | |
| Carol McCollough | Talbot | 102 | 2012 | | | | | | | |
| Jared Satchell | Talbot | 74 | 2011 | | | | | | | |
| Samuel H. Dyke | Wicomico | 167 | 2011 | | | | | | | |
| Carol Broderick | Wicomico | 167 | 2011 | | | | | | | |
| Ron Gutberlet | Wicomico | 101 | 2012 | | | | | | | |
| Ellen Lawler | Wicomico | 109 | 2012 | | | | | | | |

Only recent (within last five years) Yard Lists are shown. No recent Yard Lists exist in the database for Caroline, Garrett, Somerset, Washington, or Worcester Counties.

| | All-time High Yard Year Lists, Statewide | | | | | | | | | | |
|-----------------|--|-------|-------------|-----------------------------|--------|-------|-------------|----------------|---------|-------|----------|
| Name | County | Total | Achieved | Name | County | Total | Achieved | Name | County | Total | Achieved |
| Jeff Shenot | PG | 188 | 2007 | Les Roslund | Talbot | 125 | 08, 05 | Marcia Watson | Cecil | 107 | 2000 |
| Jeff Shenot | PG | 173 | 2008 | Bonnie Ott | How | 124 | 01, 99 | Andy Wilson | Fred | 107 | unkown |
| Henry Armistead | Talbot | 172 | 1996 | Stan Arnold | AA | 122 | 2008 | Chan Robbins | PG | 107 | 1996 |
| Jeff Shenot | PG | 171 | 2010 | Bonnie Ott | How | 122 | 2000 | Wayne Bell | Talbot | 107 | 2003 |
| Henry Armistead | Talbot | 171 | 1995 | Walter Ellison | Kent | 122 | 2004 | Danny Poet | QA | 106 | 2007 |
| Jeff Shenot | PG | 169 | 2009 | Chan Robbins | PG | 122 | 1994 | Wayne Bell | Talbot | 106 | 2002 |
| Jeff Shenot | PG | 168 | 2005 | Les Roslund | Talbot | 122 | 2006 | Marcia Watson | Cecil | 105 | 2003 |
| Henry Armistead | Talbot | 168 | 2006 | Les Roslund | Talbot | 121 | 2000 | George Jett | Charl | 105 | 2005 |
| Jeff Shenot | PG | 165 | 2012 | Chan Robbins | PG | 120 | 1995 | Norm Saunders | Dorch | 105 | 1991 |
| Jeff Shenot | PG | 164 | 2011 | Rod Burley | PG | 120 | 02, 01 | Chan Robbins | PG | 105 | 1998 |
| Patty Craig | StMry | 163 | 2001 | Les Roslund | Talbot | 120 | 2011 | Wayne Bell | Talbot | 105 | 2009 |
| Henry Armistead | • | 163 | 1992 | Marcia Watson | Cecil | 119 | 1998 | George Jett | Charl | 104 | 2008 |
| Henry Armistead | | 162 | 1999 | Matt Hafner | Harf | 119 | 2012 | Norm Saunders | Dorch | 104 | 1990 |
| Jeff Shenot | PG | 160 | 2006 | Walter Ellison | Kent | 119 | 2006 | Dave Webb | Harf | 104 | 2000 |
| Henry Armistead | | | 93,03,04,05 | Walter Ellison | Kent | 118 | 07, 05, 03 | Danny Poet | QA | 104 | 2008 |
| Henry Armistead | | | 00, 07, 08 | Les Roslund | Talbot | 118 | 12, 04 | Greg Miller | StMry | 104 | 1999 |
| Patty Craig | StMry | | 2002 | Stan Arnold | AA | 118 | 2009 | Peter Osenton | AA | 103 | 1999 |
| Henry Armistead | • | | 98, 97 | Jon Corcoran | Balt | 117 | 2012 | Dave Webb | Harf | 103 | 2005 |
| Henry Armistead | | | 2010 | Marcia Watson | Cecil | 117 | 1997 | Ward Ebert | How | 103 | 1996 |
| Patty Craig | StMry | | 98, 96 | George Jett | Charl | 117 | 1992 | Rod Burley | PG | 103 | 2011 |
| Henry Armistead | - | | 1994 | Les Roslund | Talbot | 117 | 2007 | Wayne Bell | Talbot | 103 | 2000 |
| Henry Armistead | | | 2009 | Wayne Bell | Talbot | 117 | 10,07,06,01 | Stan Arnold | AA | 101 | 2011 |
| Marshall lliff | AA | 152 | 1990 | George Jett | Charl | 116 | 2001 | Peter Osenton | AA | 101 | 10, 08 |
| Henry Armistead | | 152 | 2011 | Les Roslund | Talbot | 116 | 2010 | Stan Arnold | AA | 101 | 07, 06 |
| Chan Robbins | PG | 151 | 1954 | Bill Hubick | AA | 116 | 2010 | Marcia Watson | Cecil | 101 | 2004 |
| Henry Armistead | | 151 | 2012 | | Charl | 115 | 1995 | Parke John | Cecil | 101 | 2004 |
| - | StMry | 149 | 2012 | George Jett Russ Ruffing | How | 115 | 2011 | Norm Saunders | Dorch | 101 | 1989 |
| Patty Craig | • | | 1995 | _ | | 115 | 2011 | Peter Osenton | AA | 100 | 2000 |
| Patty Craig | StMry | 147 | | Mark Schilling | QA | | | | Charl | | |
| Dan Haas | AA | 146 | 2012 | Bonnie Ott | How | 114 | 1992 | George Jett | | 100 | 1993 |
| Rod Burley | PG | 143 | 2006 | Walter Ellison | Kent | 114 | 10, 02 | Norm Saunders | Dorch | 100 | 1988 |
| Patty Craig | StMry | 141 | 06, 94 | Chan Robbins | PG | 114 | 2001 | David Wallace | Fred | 100 | 2001 |
| Patty Craig | StMry | 140 | 99, 97 | Les Roslund | Talbot | 114 | 2002 | Danny Poet | QA | 100 | 2006 |
| Marshall Iliff | AA | 139 | 1992 | Wayne Bell | Talbot | 114 | 2008 | Peter Osenton | AA | 99 | 2005 |
| Rod Burley | PG | 139 | 2005 | Les Roslund | Talbot | 113 | 2009 | George Jett | Charl | 99 | 10, 07 |
| Rod Burley | PG | 138 | 2012 | Bill Hubick | AA | 113 | 2007 | Bonnie Ott | How | 99 | 1995 |
| Russ Ruffing | How | 137 | 2012 | Bonnie Ott | How | 112 | 1993 | Danny Poet | QA | 99 | 2009 |
| Rod Burley | PG | 137 | 2008 | Wayne Bell | Talbot | 112 | 2004 | Shirley Geddes | Balt | 98 | 1999 |
| Parke John | Cecil | 136 | 2003 | Bill Hubick | AA | 111 | 2011 | Danny Poet | QA | 98 | 2010 |
| Rod Burley | PG | 136 | 2004 | Marcia Watson | Cecil | 111 | 1996 | Parke John | Cecil | 97 | 2004 |
| Mark Schilling | QA | 135 | 2012 | George Jett | Charl | 111 | 2006 | Paul O'Brien | Mont | 97 | 1997 |
| Patty Craig | StMry | 133 | 2000 | Sean McCandless | | 110 | 2012 | Fred Fallon | Calvert | 96 | 2012 |
| Bonnie Ott | How | 130 | 1994 | Barbara Gearhart | | 110 | 2009 | Parke John | Cecil | 96 | 2007 |
| Marcia Watson | Cecil | 129 | 1999 | Bill Hubick | AA | 110 | 2009 | George Jett | Charl | 96 | 2002 |
| Patty Craig | StMry | 129 | 2011 | George Jett | Charl | 109 | 2009 | Norm Saunders | Dorch | 96 | 1992 |
| Les Roslund | Talbot | | 2003 | Chan Robbins | PG | 109 | 1997 | David Wallace | Fred | 96 | 2000 |
| Rod Burley | PG | 128 | 2003 | Wayne Bell | Talbot | 109 | 2005 | Dave Webb | Harf | 96 | 2002 |
| Patty Craig | StMry | 127 | 2012 | George Jett | Charl | 108 | 03,94 | Bonnie Ott | How | 96 | 2002 |
| George Jett | Charl | 126 | 2004 | George Jett | Charl | 108 | 2003 | Ward Ebert | How | 96 | 2001 |
| Les Roslund | Talbot | 126 | 2001 | Chan Robbins | PG | 108 | 1999 | Danny Poet | QA | 96 | 2011 |

| Name Courty Total Achieved Marcia Watson Cecil 117 1997 Bnnrie Ott How 112 1993 Bnurle Marcia Watson Cecil 111 1996 Bnurle Cether How 103 1996 Bnurle Marcia Watson Cecil 111 1996 Bnurle Cether How 103 1996 Bnurle Cether How 103 1996 Bnurle Cether How 103 1996 Bnurle Cether Cet | | | | All- | time High Yard | Year | Lists | , by Cour | nty | | | |
|--|-------------------|---------|-----------|----------|-----------------|--------|------------|-----------|----------------|--------|-------|----------|
| J.B. Churchill Alify 66 2008 J.B. Churchill Alify 58 2006 J.B. Churchill Alify 57 2009 Marcia Watson Cecil 107 2000 Walter Ellison Kent 122 2004 Marcia Watson Cecil 107 2000 Walter Ellison Kent 119 2006 Walter Ellison Kent 119 2006 Walter Ellison Kent 118 2007 Marcia Watson Cecil 101 2011 Walter Ellison Kent 118 2007 Marcia Watson Cecil 101 2011 Walter Ellison Kent 118 2007 Marcia Watson Cecil 101 2001 Walter Ellison Kent 118 2007 Marcia Watson Cecil 101 2001 Walter Ellison Kent 118 2005 Walter Blison Kent 114 2016 Walter Blison Walter Blison Kent 114 2016 Walter Blison Kent 114 2016 Walter Blison Walter Blis | Name | County | Total | Achieved | Name | County | Total | Achieved | Name | County | Total | Achieved |
| | J.B Churchill | All'y | <i>67</i> | 2012 | Marcia Watson | Cecil | 117 | 1997 | Bonnie Ott | How | 112 | 1993 |
| | J.B. Churchill | All'y | 66 | 2008 | Marcia Watson | Cecil | 111 | 1996 | Ward Ebert | How | 103 | 1996 |
| Marcha | J.B. Churchill | All'y | 58 | 2006 | Sean McCandless | Cecil | 110 | 2012 | Walter Ellison | Kent | 122 | 2004 |
| Marshall Hiff AA 152 1990 Dan Hass AA 166 2012 Parke John Cecil 101 2001 Walter Ellison Kent 118 2005 Walter Ellison Kent 114 2010 Walter Ellison Kent 118 2003 Walter Ellison Kent 118 2003 Walter Ellison Kent 118 2003 Walter Ellison Kent 118 2006 Walter Ellison Kent 114 2010 Walter Ellison Kent 118 2006 Walter Ellison Kent 118 2000 Walter Elli | J.B. Churchill | All'y | 57 | 2009 | Marcia Watson | Cecil | 107 | 2000 | Walter Ellison | Kent | 119 | 2006 |
| Dan Haas | Penny Knobel-Besa | a All'y | 52 | 1998 | Marcia Watson | Cecil | 105 | 2003 | Walter Ellison | Kent | 118 | 2007 |
| Dani Hass | Marshall Iliff | AA | 152 | 1990 | Marcia Watson | Cecil | 101 | 2004 | Walter Ellison | Kent | 118 | 2005 |
| Marshall liliff | | AA | 146 | 2012 | Parke John | Cecil | 101 | 2001 | Walter Ellison | Kent | 118 | 2003 |
| Stan Arnold | Marshall Iliff | AA | 139 | 1992 | George Jett | Charls | 126 | 2004 | Walter Ellison | Kent | 114 | 2010 |
| Stan Arnold AA 118 2009 George Jett Charls 116 2001 Paul O'Brien Mont 97 1997 1998 1998 1998 1998 1999 1998 1999 199 | Stan Arnold | AA | 122 | 2008 | _ | | 117 | 1992 | Walter Ellison | Kent | 114 | |
| Bill Hubick | Stan Arnold | AA | 118 | 2009 | _ | | 116 | | Paul O'Brien | Mont | 97 | |
| Bill Hubick AA 113 2007 George Jett Charls 111 2006 Paul O'Brien Mont 92 1994 | | | | | _ | | 115 | | Paul O'Brien | | | |
| Bill Hubick | | AA | | | _ | | | | | | | |
| Bill Hubick | | | | | _ | | | | | | | |
| Peter Osenton AA 103 1999 George Jett Charls 108 2003 Andy Martin Mont 87 2006 | | | | | _ | | | | | | | |
| Stan Arnold AA 101 2011 George Jett Charls 105 2005 Paul O'Brien Mont 87 2006 Peter Osenton AA 101 2008 Stan Arnold AA 101 2006 Peter Osenton AA 101 2000 Peter Osenton AA 101 2006 Peter | | | | | _ | | | | | | | |
| Peter Osenton | | | | | _ | | | | | | | |
| Peter Osenton | | | | | _ | | | | · | | | |
| Stan Arnold | | | | | _ | | | | | | | |
| Norm Saunders | | | | | | | | | | | | |
| Peter Osenton | | | | | | | | | | | | |
| Norm Saunders | | | | | | | | | | | | |
| Norm Saunders Dorch 100 1988 Jeff Shenot PG 165 2012 | | | | | | | | | | | | |
| Reith Fric Costley Balt 86 2012 Norm Saunders Dorch 96 1992 Jeff Shenot PG 164 2011 | | | | | | | | | | | | |
| Phyllis Grimm | | | | | | | | | | | | |
| Phyllis Grimm Balt 67 1996 Phyllis Grimm Balt 64 1993 Norm Saunders Dorch 90 2002 Rod Burley PG 139 2005 Sandard Phyllis Grimm Balt 63 1995 Barbara Gearhart Fred 110 2009 Rod Burley PG 139 2005 Phyllis Grimm Balt 61 1999 David Wallace Fred 100 2001 Rod Burley PG 138 2012 Phyllis Grimm Balt 61 1999 David Wallace Fred 96 2000 Rod Burley PG 138 2012 Phyllis Grimm Balt 57 1992 David Wallace Fred 96 2000 Rod Burley PG 136 2004 Phyllis Grimm Balt 56 1992 David Wallace Fred 93 2002 Rod Burley PG 136 2004 Phyllis Grimm Balt 56 1992 David Wallace Fred 93 2002 Rod Burley PG 136 2004 Phyllis Grimm Balt 55 1997 David Wallace Fred 93 2002 Rod Burley PG 128 2003 Phyllis Grimm Balt 55 1997 David Wallace Fred 92 1995 Chan Robbins PG 122 1994 PG 126 2005 PG 126 PG PG PG PG PG PG PG P | • | | | | | | | | | _ | | |
| Phyllis Grimm Balt 64 1993 Barbara Gearhart Fred 110 2009 Rod Burley PG 139 2005 | - | | | | | | | | | | | |
| Phyllis Grimm Balt 63 1995 Barbara Gearhart Fred 110 2009 Rod Burley PG 139 2005 | - | | | | | | | | | | | |
| Tim Carney Balt 61 2012 Andy Wilson Fred 107 unknown Rod Burley PG 138 2012 Jim Highsaw Balt 61 1999 David Wallace Fred 100 2001 Rod Burley PG 137 2008 Linda Prentice Balt 57 1992 Marcia Balestri Fred 96 2000 Rod Burley PG 136 2004 Phyllis Grimm Balt 56 1992 David Wallace Fred 92 1995 Chan Robbins PG 122 1994 Jim Highsaw Balt 55 1997 Marcia Balestri Fred 90 2008 Chan Robbins PG 120 1995 Linda Prentice Balt 54 2012 Dave Webb Harf 104 2000 Rod Burley PG 120 1995 Linda Prentice Balt 54 1996 Dave Webb Harf 104 2000 Rod Burley PG </td <td>-</td> <td></td> <td></td> <td></td> <td></td> <td></td> <td></td> <td></td> <td>•</td> <td></td> <td></td> <td></td> | - | | | | | | | | • | | | |
| David Wallace | | | | | | | | | · | | | |
| Linda Prentice Balt 61 1999 David Wallace Fred 96 2000 Rod Burley PG 136 2004 Eddie Slaughter Balt 57 1992 Marcia Balestri Fred 93 2002 Rod Burley PG 128 2003 Phyllis Grimm Balt 56 1992 David Wallace Fred 92 1995 Chan Robbins PG 122 1994 Jim Highsaw Balt 55 1997 Marcia Balestri Fred 90 2008 Chan Robbins PG 120 1995 Lou Nielsen Balt 54 2012 Dave Webb Harf 104 2000 Rod Burley PG 120 2002 Jim Highsaw Balt 54 1996 Dave Webb Harf 104 2000 Rod Burley PG 120 2001 Jim Highsaw Balt 50 1994 Dave Webb Harf 103 2005 Chan Robbins PG | - | | | | · | | | | 1 | | | |
| Eddie Slaughter Balt 57 1992 Marcia Balestri Fred 93 2002 Rod Burley PG 128 2003 Phyllis Grimm Balt 56 1992 David Wallace Fred 92 1995 Chan Robbins PG 122 1994 Jim Highsaw Balt 55 1997 Marcia Balestri Fred 90 2008 Chan Robbins PG 120 1995 Linda Prentice Balt 54 2012 Dave Webb Harf 104 2000 Rod Burley PG 120 2002 Jim Highsaw Balt 54 1996 Dave Webb Harf 103 2005 Chan Robbins PG 120 2001 Jim Highsaw Balt 54 1996 Dave Webb Harf 96 2002 Chan Robbins PG 109 1997 Jim Highsaw Balt 50 1994 Dave Webb Harf 95 1998 Chan Robbins PG | _ | | | | | | | | | | | |
| Phyllis Grimm Balt 56 1992 Marcia Balestri David Wallace Fred 92 1995 Chan Robbins PG 122 1994 1995 Chan Robbins PG 122 1995 1995 Chan Robbins PG 122 1994 1995 Physical 1995 Physical Chan Robbins PG 120 1995 Physical 1995 Physical Chan Robbins PG 120 1995 Physical 1995 Physical< | | | | | | | | | 1 | | | |
| Marcia Balestri Fred 90 2008 Chan Robbins PG 120 1995 | _ | | | | | | | | 1 | | | |
| Linda Prentice Balt 55 1997 Matt Hafner Harf 119 2012 Rod Burley PG 120 2002 Lou Nielsen Balt 54 2012 Dave Webb Harf 104 2000 Rod Burley PG 120 2001 Jim Highsaw Balt 54 1996 Dave Webb Harf 96 2002 Chan Robbins PG 109 1997 Jim Highsaw Balt 50 1994 Dave Webb Harf 95 1998 Chan Robbins PG 109 1997 Linda Prentice Balt 50 1994 Dave Webb Harf 95 1998 Chan Robbins PG 108 1999 Linda Prentice Balt 50 1994 Dave Webb Harf 87 2001 Chan Robbins PG 108 1999 Fred Fallon Calvert 89 2009 Matt Hafner Harf 84 1999 Chan Robbins PG <td< td=""><td></td><td></td><td></td><td></td><td></td><td></td><td></td><td></td><td></td><td></td><td></td><td></td></td<> | | | | | | | | | | | | |
| Lou Nielsen Balt 54 2012 Dave Webb Harf 104 2000 Rod Burley PG 120 2001 Jim Highsaw Balt 54 1996 Dave Webb Harf 103 2005 Chan Robbins PG 114 2001 Linda Prentice Balt 50 1994 Dave Webb Harf 95 1998 Chan Robbins PG 108 1999 Linda Prentice Balt 50 1994 Dave Webb Harf 95 1998 Chan Robbins PG 108 1999 Linda Prentice Balt 50 1994 Dave Webb Harf 87 2001 Chan Robbins PG 108 1999 Linda Prentice Balt 50 1994 Dave Webb Harf 87 2001 Chan Robbins PG 107 1996 Fred Fallon Calvert 89 2009 Matt Hafner Harf 84 2011 Rod Burley PG <t< td=""><td>_</td><td></td><td></td><td></td><td></td><td></td><td></td><td></td><td></td><td></td><td></td><td></td></t<> | _ | | | | | | | | | | | |
| Jim Highsaw Balt 54 1996 Dave Webb Harf 103 2005 Chan Robbins PG 114 2001 Linda Prentice Balt 54 1996 Dave Webb Harf 96 2002 Chan Robbins PG 109 1997 Linda Prentice Balt 50 1994 Dave Webb Harf 95 1998 Chan Robbins PG 108 1999 Linda Prentice Balt 50 1994 Dave Webb Harf 87 2001 Chan Robbins PG 107 1996 Fred Fallon Calvert 96 2012 Dave Webb Harf 84 1999 Chan Robbins PG 107 1996 Fred Fallon Calvert 89 2009 Matt Hafner Harf 84 2011 Rod Burley PG 103 2011 Dave Harvey Carroll 70 1994 Bonnie Ott How 137 2012 Mark Schilling QA | | | | | | _ | | | 1 | | | |
| Linda Prentice Balt 54 1996 Dave Webb Harf 96 2002 Chan Robbins PG 109 1997 Jim Highsaw Balt 50 1994 Dave Webb Harf 95 1998 Chan Robbins PG 108 1999 Linda Prentice Balt 50 1994 Dave Webb Harf 95 1998 Chan Robbins PG 108 1999 Fred Fallon Calvert 96 2012 Dave Webb Harf 84 1999 Chan Robbins PG 107 1996 Pred Fallon Calvert 89 2009 Matt Hafner Harf 84 1999 Chan Robbins PG 105 1998 Dave Webb Harf 84 1999 Chan Robbins PG 105 1998 Mark Schilling Mark Schilling Mark Schilling QA 135 2012 Dave Harvey Carroll 70 1992 Bonnie Ott How 124 | | | | | | | | | | | | |
| Dave Harvey Carroll 70 1994 Dave Webb Harf 80 1997 Dave Harvey Carroll 70 1992 Dave Harvey Carroll 70 1992 Dave Harvey Carroll 67 2005 Bob Ringler Carroll 49 2003 Marcia Watson Cecil 129 1999 Russ Ruffing How 115 2011 Dave Webb Dave Webb Harf 80 1997 Dave Harvey Carroll 49 2003 Russ Ruffing How 122 2000 Danny Poet QA 99 2009 Danny Poet QA 99 2009 Danny Poet QA 98 2010 Dave Webb Danny Poet QA 98 2010 Danny Poet QA 2008 2010 Danny Poet QA 2008 2010 2006 2006 2006 2007 2006 | _ | | | | | | | | | | | |
| Linda Prentice Balt 50 1994 Dave Webb Harf 87 2001 Chan Robbins PG 107 1996 Fred Fallon Calvert 96 2012 Dave Webb Harf 84 1999 Chan Robbins PG 105 1998 Fred Fallon Calvert 89 2009 Matt Hafner Harf 84 2011 Rod Burley PG 103 2011 Dave Harvey Carroll 70 1994 Bone Webb Harf 80 1997 Mark Schilling QA 135 2012 Dave Harvey Carroll 70 1992 Bonnie Ott How 130 1994 Danny Poet QA 105 2001 Dave Harvey Carroll 67 2005 Bonnie Ott How 130 1994 Danny Poet QA 106 2007 Bob Ringler Carroll 49 2003 Bonnie Ott How 124 1999 Danny Poet QA | | | | | | | | | | | | |
| Fred Fallon Calvert 96 2012 Fred Fallon Calvert 89 2009 Matt Hafner Harf 84 2011 Rod Burley PG 103 2011 Dave Harvey Carroll 76 2000 Dave Webb Harf 80 1997 Mark Schilling QA 135 2012 Dave Harvey Carroll 70 1994 Bonnie Ott How 137 2012 Mark Schilling QA 115 2011 Dave Harvey Carroll 70 1992 Bonnie Ott How 130 1994 Danny Poet QA 106 2007 Dave Harvey Carroll 67 2005 Bonnie Ott How 124 2001 Danny Poet QA 106 2007 Bob Ringler Carroll 49 2003 Bonnie Ott How 124 1999 Danny Poet QA 100 2006 Parke John Cecil 129 1999 <td< td=""><td>_</td><td></td><td></td><td></td><td></td><td></td><td></td><td></td><td></td><td>PG</td><td>108</td><td></td></td<> | _ | | | | | | | | | PG | 108 | |
| Fred Fallon Calvert 89 2009 Matt Hafner Harf 84 2011 Rod Burley PG 103 2011 Dave Harvey Carroll 76 2000 Dave Webb Harf 80 1997 Mark Schilling QA 135 2012 Dave Harvey Carroll 70 1994 Bonnie Ott How 137 2012 Mark Schilling QA 115 2011 Dave Harvey Carroll 70 1992 Bonnie Ott How 130 1994 Danny Poet QA 106 2007 Dave Harvey Carroll 67 2005 Bonnie Ott How 124 2001 Danny Poet QA 104 2008 Bob Ringler Carroll 49 2003 Bonnie Ott How 124 1999 Danny Poet QA 100 2006 Parke John Cecil 136 2003 Bonnie Ott How 122 2000 Danny Poet QA | | | | 1994 | | Harf | 87 | | | | 107 | |
| Dave Harvey Carroll 76 2000 Dave Harvey Carroll 70 1994 Dave Harvey Carroll 70 1992 Dave Harvey Carroll 70 1992 Bonnie Ott How 130 1994 Danny Poet QA 106 2007 Bob Ringler Carroll 49 2003 Bonnie Ott How 124 2001 Danny Poet QA 104 2008 Parke John Cecil 136 2003 Bonnie Ott How 122 2000 Danny Poet QA 100 2006 Marka Schilling QA 106 2007 Danny Poet QA 106 2007 Bonnie Ott How 124 1999 Danny Poet QA 100 2006 Bonnie Ott How 122 2000 Danny Poet QA 99 2009 Mark Schilling QA 106 2007 Danny Poet QA | Fred Fallon | Calvert | 96 | 2012 | Dave Webb | Harf | 84 | 1999 | Chan Robbins | PG | 105 | 1998 |
| Dave Harvey Carroll 70 1994 Russ Ruffing How 137 2012 Mark Schilling QA 115 2011 Dave Harvey Carroll 70 1992 Bonnie Ott How 130 1994 Danny Poet QA 106 2007 Bob Ringler Carroll 49 2003 Bonnie Ott How 124 2001 Danny Poet QA 104 2008 Parke John Cecil 136 2003 Bonnie Ott How 124 1999 Danny Poet QA 100 2006 Mark Schilling QA 106 2007 Danny Poet QA 104 2008 Bonnie Ott How 124 1999 Danny Poet QA 100 2006 Mark Schilling QA 100 2008 Danny Poet QA 100 2008 Marcia Watson Cecil 129 1999 Russ Ruffing How 115 2011 Danny Poet | Fred Fallon | Calvert | 89 | 2009 | Matt Hafner | Harf | 84 | 2011 | Rod Burley | PG | 103 | 2011 |
| Dave Harvey Carroll 70 1992 Bonnie Ott How 130 1994 Danny Poet QA 106 2007 Dave Harvey Carroll 67 2005 Bonnie Ott How 124 2001 Danny Poet QA 104 2008 Bob Ringler Carroll 49 2003 Bonnie Ott How 124 1999 Danny Poet QA 100 2006 Parke John Cecil 136 2003 Bonnie Ott How 122 2000 Danny Poet QA 99 2009 Marcia Watson Cecil 129 1999 Russ Ruffing How 115 2011 Danny Poet QA 98 2010 | Dave Harvey | Carroll | <i>76</i> | | Dave Webb | Harf | 80 | 1997 | Mark Schilling | QA | 135 | |
| Dave Harvey Carroll 67 2005 Bonnie Ott How 124 2001 Danny Poet QA 104 2008 Bob Ringler Carroll 49 2003 Bonnie Ott How 124 1999 Danny Poet QA 100 2006 Parke John Cecil 136 2003 Bonnie Ott How 122 2000 Danny Poet QA 99 2009 Marcia Watson Cecil 129 1999 Russ Ruffing How 115 2011 Danny Poet QA 98 2010 | Dave Harvey | Carroll | 70 | 1994 | Russ Ruffing | How | <i>137</i> | 2012 | Mark Schilling | QA | 115 | 2011 |
| Bob Ringler Carroll 49 2003 Bonnie Ott How 124 1999 Danny Poet QA 100 2006 Parke John Cecil 136 2003 Bonnie Ott How 122 2000 Danny Poet QA 99 2009 Marcia Watson Cecil 129 1999 Russ Ruffing How 115 2011 Danny Poet QA 98 2010 | Dave Harvey | Carroll | 70 | 1992 | Bonnie Ott | How | 130 | 1994 | Danny Poet | QA | 106 | 2007 |
| Parke John Cecil 136 2003 Bonnie Ott How 122 2000 Danny Poet QA 99 2009 Marcia Watson Cecil 129 1999 Russ Ruffing How 115 2011 Danny Poet QA 98 2010 | Dave Harvey | Carroll | 67 | 2005 | Bonnie Ott | How | 124 | 2001 | Danny Poet | QA | 104 | 2008 |
| Marcia Watson Cecil 129 1999 Russ Ruffing How 115 2011 Danny Poet QA 98 2010 | Bob Ringler | Carroll | 49 | 2003 | Bonnie Ott | How | 124 | 1999 | Danny Poet | QA | 100 | 2006 |
| | Parke John | | 136 | 2003 | Bonnie Ott | How | 122 | 2000 | Danny Poet | QA | 99 | 2009 |
| Marcia Watson Cecil 119 1998 Bonnie Ott How 114 1992 Danny Poet OA 96 2011 | Marcia Watson | Cecil | 129 | 1999 | Russ Ruffing | How | 115 | 2011 | Danny Poet | QA | 98 | 2010 |
| | Marcia Watson | Cecil | 119 | 1998 | Bonnie Ott | How | 114 | 1992 | Danny Poet | QA | 96 | 2011 |

Page # 77

| | | | All-time | ŀ | ligh Yard Yea | r Lists | , by | County (| (p | age 2) |
|-------------|--------|-------|----------|---|-----------------|---------|-------|------------|----|---------|
| Name | County | Total | Achieved | | Name | County | Total | Achieved | | Nar |
| Patty Craig | StMry | 163 | 2001 | | Henry Armistead | Talbot | 172 | 1996 | | Les Ros |
| Patty Craig | StMry | 158 | 2002 | | Henry Armistead | Talbot | 171 | 1995 | | Les Ros |
| Patty Craig | StMry | 154 | 1998 | | Henry Armistead | Talbot | 168 | 2006 | | Les Ros |
| Patty Craig | StMry | 154 | 1996 | | Henry Armistead | Talbot | 163 | 1992 | | Les Ros |
| Patty Craig | StMry | 149 | 2004 | | Henry Armistead | Talbot | 162 | 1999 | | Les Ros |
| Patty Craig | StMry | 147 | 1995 | | Henry Armistead | Talbot | 160 | 2005 | | Les Ros |
| Patty Craig | StMry | 141 | 2006 | | Henry Armistead | Talbot | 160 | 04, 03, 93 | | Les Ros |
| Patty Craig | StMry | 141 | 1994 | | Henry Armistead | Talbot | 159 | 00 | | Wayne |
| Patty Craig | StMry | 140 | 1999 | | Henry Armistead | Talbot | 157 | 98, 97 | | Hans Ho |
| Patty Craig | StMry | 140 | 1997 | | Henry Armistead | Talbot | 156 | 2010 | | Ron Gut |
| Patty Craig | StMry | 133 | 2000 | | Henry Armistead | Talbot | 154 | 1994 | | Ron Gut |
| Patty Craig | StMry | 129 | 2011 | | Henry Armistead | Talbot | 153 | 2009 | | Ron Gut |
| Patty Craig | StMry | 127 | 2012 | | Henry Armistead | Talbot | 152 | 2011 | | Ron Gut |
| Greg Miller | StMry | 104 | 1999 | | Henry Armistead | Talbot | 151 | 2012 | | Mike V |

| Name | County | Total | Achieved | | | |
|-----------------|--------|------------|------------|--|--|--|
| Henry Armistead | Talbot | 172 | 1996 | | | |
| Henry Armistead | Talbot | 171 | 1995 | | | |
| Henry Armistead | Talbot | 168 | 2006 | | | |
| Henry Armistead | Talbot | 163 | 1992 | | | |
| Henry Armistead | Talbot | 162 | 1999 | | | |
| Henry Armistead | Talbot | 160 | 2005 | | | |
| Henry Armistead | Talbot | 160 | 04, 03, 93 | | | |
| Henry Armistead | Talbot | 159 | 00 | | | |
| Henry Armistead | Talbot | 157 | 98, 97 | | | |
| Henry Armistead | Talbot | 156 | 2010 | | | |
| Henry Armistead | Talbot | 154 | 1994 | | | |
| Henry Armistead | Talbot | 153 | 2009 | | | |
| Henry Armistead | Talbot | 152 | 2011 | | | |
| Henry Armistead | Talbot | 151 | 2012 | | | |
| Les Roslund | Talbot | 129 | 2003 | | | |

| age 2) | | | |
|---------------|--------|-----------|----------|
| Name | County | Total | Achieved |
| Les Roslund | Talbot | 126 | 2001 |
| Les Roslund | Talbot | 125 | 08, 05 |
| Les Roslund | Talbot | 122 | 2006 |
| Les Roslund | Talbot | 121 | 2000 |
| Les Roslund | Talbot | 120 | 2011 |
| Les Roslund | Talbot | 118 | 12, 04 |
| Les Roslund | Talbot | 117 | 2007 |
| Wayne Bell | Talbot | 117 | 01 |
| Hans Holbrook | Wash | 59 | 2007 |
| Ron Gutberlet | Wico | <i>83</i> | 2012 |
| Ron Gutberlet | Wico | 67 | 2008 |
| Ron Gutberlet | Wico | 61 | 11, 09 |
| Ron Gutberlet | Wico | 55 | 2010 |
| Mike Walsh | Wico | 38 | 2010 |
| | | | |

No Yard List Submissions exist in the database for Caroline, Garrett, Somerset, or Worcester Counties

| Species Photographed | in MD - I | _ife Lists | Species Photographed | in MD - \ | ear Lists |
|-----------------------------|-----------|------------|----------------------|-----------|-----------|
| Name | Total | Updated | Name | Total | Achieved |
| George Jett | 394 | 2012 | George Jett | 307 | 2008 |
| Jim Stasz | 392 | 2012 | Mike Burchett | 303 | 2012 |
| Mark Hoffman | 388 | 2012 | Joe Turner | 284 | 2011 |
| Bill Hubick | 376 | 2012 | George Jett | 258 | 2005 |
| Mike Burchett | 366 | 2012 | Jared Fisher | 255 | 2012 |
| Mikey Lutmerding | 360 | 2012 | Sean McCandless | 247 | 2007 |
| Jeff Culler | 317 | 2012 | Victoria Fisher | 235 | 2012 |
| Sean McCandless | 313 | 2012 | Sean McCandless | 229 | 2012 |
| Joe Turner | 308 | 2011 | Jon Corcoran | 210 | 2012 |
| Jared Fisher | 308 | 2012 | George Jett | 210 | 2006 |
| Dave Brenneman | 306 | 2012 | Joe Turner | 201 | 2009 |
| Rob Ostrowski | 305 | 2012 | George Jett | 193 | 2007 |
| Sean McCandless | 271 | 2007 | Keith Eric Costley | 169 | 2012 |
| Patty Craig | 269 | 2011 | Gary Smyle | 158 | 2004 |
| Jon Corcoran | 255 | 2012 | Evelyn Ralston | 151 | 2011 |
| Nico Sarbanes | 253 | 2009 | Evelyn Ralston | 150 | 2012 |
| Arlene Ripley | 252 | 2006 | Jeff Culler | 142 | 2009 |
| Victoria Fisher | 235 | 2012 | Joe Turner | 139 | 2010 |
| Paul Nistico | 229 | 2005 | Dave Brenneman | 119 | 2008 |
| J. Tyler Bell | 225 | 2012 | Evelyn Ralston | 108 | 2010 |
| Matt Tillett | 219 | 2010 | George Jett | 107 | 2009 |
| Evelyn Ralston | 211 | 2012 | | | |
| Bob Ringler | 210 | 2011 | | | |
| Danny Poet | 207 | 2011 | | | |
| John Hubbell | 205 | 2012 | | | |
| Keith Eric Costley | 199 | 2012 | | | |
| Fran Saunders | 198 | 2011 | | | |
| Warren Strobel | 192 | 2012 | | | |
| Fred Fallon | 185 | 2012 | | | |
| Ron Gutberlet | 180 | 2012 | | | |

What Birders Had to Say About 2012!

This section includes the comments and/or new Maryland Life Birds that were submitted by many but not all participants, in alphabetical order by last name. When included, new Maryland Life Birds for the year are listed first.

Matt Anthony

Lesser Black-backed Gull, Common Eider, Iceland Gull, Greater White-fronted Goose, Barnacle Goose, Barrow's Goldeneye, Golden Eagle, Virginia's Warbler, Henslow's Sparrow, Sabine's Gull, Red Phalarope, Sandhill Crane, Tufted Duck

Seeing the Chestertown Barnacle Goose the day it was reported. We had been birding on the eastern shore without any luck, missing almost all of our target birds, and heard about this bird halfway through the day. We



Yellow-throated Vireo Jon Corcoran

made it to the site near the end of the day and got to see the bird after missing almost all of the day's other targets. Virginia's Warlber was another fun one. I owe that bird to the charity of my girlfriend giving me a ride from St. Mary's College when I was stranded without transportation. We waited two hours for the bird and it finally popped up literally 5 minutes before I had to leave.

Harry Armistead

Northern Shrike, Virginia's Warbler, Swainson's Hawk

I spend 3-4 weeks each fall in Virginia so I miss many MD passerines/neotrops in the course of a year. I seldom chase rarities unless they are close to my normal routes. For instance, the Virginia's Warbler and Northern Shrike were less than 15 miles from my usual PA to MD Eastern Shore commute. The Swainson's Hawk was right on the usual bird count route that I do each September.

Marcia Balestri

Barnacle Goose, Virginia's Warbler, Pink-footed Goose, White-faced Ibis, Sabine's Gull, Connecticut Warbler, Evening Grosbeak, Western Grebe



"Brewster's" Warbler – Old Legislative Road Mike Burchett

Betsy Bangert

Barnacle Goose, Northern Fulmar, Atlantic Puffin, Pink-footed Goose, Virginia's Warbler, Manx Shearwater, Red Crossbill, Anhinga, Red Phalarope, Mourning Warbler, Herald Petrel, Black-capped Petrel, White-faced Storm-Petrel, Band-rumped Storm-Petrel, Arctic Tern, Sabine's Gull, Connecticut Warbler, Evening Grosbeak, Cave Swallow, Western Grebe

Fun times and a great year birding with Mike. I added 20 birds to my Maryland life list and broke 340 species for the year. My favorite local birds of the year were the Western Grebe at Castaway's and the Western Kingbird at the OC Airport. My favorite experience of the year was the August pelagic which featured the Herald and Black-capped Petrels, and the White-faced Storm-Petrel. (Additional forms for 2012: American and

Eurasian Green-winged Teal, Great "White" Heron, Western and Eastern Willet, Atlantic and Prairie Short-billed Dowitcher, Nominate and Atlantic Song Sparrow, Types 2, 3, and 10 Red Crossbill)

James Tyler Bell

Barnacle Goose, Virginia's Warbler, Olive-sided Flycatcher, Western Grebe

Finally ticked my state nemesis Olive-sided Flycatcher at its reliable dead snag at Governor Bridge Natural Area! Freezing was a big part of the other species as state lifers Barnacle Goose, Virginia's Warbler and Western Grebe were all winter birds. Also, during the Pt. Lookout CBC, I relocated perhaps the same drake Barrow's Goldeneye in the same spot where I found it last year on the CBC at the Elms Environmental Education Center in St. Mary's. Will he be back next year? My only regret was that I had a work trip to NW Ontario which flew out the day of the Magic Pelagic. D'oh!

Jason Berry

DC Lifers: Upland Sandpiper, Cerulean Warbler, Brown Pelican, Brant, Cattle Egret, Pine Siskin, Horned Lark, Dunlin, Black-bellied Plover and Red-throated Loon! MD Lifers: Black-capped Petrel, Tufted Duck, and the infamous Black-headed Gull!

Another year of wringing out improbable species in the District of Columbia!

Mike Bowen

Pink-footed Goose, Virginia's Warbler, Sabine's Gull, LeConte's Sparrow, Eurasian Collared-Dove

We were over in Talbot County looking for the Virginia's Warbler at Pickering Creek when someone in the group received a text that said a Pink-footed Goose was being seen in Howard County. We high-tailed it from the Eastern Shore back to central Maryland. Thanks to regular phone contact with Joe Hanfman, we were guided to the cemetery in Howard where the Pink-footed Goose was being spotted through multiple scopes. Very exciting.

Ed Boyd

Pink-footed Goose, Barnacle Goose, Herald Petrel, Black-capped Petrel, White-faced Storm-Petrel, Sabine's Gull, Arctic Tern, Northern Wheatear, Virginia's Warbler

It was a fun year for me. It was great fun watching the chase that Mike Burchett and Betsy Bangert put on Jim Stasz this year. I congratulate the 3 of them for smashing the former state record of 333 by Jim Stasz in 2011. I think I did well in setting a personal best Maryland year list of 335 since I actually had a job that prevented me from spending as much time in the field as many of the retired and other deadbeats on this list (yeah, you all know who you are!). Actually I'm jealous of all the time that many of our top birders have and I look forward to getting the opportunity to do the same in the not too distant future.

My biggest misses of the year were Sooty Shearwater (numerous birds observed from shore for about a week in spring), Black Rail (not easy and not many reports this year), Glaucous Gull (again not many reports in 2012), Chuck-Will's-Widow (biggest OUCH - this one was a lock that I procrastinated too long on), Calliope Hummingbird (a very cooperative bird that I failed to run down), Bicknell's Thrush (VERY few reports this year – I tried on several nights listening to flight calls without any luck), and I never found a Common Redpoll until after December 31st.

I was pleased to add 9 species to my Maryland Life list this year and I thank everyone that found some of the great birds from this past year for the opportunity to be a "vulture" and feed on the carcasses of your finds. Although I received some of the credit for finding the Virginia's Warbler this year, I have to say that this was all Jim. We went out that day and I had left my binoculars at home and didn't realize it until we were on the east side of the Bay Bridge. Jim spotted the bird and told me that we needed to get on it again. I got a very brief look in which I too had the impression of the unthinkable but we then passed it off as a Western Palm Warbler as we saw a yellow-rumped bird fly away from us after a half hour of searching. Had Jim not gone back and relocated the bird a couple of weeks later we would have never known the story of this great find.

My highlights were from the unbelievable pelagic trip that we had in August. I thought Black-capped Petrel was a fantasy and never dreamed that a Herald Petrel would cruise our waters to be found inside of 100 miles from shore. Even with those great birds, the most satisfying part of the trip was my finding my formally nemesis White-faced Storm-Petrel on that trip. I had taken 7 trips trying for that bird and had failed each time except for a glimpse of a bird once that I did not add to my list. All of those birds sticking around and providing everyone with great looks made for a great trip for all onboard. My personal highlight of the year was seeing the Northern Wheatear try to land on the tower at BWI one day and then briefly fly down to land on the terminal roof before flying off to the east, never to be located again. It is with the guilt of no one else getting to share this bird that lowered the excitement of that find, making it third on my list of birds of the year.

Gwen Brewer

Pink-footed Goose, Sabine's Gull, Cave Swallow, Virginia's Warbler

I went to look for the Virginia's Warbler late in its stay and enjoyed the experience of being on my own looking for a rare bird. Not a soul in sight and it was all up to me to find it, if it was still there. After about an hour of searching, I was rewarded with several good looks as it flitted around in shrubs and small trees along a field

edge in the late afternoon light. Although it can be fun to be part of the intense group hunt for a rare bird, it was a treat to have this little gem all to myself!

Carol Broderick

Virginia's Warbler, Yellow Rail, Western Grebe



Clapper Rail – Hooper's (Ocean City) Mike Burchett

Mike Burchett

Barnacle Goose, Pink-footed Goose, Virginia's Warbler, Herald Petrel, Black-capped Petrel, Evening Grosbeak, Western Grebe

It was an amazing year of birding with Betsy and many other great people. Maryland birding in 2012 could not have been much better: a sweep of the gooses, insanely productive winter and summer pelagics, a finch "MEGA flight," more Redbreasted Nuthatches than anyone could ever want!, etc, etc. By far, my favorite sightings from the year were the Herald and Black-capped Petrels on the August pelagic. It is not very often that I am completely surprised when out birding, but the species composition that day was off the charts for a boat in MD waters! (Additional forms for 2012: American and Eurasian

Green-winged Teal, Great "White" Heron, Western and Eastern Willet, Atlantic and Prairie Short-billed Dowitcher, Nominate and Atlantic Song Sparrow, Types 2, 3, and 10 Red Crossbill)

Joe Byrnes

Virginia's Warbler, Pink-footed Goose, Western Grebe

Tim Carney

Gadwall, Virginia Rail, Greater Scaup, Wilson's Snipe, Rusty Blackbird, Le Conte's Sparrow, Red-breasted Merganser, Horned Grebe, Orange-crowned Warbler, Sora, Black-necked Stilt, Least Bittern, American Avocet, Anhinga, Wilson's Phalarope, Sandhill Crane, King Rail, Willow Flycatcher, Red-necked Phalarope, White-rumped Sandpiper, Henslow's Sparrow, Dickcissel, Vesper Sparrow, Seaside Sparrow, American Oystercatcher, Saltmarsh Sparrow, Short-billed Dowitcher, Western Sandpiper, Black-bellied Plover, Lesser Black-backed Gull, Stilt Sandpiper, Marbled Godwit, Black Tern, Baird's Sandpiper, Buff-breasted Sandpiper, Yellow-bellied Flycatcher, Connecticut Warbler, Nelson's Sparrow, Pine Siskin, Pomarine Jaeger, Surf Scoter, Brant, Iceland Gull, Red Phalarope, Leach's Storm-Petrel, White-winged Scoter, Red Crossbill, Northern Gannet, Red-throated Loon, Black Scoter, Purple Sandpiper, Western Kingbird, Rufous Hummingbird, Cave Swallow, Cackling Goose, White-winged Crossbill, Long-eared Owl, Lapland Longspur, Common Goldeneye, Barrow's Goldeneye, Tufted Duck.

I've always been an avid birder, but never to the degree as I was in 2012. I attribute this to a job at Swan Creek and the discovery of eBird, both of which helped me tick off many lifers I still needed. Highlights at Swan Creek included Sandhill Crane, American Golden-Plover, Hudsonian Godwit, Baird's and Buff-breasted Sandpipers, Red-necked and Wilson's Phalaropes, and Nelson's Sparrow. Spring migration was spent mostly at Susquehanna, which also provided some great rarities later in the year during Hurricane Sandy, including Leach's Storm-Petrel, Red Phalarope, Iceland Gull, and Pomarine Jaeger. Trips to western Maryland and Ocean City soothed the post-migration lull. Fall migration was experienced at many locations, but Turkey Point and Patterson Park were most productive. A Connecticut Warbler at Southwest Area Park on 9/21 was not only a lifer, but the last species needed to see all regularly-occurring MD warblers this year. November saw me participate in my first-ever Rarity Roundup. Other highlights: Barrow's Goldeneye, Tufted Duck, Anhinga, Black-headed Gull, Short-eared and Long-eared Owls, Rufous Hummingbird, Yellow-bellied Flycatcher, Western Kingbird, Cave Swallow, Orange-crowned and Golden-winged Warblers, Henslow's and Le Conte's Sparrows, Lapland Longspur, Red and White-winged Crossbills, and Evening Grosbeak. Thanks to everyone who helped make 2012 such a great year.

J.B. Churchill

Common Murre, Virginia's Warbler, Anhinga, Herald Petrel, Black-capped Petrel, Manx Shearwater, Band-rumped Storm Petrel, Sabine's Gull

Keith Eric Costley

Black-tailed Gull, Evening Grosbeak, Red Knot, King Rail, Le Conte's Sparrow, Lark Sparrow, Razorbill, Barrow's Goldeneye Finding a Le Conte's Sparrow at Irvine Nature Center on March 11 was a huge thrill. The bird continued to be listed until March 17. When a Black-tailed Gull made an appearance at Fort Armistead Park (Baltimore City) I did not recognize it; but I identified it later at home. Unfortunately, it was not relocated (or validated). Thanks to



Black-capped Petrel J.B. Churchill

Russ Ruffing I was able to see the Evening Grosbeak at his feeder. Big THANKS also to Rob Ostrowski and Tyler Bell, the finders of Assateague's Lark Sparrow (2011/12/24) and the Elms EEC's Barrow's Goldeneye (2011/12/18).

Steve Collins Loggerhead Shrike



White-winged Dove – Fort McHenry Jeff Culler

Jeff Culler

Barnacle Goose, Thayer's Gull, Virginia Warbler, Pink-footed Goose, Anhinga, Sabine's Gull, Yellow-headed Blackbird, Red Crossbill

Thirty-three days of rounding up rarities in Maryland. Between November 9th and December 11th I had a great streak of birding, finding three rare birds in three counties. My streak of good fortune began at Fort McHenry on November 9th when I happened on a White-winged Dove lurking under a holly tree along the walkway above the wetlands. What a surprise and it turned out to be a new Baltimore County record. Unfortunately the bird was not relocated. I found my second rare bird on December 5th, while birding with my friend Joe Hanfman at Blackwater NWR. After driving the wildlife

loop we stopped to check some feeders at a house on the corner of Rt. 335 and Key Wallace Drive. As we scanned the feeders I picked up some movement in a field across the road. What did I see? It was a Western Kingbird hawking insects while perched on a down guy of an electric power pole. At least this time someone else got to view the bird. By far my most exciting rare find was a hen Barrow's Goldeneye at the Bill Burton Fishing Pier State Park in Talbot County on December 11th. I was with my friend Joe Hanfman when we stopped at the pier to scan the gulls. As we prepared to leave I decided to scope the Choptank River and some stone jetties where ducks were diving. That's where the goldeneye was feeding and the rest is history as the bird remained until the end of the year and has been observed by many. The Barrow's Goldeneye was a first Talbot County record. I wish everyone good birding in 2013.

David Cummings

Pink-footed Goose, Brant, White-winged Scoter, Mississippi Kite, Sandhill Crane, Sabine's Gull, Calliope Hummingbird, Sedge Wren, Orange-crowned Warbler, Prothonotary Warbler, Le Conte's Sparrow, Red Crossbill, White-winged Crossbill, Evening Grosbeak

Dave Czaplak (note, this writeup formed the basis of the Montgomery County Year Summary)

2012 was a great year for Montgomery County birds, with special birds turning up from April through December. It began on April 9, with a county first adult Franklin's Gull at Violette's Lock, well photographed, and also seen by Mary Ann Todd, Andy Martin, Mike Ostrowski, Jared Fisher and Dave Powell. April 15 brought an adult Little Gull at Violette's Lock, seen with Mary Ann Todd and Jim Moore. On April 28 Mary Ann and I had fabulous looks at a Yellow Rail at Hughes Hollow. We would see this species again on Assateague in the fall, and we are sure we will never see another! On May 4, Mary Ann and I photographed the breeding plumaged Long-billed Dowitcher that Andy Martin found at the Germantown Soccerplex. May 12 Mary Ann and

I were at Black Hill Regional Park. A brilliant male Western Tanager popped just long enough for photos. On May 21 an Arctic Tern shot by at Violette's Lock, allowing just one photo before it was gone. The next day at Violette's we saw the Red-necked Phalaropes that Jim Moore found. On August 24 I watched a Mississippi Kite cross over River Road. On September 9, Mary Ann and I, along with many others, watched the stunning Sabine's Gull found by Tom Feild at Triadlephia Reservoir.

Hurricanes that pass east of the county are unpredictable, usually bringing nothing, and sometimes big surprises. Sandy on October 30 began at Violette's Lock with the largest flock of Laughing Gulls that I have ever seen in the county. The next nine hours brought a Pomarine Jaeger that lingered for photos, Red Phalarope, Brant, more Brant, and a Black Scoter. The grand finale was late afternoon, when Tim Guida spotted a young Black Skimmer riding the flooding Potomac on a log. Andy Martin, Jared Fisher, Rob Hilton and Lisa Shannon were also there to see this county first. The year wrapped up with the female Rufous Hummer at the Kahn feeder on December 21, two White-winged Crossbills in the Virginia Pines at Boyds on December 28, and Greater White-fronted Goose, number 242 for the year for me, at Little Seneca Reservoir, on December 30. The total number of species seen in the county in 2012 was at least 258.

Tomas Dahlen

Pink-footed Goose, Herald Petrel, Black-capped Petrel, Cory's Shearwater, Audubon's Shearwater, Wilson's Storm-Petrel, White-faced Storm-Petrel, Band-rumped Storm-Petrel, Red-necked Phalarope, Black Tern, Rufous Hummingbird, Evening Grosbeak

Phil Davis

Barnacle Goose, Pink-footed Goose, Virginia's Warbler, Western Grebe

Samuel H. Dyke

Virginia's Warbler, Western Grebe

Fred Fallon

Pink-footed Goose, Barnacle Goose, Virginia's Warbler, Red Phalarope

Jared Fisher

Another great year in Maryland. Victoria and I went crazy this year with a new camera and lens, cycling over our camera's photo counter once, or maybe twice. Together, we got photos of 293 species within Maryland in 2012. Now, we just have to go through them all and figure out which ones to put on the wall.

Kathy Fleming

Barnacle Goose, Razorbill, Pink-footed Goose, Virginia's Warbler, Anhinga, Pomarine Jaeger, Red Phalarope, Wilson's Phalarope, Sabine's Gull, Lincoln's Sparrow, Nelson's Sparrow, Red Crossbill

Ross Geredien

Long-billed Dowitcher, Red Crossbill, LINCOLN'S SPARROW, Long-eared Owl, Anhinga, Virginia's Warbler, Barnacle Goose, Philadelphia Vireo

Another busy year commuting to DC and multiple family commitments left me with little time to chase birds in Maryland this year, so I took to yard-listing, with some nice additions to my 1/10-acre lot including Winter Wren and Pine Siskin. Finally found several nemesi, however, including Long-eared Owl (LIFER) and my state Lincoln's Sparrow and Philadelphia Vireo.

Maren Gimpel

Western Kingbird, Barnacle Goose, Red-necked Greve, Black-headed Gull, Virginia's Warbler, King Rail, Piping Plover, Lark Sparrow, Anhinga, Sabine's Gull, White-winged Crossbill, Red Crossbill, Yellow-headed Blackbird, Cave Swallow

Jim Green

Barnacle Goose, Pomarine Jaeger, Franklin's Gull, Little Gull, Sabine's Gull, Anhinga, Virginia's Warbler

Ron Gutberlet

Barnacle Goose, Western Grebe, Herald Petrel, Black-capped Petrel, White-faced Storm-Petrel, Anhinga, Pomarine Jaeger, Sabine's Gull, Cave Swallow, Virginia's Warbler, Le Conte's Sparrow, Evening Grosbeak I'll never get this thing turned in on time if I fill out this section. Another great year! Congrats to all the MD Big Year record breakers and to others who had exceptional years.

Dan Haas

Barnacle Goose, Virginia's Warbler, Pink-footed Goose, Northern Fulmar, Manx Shearwater, Anhinga, Cave Swallow, Western Grebe

Not planning to have anything special in my home county of Anne Arundel, I found myself amazed in late November to be so close to my own personal best. With a little effort, I eclipsed my previous best and still kept my wife and kids happy by not being out all day and night looking for birds. Thanks Sandy *the storm*. Best bird for me in 2012 was not one, but two Rufous Hummingbirds that decided to drop by on Thanksgiving weekend and stay for the duration!

Matt Hafner

Allen's Hummingbird, Barnacle Goose, Virginia's Warbler, Pink-footed Goose, Herald (Trindade) Petrel, Black-capped Petrel

My Maryland birding year was spectacular with 2 life birds (Barnacle and Pink-footed Goose), 6 state birds, and the best Maryland Pelagic ever! In addition, Harford County was again amazing, with 8 new county birds to follow up last year's 6. Our new house continued to produce great birds with the Henslow's Sparrows across the street being the obvious best. Hope they come back again this year!

Joe Hanfman

Barnacle Goose, Virginia's Warbler, Pink-footed Goose, Herald Petrel, Sabine's Gull, Red Crossbill 2012 was a year that new birds kept arriving. The Pink-footed Goose in Howard County and the pelagic of 8/25 with Herald Petrel, Black-capped Petrel, White-faced Storm-Petrel, and a crazy number of Band-rumped Storm-Petrels were the highlights. I set personal highs with my Maryland year list of 335 and Howard County year list of 231. I ended up with my second highest MD County ticks at 3225 and still got 466 ABA birds.

Elaine Hendricks

Pink-footed Goose, Northern Fulmar, Anhinga, White-faced Ibis, Black-legged Kittiwake, Sabine's Gull, Dovekie, Razorbill, Barn Owl, Virginia's Warbler, Le Conte's Sparrow, Yellow-headed Blackbird

Rob Hilton

Virginia's Warbler in Maryland; Common Raven in DC.

Mark Hoffman

Barnacle Goose, Virginia's Warbler, Pink-footed Goose, Herald Petrel

2012 continued to be a great year for MD state listers!! With three State birds in the first two months of the year (two within four days of each other), it continued the recent string of great rarities. Many thanks to the finders and reporters for each of these birds. My own highlight had to be the August pelagic, and although unlike most I only netted one new species, it was still one of (if not THE) best MD pelagic of all time. Also still chipping away at the photo list.

John Hubbell

Barnacle Goose, Virginia's Warbler, Pink-footed Goose, Band-rumped Storm-Petrel, Herald Petrel, Black-capped Petrel, Evening Grosbeak, Western Grebe

Bill Hubick

Barnacle Goose, Virginia's Warbler, Pink-footed Goose, Anhinga, Western Grebe

2012 was simply a consistently awesome year. My major highlight was, of course, bringing our beautiful daughter Addy into the world. Also standing out among favorite things of 2012 has been the extremely fun and rewarding work on the Maryland Biodiversity Project. I could hardly be any more excited about the project and where it's going to go. Happy New Year, everyone! 2013 is looking like another great year!

Derek Hudgins

Cackling Goose, Horned Lark, Barnacle Goose, Virginia Rail, Fox Sparrow, Peregrine Falcon, Pink-footed Goose, Ring-necked Pheasant, Vesper Sparrow, Anhinga, Black-throated Blue Warbler, Little Blue Heron, Cattle Egret, Sora, Dunlin, Caspian Tern, Marsh Wren, Blue Grosbeak, Bobolink, Least Tern, Bank Swallow, Willow Flycatcher, Lincoln's Sparrow, Yellow-breasted Chat, Upland Sandpiper, Sanderling, Eastern Screech-Owl, Yellow-bellied Flycatcher, Red-breasted Nuthatch, Chestnut-sided Warbler, Warbling Vireo, Tennessee Warbler, Blue-winged Warbler, Buff-breasted Sandpiper, Royal Tern, Tricolored Heron, Common Tern, Sabine's Gull, Least Flycatcher, Baird's Sandpiper, Cape May Warbler, Philadelphia Vireo, Veery, Willet, Black-bellied Plover, American Golden-Plover, Long-billed Dowitcher, Pine Siskin, Hudsonian Godwit, Evening Grosbeak, Red Phalarope, Black Scoter, White-winged Scoter, Brant, Lesser Black-blacked Gull, Brown Pelican, Northern Gannet, Tufted Duck, Barrow's Goldeneye

Highlights include spending a desperate two and half hours scouring the fields near Buckingham Public Landing in a borrowed car before connecting with the Barnacle Goose as my permitted time expired, going to the wrong graveyard on Jennings Chapel Rd before noting the mass of parked cars leading to Pink-footed Goose, an absolutely amazing day in early May at Swan Creek with Robin that had amazing birds at every turn, including a Sandhill Crane flying at eye-level over the marsh, watching the Sabine's Gull soar back and forth over the misty Triadelphia Reservoir at dawn, and my first and long-awaited Brant giving stunning views at Sandy Point.

George Jett

Herald's Petrel - 8/25/12; Black-capped Petrel - 8/25/12; Pink-footed Goose - 2/21/12; Barnacle Goose - 1/11/12; Sabine's Gull - 9/09/12; Cave Swallow - 11/23/12; Virginia Warbler - 2/26/12

See article I wrote for The Maryland Yellowthroat, Vol. 32, No. 5 entitled *The Seabird Trip to Die For.* It describes the See-life Paulagics trip of August 25 where I photographed two new state records for me - Herald and Black-capped Petrels, and many other hard to find seabirds.

David Kidwell

Pink-footed Goose, Barnacle Goose, Virginia's Warbler, Pomarine Jaeger, Wilson's Storm-petrel, Red Crossbill, Northern Saw-whet Owl, and several others!

Focused much of my attention to my ABA list, managing to break the 400 mark in 2012 for the first time. Still managed a respectable 2012 MD list, though.

Dennis Kirkwood

Barnacle Goose, Virginia's Warbler, Sabine's Gull, Cave Swallow

Jane Kostenko

Barnacle Goose, Virginia's Warbler, Western Grebe

Gail Mackiernan

Barnacle Goose, Pink-footed Goose, Western Grebe, Cory's Shearwater, Band-rumped Storm Petrel, Sabine's Gull, Virginia's Warbler, Le Conte's Sparrow. In DC, I added Upland Sandpiper. In Montgomery County, Claycolored Sparrow.

Nancy Magnusson

Virginia's Warbler, Pink-footed Goose, Anhinga, White-faced Ibis, Gull-billed Tern, Herald Petrel, Black-capped Petrel, White-faced Storm-Petrel, Sabine's Gull, Ruff

Joel Martin

Pink-footed Goose, Barnacle Goose, Manx Shearwater, Pomarine Jaeger, Virginia's Warbler, Yellow-headed Blackbird, Red Crossbill

2012 was a remarkable year that will long be remembered by Maryland birders. No season seemed to be lacking in surprises, and many new species were happily added to many birders' state lists. Kudos to Jim Stasz for shattering the old MD Year List record with a mark that will stand for a long, long time! Although I regret missing the fantastic pelagic trip that netted Maryland's first Herald Petrel, I had many personal highlights: the Pink-footed and Barnacle Geese, the unexpected Virginia's Warbler, Le Conte's Sparrow and

Yellow-headed Blackbird in my home county, and to end the year, a finch invasion that finally produced my nemesis MD Red Crossbill. 2013 is already shaping up as another good year, but 2012 will be hard to beat.

Carol McCollough

Western Kingbird, Virginia's Warbler, Sandwich Tern, Upland Sandpiper, White Ibis

With the Virginia's Warbler hanging out 15 minutes from my home I knew I had no excuse to miss it. Multiple trips, several having to occur on weekdays and having to go to work late (and thus stay late with all the attendant annoyances of crossing the Bay Bridge in afternoon rush hour!). Repeated frustration, including being sucked in by one 'individual' who was playing a tape, grrrr. Finally, one morning in excellent company, I happened to be the first person of the day to perceive the bird. A sad event was losing the bottom out of our screech owl nest box and finding 2 unhatched eggs below it. It's repaired now and has an owl in residence. On a kayak trip down the Pocomoke in late April I was able to introduce 5 non-birding cousins to the golden swamp warbler up close and personal. Just past Dumpster Road in Deal Island WMA seeing a Least Bittern step out of the reeds and forage in plain sight. Having a private bird walk with Chris Wood and Jessie Barry (WOW) at Chino Farms (double WOW), and seeing many Dickcissels. Banding pelicans - again - with Dave Brinker and Harry Armistead. An American Bittern slooooowly standing up right next to the car in Richardson's marsh.

Jim Nelson

Marsh Wren

Lou Nielsen

Le Conte's Sparrow, Virginia's Warbler

Paul O'Brien

Barnacle Goose, Pink-footed Goose, Virginia's Warbler

Peter Osenton

Barnacle Goose on 1/16/12, Virginia's Warbler on 2/19/12, Sabine's Gull on 9/9/12.

Rob Ostrowski

Barnacle Goose, Black-legged Kittiwake, Northern Fulmar, Atlantic Puffin, Virginia's Warbler, Pink-footed Goose, Anhinga, Wilson's Phalarope, Sabine's Gull, Cave Swallow, Western Kingbird, Red Crossbill, Longeared Owl

From the warm winter and early arrivals to Superstorm Sandy to a super irruption, there's no doubt that 2012 was one of the most exciting years in Maryland birding. My favorite birding experience was birding the Potomac during Sandy and seeing Pomarine Jaegers, Brant, scoters, and phalaropes flying in and out of Prince George's County. Incredible. Honorable mentions for bird of the year: Barnacle Goose, Western Grebe, and Sabine's Gull.

Dave Palmer

Lark Sparrow, Common Raven, Barnacle Goose, Virginia's Warbler, Razorbill, Pink-footed Goose, White Ibis, Cape May Warbler, Rufous Hummingbird, Evening Grosbeak, White-winged Crossbill, Barrow's Goldeneye

Helen Patton

Pink-footed Goose, Barnacle Goose, Sabine's Gull, Virginia's Warbler, Lark Sparrow, Le Conte's Sparrow

Paul Pisano

Barnacle Goose, Herald (Trinidade) Petrel, Black-capped Petrel, Virginia's Warbler

My favorite sighting for 2012 was of a Common Raven at Kenilworth Aquatic Gardens. This species has been high on my "want" list for DC since the number of sightings had greatly increased over the past few years. The best part about this one was how it was completely unexpected. It didn't happen in Rock Creek Park or upper NW DC. Instead, I was at the Aquatic Gardens on a cold March 31st with Rob Hilton & Lisa Shannon, and we were doing our usual birding/gabbing/birding/gabbing, when all of the sudden this raven flew up the tidal gut opposite the ponds, quite low and easily seen. It left as fast as it appeared, and we never saw it again. Our jaws dropped over the whole experience, being a DC bird for all 3 of us.

Dave Powell

Virginia Warbler, Pink-footed Goose, Franklin's Gull, Anhinga, Sabine's Gull, Evening Grosbeak, Yellow-headed Blackbird

Awesome year! Finally able to see several species I missed in past years. Could have even been better as I missed Barnacle Goose and Western Grebe by a day.

Evelyn Ralston

Little Gull, Sabine's Gull, White Ibis, White-winged Scoter, Black-capped Chickadee, Philadelphia Vireo, Henslow's Sparrow

Derek Richardson

Virginia's Warbler, Brown Pelican, Baird's Sandpiper, Sabine's Gull, Red Crossbill, White-winged Crossbill It was cool to get an identifiable audio recording of Red Crossbill (Type 3) using my iPhone during the Triadelphia Christmas Bird Count.

Bob Ringler

Pink-footed Goose, Virginia's Warbler

Thanks to many friends who helped me to my biggest year in Maryland, surpassing my previous big year of 1976 by five.

Les Roslund

Virginia's Warbler, Saw-whet Owl, White-winged Crossbill, Rufous Hummingbird

My most thrilling birding event of 2012 was getting to participate very early in the viewing and enjoying of the Virginia's Warbler that was found on the grounds of Pickering Creek Audubon Center. The bird was first located by Jim Stasz and Ed Boyd. They relayed their report of 'probable' Virginia's Warbler to Matt Hafner, who sent out the message to the birding community. Dan Haas spotted that message, and knowing that I lived near Pickering Creek, he called me with the report. In 7 minutes after receiving the call, I was standing on a Pickering Creek trail looking at the bird, and thereby becoming the first Talbot County birder to get to see it. Quite a thrilling experience for me - and my sincere thanks to the folks mentioned above, and especially Dan, who took the extra step of seeking me out and giving me the chance to promptly get over to see it.

Russ Ruffing

I added too many state birds (21) to list here, and also added 26 birds to my home (Howard) county list in 2012. I had a very nice year finding some great birds on my own. Easily one of the more unexpected birds was a Mourning Warbler that I found while birding in my yard with Harry Fink on the morning of May 5th. Then on May 18th, Harry and I were scoping Waverly Pond when I heard a clear Alder Flycatcher song coming from a wetland mitigation site across the street in the Howard County Conservancy. The bird only called a few times and was in the company of a Willow Flycatcher, leading me to doubt the ID (in fact, I wrongfully did not report the bird at the time), but thankfully it was later confirmed by Bonnie Ott a couple weeks later. Many birders got to see this little flycatcher. On May 25 I was pleased to find a lone Dunlin, a very tough bird in Howard County, also at Waverly Pond.



Sedge Wren – Cavey Lane Russ Ruffing

October was just awesome, as I shockingly found a Sedge Wren – a life bird for me anywhere – while standing in my yard! The bird was sounding off just across the street in a field on Patapsco State Park property. I would have to say that this was probably the most excited I have ever been in my life over a bird sighting. To find a lifer as a yard bird was completely satisfying. Finding Howard County's 3rd Le Conte's Sparrow on October 25th at the Howard Conservancy, followed the next day by a male Evening Grosbeak at my feeder were just exceptional. At least 60 birders were able to tick the Grosbeak before it departed six days later. On October 31

I discovered that the Black-headed Gull had returned to the Hunt Valley Mall; this bird was still being seen as of March 2013. Like I said, what a great October!

I had a blast adding yard birds this year, and made it a focus to do full yard surveys as many days as I could. This produced a new all-time high yard year list (137) for Howard County, passing the 18-year old record of 130 – and this without seeing one lousy House Sparrow in the yard the entire year!! That's got to be a record in and of itself! Other great yard birds in 2012 included at least three Philadelphia Vireos in early September, a migrating male Prothonotary Warbler on September 8th, a flyover Peregrine Falcon on September 10th, and just in under the wire, a Red Crossbill on December 30th. Looking forward to what 2013 brings!

Mark Schilling

Barrow's Goldeneye, Vesper Sparrow, Upland Sandpiper, Sedge Wren, Anhinga, Sora, Common Gallinule, Red-headed Woodpecker, White Ibis, Lark Sparrow, Razorbill, Pink-footed Goose, Virginia's Warbler, Barnacle Goose, Western Kingbird

I have been trying to build my Kent Island life list, and this year I added Gadwall, Brown Pelican, Clapper Rail, Summer Tanager, Bank Swallow, Sora, Yellow-throated Warbler, Virginia Rail, Great Cormorant. The Sora and Gadwall were in my backyard/community pond/wetland. That eBird patch list now stands at 227. In my neighborhood community eBird patch, this year I added Gadwall, Ring-necked Duck, Brown Pelican, Peregrine Falcon, Black-crowned Night-Heron, Sora, Eastern Screech-Owl, American Pipit, all but the screech owl and pelican from my yard. That list stands at 185.

Kurt Schwarz

Pink-footed Goose, Wilson's Storm-Petrel, Virginia's Warbler, Red Crossbill

Bestest was certainly adding Pink-footed Goose to state and county lists. How often do we get a first state record in Howard? Perhaps second was finding Howard's first Brant since 1959, and only two others got there in time to see it. Documented by photo, the day after Sandy, when I also found two other storm-blown species - Bonaparte's Gull and three female Black Scoters. Others new to my Howard County list, my only serious ones aside from the Brant, were Wilson's Phalarope, and Summer Tanager (twice!).

Fred Shaffer

Barnacle Goose, Virginia's Warbler, Pomarine Jaeger, White-faced Ibis, Herald Petrel (truly unexpected and spectacular!), Pink-footed Goose (overdue, but no less spectacular), Black-capped Petrel, White-faced Storm Petrel, Sabine's Gull (long staying and cooperative), Evening Grosbeak, Western Grebe

My Maryland highlights from 2012 include the August pelagic with its trio of spectacular birds: Herald Petrel, Black-capped Petrel, and White-faced Storm Petrel. It is hard to imagine a better pelagic in Maryland waters, with the great birds starting right at dawn in the off-shore waters. And, I was grateful that the Pink-footed Goose hung around long enough for me to be able to see this first state record. The cooperative Howard County Evening Grosbeak was another fun bird and a long-overdue addition to my state list. And, kayaking on Triadelphia Reservoir to see the Sabine's Gull up close was a rare treat as well. Closer to home, I enjoyed seeing the Black-headed Gull in January at Schoolhouse Pond, enjoyed following the male Blue-winged Teal that summered at Schoolhouse Pond, and was excited to find another Black-headed Gull while kayaking on the Patuxent in November. Lastly, finding the Ruff at Jug Bay in April was another highlight, and kayaking up close to this bird was something that I won't soon forget.

Lisa Shannon

Evening Grosbeak, Red Phalarope, Virginia's Warbler

Jeff Shenot

Barnacle Goose, Pink-footed Goose, Western Grebe, Razorbill, Atlantic Puffin, Sabine's Gull, Western Kingbird, Virginia's Warbler

What a year! It will likely be many years before we see a year with so many firsts and "lifers" for MD birders, but we may need more than 3 species for "bird of the year" list!! Highlights: 1) the crossbill irruption - best show in town! I can't get enough of them. 2) Hurricane Sandy - gave many MD listers a bunch of awesome county birds but sadly, it dealt a cruel blow to much of our mid-Atlantic beloved coastal habitat (luckily MD fared better than NJ). My biggest surprise bird from that event was not a pelagic species but a pair of Common Ravens,

seen at my house at Jug Bay. 3) Finally, I got a Worm-eating Warbler at my house! 4) "Wish I could have a doover" - I will never forgive myself for missing the best pelagic trip in history (we all know which one that was)!!!!

Don Simonson

Two additions to life Yard List on a single day 9/21/2012: Yellow-bellied Flycatcher and Common Raven.

Jo Solem

Pink-footed Goose, Sabine's Gull

Duvall Sollers

Red Crossbill, White-winged Crossbill, Tufted Duck, Barrow's Goldeneye, Red Phalarope, Western Grebe, Long-eared Owl

Leslie Starr

Barnacle Goose, Thayer's Gull, Virginia's Warbler, Pink-footed Goose, Western Grebe, Ruff

Jim Stasz

Virginia's Warbler, Pink-footed Goose, Herald Petrel

Chuck Stirrat

Pink-footed Goose, Razorbill, Lark Sparrow, Virginia's Warbler, Wilson's Warbler, Sabine's Gull Great year of birding in Howard County with the "listers" help. Enjoyed the eruption of winter finches.

Warren Strobel

Barnacle Goose, Black-Legged Kittiwake, Thayer's Gull, Virginia's Warbler, Pink-Footed Goose, Orange-Crowned Warbler, Le Conte's Sparrow, Northern Fulmar, Sedge Wren, Manx Shearwater, Anhingha, Tennessee Warbler, Eurasian Collared-Dove, Yellow-Bellied Flycatcher, Herald Petrel, Black-Capped Petrel, White-Faced Storm Petrel, Arctic Tern, Sabine's Gill, Connecticut Warbler, Nelson's Sparrow, Red Phalarope, Red Crossbill, Western Kingbird

My big year - 316 species. Thanks to each and every one for the help, and good luck in 2013.

Mary Ann Todd

Pink-footed Goose, Barnacle Goose, Tufted Duck, Yellow Rail, Sabine's Gull, Franklin's Gull, Eurasian Collared-Dove, Virginia's Warbler

Anna Urciolo

Anhinga, Yellow-bellied Flycatcher, Sabine's Gull

Mike Walsh

Western Grebe, Common Redpoll, Red Crossbill

Leo Weigant

Virginia's Warbler, Pink-footed Goose, Anhinga, Herald Petrel, Black-capped Petrel, Magnificent Hummingbird The August overnight pelagic trip was a once-in-a-lifetime event, but I will also remember ambling along a path in Governor's Bridge Park and encountering, in bright sunshine, a Connecticut Warbler. This was a best-ever view (of 20+ years birding).

Andrew Wilson

Cattle Egret, Sabine's Gull, Barn Owl, Short-eared Owl, Loggerhead Shrike, Blue-winged Warbler, Common Redpoll

Rarely went birding outside of my home county. Lived in MD for 4 years. Enjoyed the Sabine's Gull at Triadelphia - my longest chase in 2013.

Appendices

Maryland 2012 Comprehensive List

Maryland eBird Report

Maryland Comprehensive List - 2012 observations are indicated) **Species** First Reported Location Observer(s) Black-bellied Whistling-Duck Fulvous Whistling-Duck Pink-footed Goose 2/20/12 Hipsley Mill Rd and Jones Rd - Howard County N. Lund Greater White-fronted Goose 1/2/12 Denton WWTP D. Palmer Snow Goose 1/1/12 Toal Park R. Gutberlet Ross's Goose 1/1/12 Kershner's Pond J. Moore **Brant** 1/1/12 Ocean City D. Czaplak Barnacle Goose 1/9/12 Chester River near Buckingham Landing D. Small and M. Gimpel Chesterville CBC - Millington Cackling Goose 1/1/12 A. Spears Canada Goose 1/1/12 Jug Bay J. Shenot Mute Swan 1/1/12 Arnold D. Perry Trumpeter Swan Hurlock WWTP Tundra Swan 1/1/12 L. and W. Strobel Wood Duck 1/1/12 Greenbelt Lake E. Hendricks Gadwall 1/1/12 Greenbury Point L. Davidson Eurasian Wigeon Chesapeake Bay Environmental Center R. Ostrowski 2/18/12 American Wigeon R. Gutberlet 1/1/12 Toal Park American Black Duck Pickering Creek Audubon Center L. Roslund 1/1/12 Mallard Jug Bay J. Shenot 1/1/12 Blue-winged Teal 1/1/12 Sassafras River - Shellcross Rd. J. Parks, Z. Parks, and T. Holste Cinnamon Teal Northern Shoveler 1/1/12 Pickering Creek Audubon Center L. Roslund Northern Pintail 1/1/12 Pickering Creek Audubon Center Roslund Green-winged Teal 1/1/12 Pickering Creek Audubon Center L. Roslund - Common Teal 2/4/12 Riley Roberts Rd J. Brighton & J. Hubbell Canvasback 1/1/12 Black Hill Regional Park W. & R. Dubois Loch Raven Resevoir Redhead 1/1/12 K. Graff Ring-necked Duck 1/1/12 Pickering Creek Audubon Center L. Roslund **Tufted Duck** 12/16/12 Kent Narrows M. Schillilng V. De Sanctis **Greater Scaup** 1/1/12 Tilghman on the Chesapeake 1/1/12 Lesser Scaup Chesterville CBC - Millington A. Spears King Eider N. Magnusson Common Eider 1/1/12 Ocean City - Inlet N. Magnusson Harlequin Duck 1/1/12 Ocean City - Inlet Surf Scoter 1/1/12 Ocean City D. Czaplak Ocean City - Inlet White-winged Scoter N. Magnusson 1/1/12 **Black Scoter** 1/1/12 Ocean City - Inlet B. Hubick Long-tailed Duck 1/1/12 Lloyd Bowen Rd. T. Harten Bufflehead 1/1/12 Lloyd Bowen Rd. T. Harten Black Walnut Point V. De Sanctis Common Goldeneye 1/1/12 The Elms Environmental Education Center 1/1/12 J. Fisher Barrow's Goldeneye A. Spears 1/1/12 Chesterville CBC - Millington Hooded Merganser R. Johnson Common Merganser 1/1/12 Lake Needwood Red-breasted Merganser 1/1/12 Windemere Farms G. Radcliffe Masked Duck 1/1/12 Hurlock WWTP J. Shenot Ruddy Duck Ring-necked Pheasant 1/15/12 Southwest Area Park K. Graff Ruffed Grouse 3/19/12 Finzel Swamp A. Drauglis Black Walnut Point V. De Sanctis Wild Turkey 1/1/12 Northern Bobwhite 1/1/12 Chino Farms J. Stasz Red-throated Loon 1/1/12 Ocean City D. Czaplak Pacific Loon 12/7/12 Fort Howard Park J. Corcoran T. Harten Common Loon 1/1/12 Lloyd Bowen Rd. Pickering Creek Audubon Center Pied-billed Grebe 1/1/12 L. Roslund Horned Grebe 1/1/12 Lloyd Bowen Rd. T. Harten J. Parks, Z. Parks, and T. Holste Red-necked Grebe 1/1/12 Shellcross Wharft Rd. Assateague NS - Life of the Marsh Trail Eared Grebe 1/30/12 W. Strobel Aechmophorus sp.* S. Housten Western Grebe 11/19/12 Castaways Campground Yellow-nosed Albatross Northern Fulmar 2/11/12 MD Pelagic SeaLife Paulagic Trip Herald Petrel (Trindade) 8/25/12 MD Pelagic SeaLife Paulagic Trip Black-capped Petrel 8/25/12 MD Pelagic Cory's Shearwater 6/2/12 MD Pelagic T. Johnson Cape Verde Shearwater **Great Shearwater** 8/25/12 MD Pelagic SeaLife Paulagic Trip Sooty Shearwater 5/21/12 Ocean City Inlet D. Haas

Maryland Comprehensive List - 2012 observations are indicated) **Species** First Reported Location Observer(s) 3/17/12 Many (Reported by M. Hoffman) Manx Shearwater MD Pelagic shearwater sp. Audubon's Shearwater 8/25/12 MD Pelagic SeaLife Paulagic Trip Wilson's Storm-Petrel 5/12/12 MD Pelagic Many White-faced Storm-Petrel 8/25/12 MD Pelagic SeaLife Paulagic Trip Leach's Storm-Petrel 6/2/12 MD Pelagic T. Johnson Band-rumped Storm-Petrel 8/25/12 MD Pelagic SeaLife Paulagic Trip Northern Gannet 1/1/12 Ocean City D. Czaplak American White Pelican 1/1/12 Blackwater NWR R. Peterson Brown Pelican 1/1/12 Hooper's Island Bridge J. Francis **Neotropic Cormorant Double-crested Cormorant** 1/1/12 Ocean City - Inlet N. Magnusson **Great Cormorant** 1/1/12 Elms Beach Park E. Hendricks Anhinga 5/3/12 Lake Waterford Park, AA Co. Matt Grey Magnificent Frigatebird 1/5/12 Poplar Island American Bittern Least Bittern Point Lookout SP M. Cribb 4/5/12 Great Blue Heron 1/1/12 Jug Bay J. Shenot Fort Frederick SP - Big Pool - White form 6/30/12 M. Johnson **Great Egret** 1/2/12 Ocean City C. Starling Snowy Egret 1/1/12 Chesapeake Bay Environmental Center J. Dennehy Deal Island WMA - Riley Roberts Rd Little Blue Heron 1/25/12 W. Bell 1/8/12 Deal Island WMA - Riley Roberts Rd Tricolored Heron J. Stasz Reddish Egret 2/26/12 F. Shaffer Cattle Egret Parsonsburg Green Heron 1/31/12 Smithsonian Environmental Research Center T. Bell Black-crowned Night-Heron West Ocean City Pond D. Palmer 1/1/12 C. Swenson Yellow-crowned Night-Heron 3/17/12 Jones Falls Trail White Ibis 2/26/12 Riley Roberts Rd. B. Ringler Truitts Landing Glossy Ibis 3/26/12 S. Houston White-faced Ibis 4/20/12 Fairmount WMA (east impoundment) M. Burchett and B. Bangert Roseate Spoonbill Wood Stork Greater Flamingo Black Vulture 1/1/12 Pickering Creek Audubon Center L. Roslund Pickering Creek Audubon Center Turkey Vulture 1/1/12 L. Roslund 1/1/12 Hackett Point B. Ringler Osprey Swallow-tailed Kite Seven Locks Rd and Falls Rd (Mont. Co.) 4/3/12 J. Jaffin Mississippi Kite Soldier's Delight J. Corcoran 5/1/12 Pickering Creek Audubon Center L. Roslund **Bald Eagle** 1/1/12 Northern Harrier 1/1/12 Chester River Field Research Center J. Stasz Sharp-shinned Hawk Chino Farms J. Stasz 1/1/12 Chesterville CBC - Millington Cooper's Hawk 1/1/12 A. Spears Northern Goshawk Red-shouldered Hawk 1/1/12 Chino Farms J. Stasz 3/30/12 Bowie J. Shenot **Broad-winged Hawk** Swainson's Hawk 9/15/12 Swan Harbor G. and H. Armistead Red-tailed Hawk 1/1/12 Chino Farms J. Stasz Rough-legged Hawk 1/7/12 Blackwater NWR R. Borchelt Pickering Creek Audubon Center Golden Eagle 1/1/12 L. Roslund R. Gutberlet, C. Snow, J. Yellow Rail 5/10/12 Somerset County Black Rail 4/18/12 Dorchester Co. J. Stasz Corn Crake Clapper Rail 1/7/12 Ellis Bav WMA J. Stasz King Rail 1/5/12 Fishing Creek Marsh J. Dennehy Virginia Rail 1/1/12 Swan Creek Wetland S. Arnold 1/1/12 D. Czaplak Sora Truitts Landing Purple Gallinule 1/1/12 Eastern Neck NWR B. Peteriohn Common Gallinule American Coot 1/1/12 Arnold D. Perry Limpkin Sandhill Crane 1/3/12 Patuxent Wildlife Research Center J. Chandler Northern Lapwing Black-bellied Plover 1/1/12 Ocean City J. Dunn American Golden-Plover 4/8/12 Truitts Landing J. Stasz Wilson's Plover Semipalmated Plover 4/11/12 Poplar Island Many (Talbot Co. bird club trip)

Maryland Comprehensive List - 2012 observations are indicated) **Species** First Reported Location Observer(s) Piping Plover 2/26/12 Castaways Campground H. Armistead Killdeer 1/1/12 Castaways Campground N. Magnusson American Oystercatcher 1/1/12 Ocean City J. Dunn Black-necked Stilt 4/6/12 Elliott Island Rd. W. Strobel Swan Creek Wetland American Avocet 4/29/12 S. Arnold Patuxent River (AA County) F. Shaffer Spotted Sandpiper 3/15/12 3/30/12 Lilypons Water Gardens M. Welch Solitary Sandpiper **Greater Yellowlegs** 1/1/12 Fairmount WMA M. Walsh 1/1/12 Castaways Campground N. Magnusson Lesser Yellowlegs 1/1/12 Truitts Landing D. Czaplak Upland Sandpiper 4/27/12 Oakland WWTP D. Courtney Whimbrel 4/23/12 Assateague Island NS - Bayside S. Housten Long-billed Curlew Fort Smallwood Park B. Hubick Hudsonian Godwit 8/25/12 Marbled Godwit 4/20/12 Ocean City - Skimmer Island M. Burchett Ocean City - Inlet Ruddy Turnstone 1/1/12 D. Czaplak Ocean City - Skimmer Island Red Knot B. Hubick 1/1/12 N. Magnusson Sanderling 1/1/12 Castaways Campground Semipalmated Sandpipe 4/11/12 Poplar Island Many (Talbot Co. bird club trip Western Sandpiper 2/18/12 Assateague SP - Causeway D. Czaplak Red-necked Stint Little Stint Least Sandpiper 1/15/12 Tilghman Back Creek Park L. Roslund White-rumped Sandpiper 5/11/12 Berlin WWTP M. Hafner Baird's Sandpiper 8/13/12 Poplar Island Tri-county Bird Club Trip Pectoral Sandpiper 3/10/12 Tanyard Marsh R. Gutberlet Purple Sandpiper Ocean City - Inlet D. Czaplak 1/1/12 J. Dunn Dunlin 1/1/12 Ocean City Curlew Sandpiper 4/15/12 Truitts Landing M. Lutmerding Stilt Sandpiper **Buff-breasted Sandpiper** 8/7/12 Murray Sod Farm L. Starr B. Ringler and K. Graff 4/2/12 Hart-Miller Island Short-billed Dowitcher 3/28/12 Poplar Island Many Long-billed Dowitcher 1/1/12 Truitts Landing D. Czaplak B. Hubick Wilson's Snipe 1/1/12 Tanyard Marsh American Woodcock 1/1/12 Pittsville Rd D. Fees Wilson's Phalarope 5/8/12 Fulton Pond J. Green Red-necked Phalarope MD Pelagic 5/12/12 Many MD Pelagic Red Phalarope 5/12/12 Many Salisbury Landfill Laughing Gull 2/24/12 D. Haas Franklin's Gull 4/9/12 Violette's Lock (Mont. Co.) D. Czaplak Little Gull 3/11/12 Lapidum J. Stasz Black-headed Gull 1/1/12 Hunt Valley Mall M.A. Fluke D. Czaplak Bonaparte's Gull 1/1/12 Ocean City Black-tailed Gull Mew Gull 1/1/12 Ring-billed Gull Pickering Creek Audubon Center L. Roslund California Gull 1/1/12 Lloyd Bowen Rd. T. Harten Herring Gull Yellow-legged Gull M. Lutmerding Thaver's Gull 2/11/12 MD Pelagic Iceland Gull Beulah Landfill L. Roslund 1/2/12 Choptank River - Caroline Co. Lesser Black-backed Gull 1/1/12 D. Palmer 1/21/12 Choptank River - Caroline Co. M. Lutmerding Glaucous Gull Great Black-backed Gull 1/1/12 Ocean City D. Czaplak Kelp Gull 9/8/12 Tridelphia Resevoir - Howard Co. T. Field and G. King Sabine's Gull Black-legged Kittiwake 1/2/12 Ocean City D. Czaplak Ross's Gull Gull-billed Tern Assateage NS 5/25/12 D. Yeany Fort Foote Park (Potomac River) Caspian Tern 3/30/12 R. Ostrowski Royal Tern 3/25/12 Point Lookout SP Craig Litteken Sandwich Tern 6/23/12 Hooper's Resaurant (Worcester Co.; private) D. Yeany Roseate Tern 4/4/12 Assateague Island NS - Bayside L. Carpenter Common Tern 5/21/12 Violette's Lock (Mont. Co.) Arctic Tern D. Czaplak 1/1/12 Castaways Campground N. Magnusson Forster's Tern

Maryland Comprehensive List - 2012 observations are indicated) **Species First Reported** Location Observer(s) 4/11/12 Least Tern Eastern Neck NWR D. Small Bridled Tern Sooty Tern Black Tern 5/12/12 MD Pelagic Black Skimmer 4/21/12 Ocean City Inlet C. Litteken South Polar Skua Pomarine Jaeger 2/18/12 D. Czaplak Ocean City Parasitic Jaeger 5/23/12 Assateague NS - South Ocean Beach R. Ostrowski Long-tailed Jaeger Dovekie 1/21/12 Ocean City - 33rd St. J. Stasz Common Murre P. Guris 2/11/12 MD Pelagic Thick-billed Murre 1/16/12 Ocean City - Inlet M. Burchett Black Guillemot Atlantic Puffin 2/11/12 MD Pelagic P. Guris Chesterville CBC - Millington A. Spears Rock Pigeon 1/1/12 **Eurasian Collared-Dove** Williamsport BBC - stop 42 M. Lutmerding 6/14/12 White-winged Dove 5/24/12 Assateague SP - Causeway R. Ostrowski 1/1/12 Chino Farms J. Stasz Mourning Dove Inca Dove Common Ground-Dove Black-billed Cuckoo 4/29/12 J.B. Churchill Allegany Co. Yellow-billed Cuckoo 4/28/12 Silver Spring, Mont. Co. D. Hunter Groove-billed Ani Barn Owl 1/12/12 Prince George's Co. J. Stasz Eastern Screech-Owl Chesterville CBC - Millington 1/1/12 A. Spears Great Horned Owl 1/1/12 Jug Bay J. Shenot Snowy Owl Burrowing Owl Barred Owl 1/1/12 Jug Bay J. Shenot Long-eared Owl Howard Co. J. Shephard 1/26/12 Bull Frog Road, Taneytown Short-eared Owl 1/1/12 S. Lovell Northern Saw-whet Owl J. Shephard 1/26/12 Howard Co. Assateague SP Common Nighthawk 4/17/12 J. Stasz Newark, MD (Worcester Co.) Chuck-will's-widow 4/9/12 M. Hoffman Whip-poor-will 4/2/12 Mt. Olive Church Rd. (Worcester County) M. Hoffman Chimney Swift 3/29/12 Fort Smallwood Park S. Ricicardi and H. Wierenga Green Violetear Ruby-throated Hummingbird 4/10/12 Villas on waters edge R. Edwards Anna's Hummingbird Calliope Hummingbird 11/15/12 Tilghman Island V. De Sanctis Rufous Hummingbird 1/1/12 Silver Spring Homeowner Allen's Hummingbird 1/1/12 Sharpsburg Homeowner Belted Kingfisher 1/1/12 Lloyd Bowen Rd. T. Harten Red-headed Woodpecker 1/1/12 Robert E. Lee Park K. Jenkins Pickering Creek Audubon Center Red-bellied Woodpecker 1/1/12 L. Roslund Yellow-bellied Sapsucker 1/1/12 Chino Farms J.Stasz Downy Woodpecker 1/1/12 Chino Farms J. Stasz Chesterville CBC - Millington Hairy Woodpecker 1/1/12 A. Spears Red-cockaded Woodpecker L. Roslund Northern Flicker 1/1/12 Pickering Creek Audubon Center Pileated Woodpecker Pickering Creek Audubon Center L. Roslund 1/1/12 American Kestrel 1/1/12 Lloyd Bowen Rd. T. Harten Merlin 1/1/12 Lloyd Bowen Rd. T. Harten Gyrfalcon Peregrine Falcon 1/1/12 Llovd Bowen Rd. T. Harten Patuxent River SP - Annapolis Rock Rd. Olive-sided Flycatcher 5/12/12 T. Field Eastern Wood-Pewee 5/1/12 Huntingtown WMA N. Magnusson Yellow-bellied Flycatcher 5/12/12 Huntingtown WMA S. Suter Acadian Flycatcher 4/21/12 Patuxent River Park - Jackson Landing Several Alder Flycatcher 5/12/12 Greenbury Point L. Davidson Willow Flycatcher 5/5/12 Blue Mash Trail J. Pangborn Least Flycatcher 4/29/12 Lilypons Water Gardens A. Wilson Hammond's Flycatcher 1/1/12 Eastern Phoebe Chino Farms J. Stasz Say's Phoebe Vermilion Flycatcher

Maryland Comprehensive List - 2012 observations are indicated) **Species** First Reported Location Observer(s) Ash-throated Flycatcher **Great Crested Flycatcher** 4/15/12 Fort Smallwood Park M. Grey Tropical Kingbird Western Kingbird 1/1/12 Hurlock WWTP B. Hubick, J. Fisher, others Eastern Kingbird 4/15/12 Fort Smallwood Park B. Hubick Gray Kingbird Scissor-tailed Flycatcher Fork-tailed Flycatche 9/19/12 Rt. 32 near Ft. Meade (AA Co. J. Stasz B. Hubick & S. Collins Loggerhead Shrike 1/2/12 Hagerstown Mall 1/1/12 Northern Shrike Chino Farms J. Stasz 3/30/12 Blades Rd. (Worcester Co.) J. Satchell and J. Brighton White-eyed Vireo Bell's Vireo Porters Crossing (Worcester Co.) Yellow-throated Vireo 4/6/12 W. Strobel Blue-headed Vireo 3/23/12 Deep Creek Lake SP C. Skipper Pickering Creek Audubon Center D. Poet Warbling Vireo 4/15/12 Philadelphia Vireo 8/23/12 Wheaton Regional Park J. Shenot Red-eyed Vireo 4/15/12 American Chestnut Land Trust S. Suter Blue Jay 1/1/12 Chino Farms J. Stasz Pickering Creek Audubon Center American Crow 1/1/12 L. Roslund W. Strobel Fish Crow 1/1/12 Annapolis CBC Common Raven 1/2/12 Sugerloaf Count M. Balestri Chesterville CBC - Millington Horned Lark 1/1/12 A. Spears Purple Martin 2/25/12 M. Lutmerding Assateague Tree Swallow 1/1/12 Assateague SP D. Czaplak Northern Rough-winged Swallow J. Stasz 3/11/12 Lapidum Bank Swallow Easton WWTP L. Roslund 4/2/12 Cliff Swallow 3/31/12 Centennial Lake R. Ruffing Cave Swallow 10/30/12 Potomac River - PG County R. Ostrowski Barn Swallow 1/1/12 Sandy Point SP K. Costley Carolina Chickadee 1/1/12 Pickering Creek Audubon Center L. Roslund Black-capped Chickadee 1/6/12 J.B. Churchill Finzel Swamp Boreal Chickadee **Tufted Titmouse** 1/1/12 Chesterville CBC - Millington A. Spears Red-breasted Nuthatch 1/3/12 Loch Raven Resevoir - Skeet and Trap Center K. Graff D. Kidwell White-breasted Nuthatch 1/1/12 Glenn Dale Brown-headed Nuthatch 1/1/12 Lloyd Bowen Rd. T. Harten Chesterville CBC - Millington **Brown Creeper** 1/1/12 A. Spears Rock Wren Carolina Wren 1/1/12 Chesterville CBC - Millington A. Spears Bewick's Wren 1/2/12 S. Deamond House Wren Ocean Pines Winter Wren 1/1/12 Chesterville CBC - Millington A. Spears Sedge Wren 1/7/12 Shorters Wharf M. Lutmerding Marsh Wren Point Lookout SP 1/1/12 J. Fisher Golden-crowned Kinglet 1/1/12 Chino Farms J. Stasz Ruby-crowned Kinglet 1/1/12 Annapolis CBC W. Strobel M. Liebermann Point Lookout SP Blue-gray Gnatcatcher 3/17/12 Northern Wheatear 10/9/12 BWI Airport E. Boyd Eastern Bluebird 1/1/12 Chino Farms J. Stasz Mountain Bluebird Townsend's Solitaire 4/18/12 Milford Mill Park K. Costley Veery Gray-cheeked Thrush 5/1/12 Annapolis, MD D. Haas Bicknell's Thrush 5/26/12 Anne Arundel County B. Hubick Swainson's Thrush 4/26/12 Oxbow Lake, A.A. Co. J .Shephard (via M. Stutzman) Hermit Thrush 1/1/12 Chesterville CBC - Millington A. Spears Wood Thrush 4/16/12 Patuxent Wildlife Research Center T. Guida American Robin Chesterville CBC - Millington A. Spears 1/1/12 Varied Thrush S. Arnold Gray Catbird 1/1/12 Annapolis Landfill Northern Mockingbird 1/1/12 Chesterville CBC - Millington A. Spears Sage Thrasher 1/1/12 Annapolis Landfill S. Arnold **Brown Thrasher** Chesterville CBC - Millington 1/1/12 European Starling A. Spears American Pipit 1/1/12 Pickering Creek Audubon Center L. Roslund **Bohemian Waxwing** Cedar Waxwing 1/1/12 Chesterville CBC - Millington A. Spears

Maryland Comprehensive List - 2012 observations are indicated) **Species** First Reported Location Observer(s) 4/25/12 T. Houghton Blue-winged Warbler Susquehanna SP Golden-winged Warbler 5/12/12 Aaron Run Rd. R. Hoyer Tennessee Warbler 5/4/12 Middle Patuxent Environmental Area H. Fink Orange-crowned Warbler 1/1/12 Waterview - Nanticoke rd J .Stasz Nashville Warbler 1/2/12 Sassafras WMA - Turners Creek Rd. J. Hubbell J. Stasz and E. Boyd Virginia's Warbler 1/26/12 Pickering Creek Audubon Center Northern Parula 1/14/12 W. Friendship, Howard Co. R. Cullison (via J. Hanfman) Yellow Warbler 1/7/12 Vienna - Chapel of Ease Rd. J. Stasz Chestnut-sided Warbler Camp Pacomoth, Queen Anne's Co. S. McCandless 4/28/12 Magnolia Warbler 4/18/12 David Force WMA B. Ott D. Wallace Baker Park, Frederick Cape May Warbler 4/20/12 Black-throated Blue Warbler 4/21/12 American Chestnut Land Trust S. Suter Yellow-rumped Warbler 1/1/12 T. Harten Lloyd Bowen Rd. - Audubon's Warbler 10/11/12 Terrapin Park, QA County H. Vandervort Black-throated Gray Warbler 4/17/12 Sandy Point SP D. Haas Black-throated Green Warbler Townsend's Warbler Blackburnian Warbler 4/21/12 American Chestnut Land Trust S. Suter Yellow-throated Warbler 3/16/12 E.A. Vaughn WMA - North J. Hanfman Pine Warbler 1/7/12 Blackwater NWR E. Carlson Prairie Warbler 1/28/12 Assateague NS - Bayside Campground R. Ostrowski Palm Warbler 1/1/12 Brusca Nursery D. Small Bay-breasted Warbler 4/29/12 Pine Lake/Wheaton Regional Park, Mont. Co. D. Ford Blackpoll Warbler 4/28/12 Hartford Glen T. Houghton Susquehanna SP Cerulean Warbler 4/25/12 T. Houghton Black-and-white Warbler 3/22/12 Old Beech Road M. Walsh Whiton Crossing Rd. (Worcester Co.) American Redstart 4/10/12 S. Housten **Prothonotary Warbler** 4/10/12 Decoursey Bridge Rd. (Dorchester Co.) J. Willey Pocomoke Swamp (Worcester Co.) R. Gutberlet Worm-eating Warbler 4/15/12 Swainson's Warbler Ovenbird 4/3/12 Johnson Rd. TNC property M. Walsh Northern Waterthrush 4/15/12 P. Kreiss Louisiana Waterthrush 3/18/12 Struges Rd. and Nassawango Creek M. Hoffman Kentucky Warbler 4/16/12 Patuxent River Park (Prince George's Co.) P. Kaestner Connecticut Warbler 9/6/12 Elk Neck Sp L. Just Woodstock, MD Mourning Warbler 5/5/12 R. Ruffing Common Yellowthroat Manor Woods Rd R. Gutberlet 1/2/12 Mallard Ln. (Anne Arundel Co.) **Hooded Warbler** 4/15/12 D. Bystrak Wilson's Warbler Chesapeake Bay Environmental Center M. Gimpel 5/1/12 Canada Warbler Milford Mill Park J. Corcoran 5/1/12 Dry Seneca Creek Park M. Bowen Yellow-breasted Chat 4/22/12 Patuxent River Park (Prince George's Co.) Summer Tanager 4/19/12 L. Starr K. Schwarz Scarlet Tanager 4/14/12 Middle Patuxent Environmental Area Western Tanager 5/12/12 Black Hill Regional Park D. Czaplak Green-tailed Towhee Spotted Towhee Eastern Towhee 1/1/12 Chesterville CBC - Millington A. Spears Cassin's Sparrow Bachman's Sparrow A. Spears and J. Gruber American Tree Sparrow 1/1/12 Chesterville CBC - Millington **Chipping Sparrow** 1/1/12 Chino Farms J. Stasz E.A. Vaughn WMA - North D. Czaplak Clay-colored Sparrow 1/1/12 Field Sparrow Chino Farms J. Stasz 1/1/12 Irvine Nature Center Vesper Sparrow 3/11/12 K. Graff Lark Sparrow J. Fisher 1/1/12 Assateague SP Lark Bunting Savannah Sparrow 1/1/12 Chino Farms J. Stasz Grasshopper Sparrow 4/10/12 Chino Farms D. Small Baird's Sparrow Putnam House, Hartford Co. (private) Henslow's Sparrow 4/19/12 M. Hafner Le Conte's Sparrow 3/11/12 Irvine Nature Center K. Costley Nelson's Sparrow 1/8/12 Truitts Landing J. Stasz Saltmarsh Sparrow 1/24/12 Taylors Landing E. Boyd Seaside Sparrow 1/7/12 Ellis Bay WMA J. Stasz Fox Sparrow 1/1/12 Lloyd Bowen Rd. T. Harten Song Sparrow Pickering Creek Audubon Center 1/1/12 L. Roslund Mt. Pleasant Farm Lincoln's Sparrow 1/8/12 B. Ott

Maryland Comprehensive List - 2012 observations are indicated) **Species** First Reported Location Observer(s) Swamp Sparrow 1/1/12 Chesterville CBC - Millington A. Spears White-throated Sparrow 1/1/12 Pickering Creek Audubon Center L. Roslund Harris's Sparrow Golden-crowned Sparrow Chesterville CBC - Millington White-crowned Sparrow 1/1/12 A. Spears L. Roslund Dark-eyed Junco 1/1/12 Pickering Creek Audubon Center Lapland Longspur 1/2/12 New Design Rd. G. Mackiernan Smith's Longspur Chestnut-collared Longspur Chuck Wade Turf Farm J. Hanfman Snow Bunting 1/4/12 Pickering Creek Audubon Center Northern Cardinal 1/1/12 L. Roslund Rose-breasted Grosbeak 4/15/12 American Chestnut Land Trust S. Suter Black-headed Grosbeak 4/10/12 Chestertown, MD N. Martin and W. Ellison Blue Grosbeak Lazuli Bunting 4/4/12 C&O Towpatch (Washington Co.) W. Hale Indigo Bunting 3/2/12 S. Houston Painted Bunting Baltimore Dickcissel 1/24/12 Ridgley - Dean Rd. J. Hanfman Putnam House, Hartford Co. (private) Bobolink 4/20/12 C. Starling Red-winged Blackbird 1/1/12 Chesterville CBC - Millington A. Spears Eastern Meadowlark 1/1/12 Windemere Farms G. Radcliffe Western Meadowlark Hart-Miller Island B. Ringler and K. Graff Yellow-headed Blackbird 9/17/12 Rusty Blackbird 1/1/12 Martinak SP J. Dennehy Brewer's Blackbird Common Grackle 1/1/12 Chesterville CBC - Millington A. Spears **Boat-tailed Grackle** 1/5/12 George Island Landing W. Bell **Brown-headed Cowbird** 1/1/12 Lloyd Bowen Rd. T. Harten Orchard Oriole 4/17/12 Riderwood, Prince George's Co. A. Hedin Bullock's Oriole **Baltimore Oriole** 4/16/12 Rockville, MD J. Moore Pine Grosbeak Purple Finch 1/4/12 Granite Ridge Dr. E. Knight House Finch 1/1/12 Chesterville CBC - Millingtor A. Spears Governor's Bridge Natural Area M. Lutmerding Red Crossbill 9/11/12 - Type 10 Red Crossbill 11/1/12 Pasadena, MD B. Hubick White-winged Crossbill 1/25/12 Allegany Count J. Biser Assateage NSS - Bayside R. Ostrowski Common Redpoll 1/28/12 Hoary Redpoll Pine Siskin 1/14/12 Laurel. MD D. Richardson American Goldfinch 1/1/12 Chino Farms J. Stasz S. McCandless **Evening Grosbeak** 10/24/12 Turkey Point 1/1/12 Chesterville CBC - Millington House Sparrow A. Spears 2012 Total Species: 356

2012 Maryland eBird Stats

Distribution of species and checklists by county and month and change from 2011

Overall, ebirders submitted 58,180 checklists for 354 species in the state of Maryland in 2012.

| County | Species (# Change) | | Checl (% Ch | |
|-----------------|-----------------------|-------|----------------|----------|
| Allegany | 203 | (4) | 862 | (19.6%) |
| Anne Arundel | 275 | (3) | 5,073 | (21.0%) |
| Baltimore | 282 | (20) | 5,408 | (23.4%) |
| Calvert | 240 | (-3) | 972 | (-14.6%) |
| Caroline | 208 | (4) | 858 | (-32.0%) |
| Carroll | 196 | (-8) | 1,026 | (-16.9%) |
| Cecil | 245 | (29) | 1,029 | (28.3%) |
| Charles | 196 | (-19) | 445 | (-34.7%) |
| Dorchester | 264 | (7) | 2,237 | (2.6%) |
| Frederick | 221 | (-4) | 2,551 | (14.3%) |
| Garrett | 208 | (0) | 1,346 | (-6.1%) |
| Harford | 248 | (8) | 1,734 | (27.8%) |
| Howard | 241 | (13) | 5,974 | (54.3%) |
| Kent | 234 | (-8) | 1,901 | (41.8%) |
| Montgomery | 257 | (10) | 5,365 | (24.8%) |
| Prince George's | 251 | (7) | 3,019 | (20.5%) |
| Queen Anne's | 250 | (7) | 2,383 | (25.0%) |
| Somerset | 227 | (-1) | 1,394 | (53.0%) |
| St Mary's | 238 | (-7) | 1,715 | (7.9%) |
| Talbot | 261 | (-6) | 4,155 | (46.1%) |
| Washington | 189 | (-13) | 866 | (-14.6%) |
| Wicomico | 223 | (-10) | 1,527 | (6.0%) |
| Worcester | 306 | (-10) | 6,298 | (1.0%) |
| Total | 5,463 | (23) | 58,138 | (17.8%) |

| | Species | Checklists |
|-----------|-----------------|----------------------|
| Month | (# Change) | (% Change) |
| January | 200 (1 | 4) 6,222 (15.6%) |
| February | 202 (1 | 4) 5,767 (29.2%) |
| March | 207 (2 | 5,706 (3.8%) |
| April | 257 (- | -8) 5,943 (2.1%) |
| May | 274 (| (1) 6,033 (1.5%) |
| June | 244 (- | 3,760 (7.9%) |
| July | 228 (- | 2,848 (5.0%) |
| August | 258 (1 | 8) 4,287 (32.9%) |
| September | 267 (1 | 3) 4,522 (38.5%) |
| October | 262 (| (2) 4,583 (57.9%) |
| November | 235 (| (4) 4,468 (28.4%) |
| December | 192 (- | 4,041 (27.0%) |
| Total | 2,826 (6 | 58,180 (17.9%) |

| Year | Total Checklists | Complete Checklists | Percent Complete |
|------|---------------------|------------------------|---------------------|
| 2012 | 58,180 | 39,278 | 67.5% |
| 2011 | 49,352 | 33,223 | 67.3% |

Most and Least Observed – The following tables list the top 20 most and least observed species in Maryland during 2012 according to the percentage of checklists on which they appear.

| 20 Most Observed Birds of 2012 | | | | | |
|--------------------------------|-------------------------|--|--|--|--|
| Species | Checklist Percentage | | | | |
| Northern Cardinal | 52.91% | | | | |
| Carolina Wren | 45.63% | | | | |
| American Crow | 43.23% | | | | |
| Carolina Chickadee | 42.56% | | | | |
| Tufted Titmouse | 39.63% | | | | |
| American Robin | 38.76% | | | | |
| Blue Jay | 38.63% | | | | |
| Mourning Dove | 37.44% | | | | |
| Canada Goose | 37.19% | | | | |
| American Goldfinch | 36.49% | | | | |
| Red-bellied Woodpecker | 36.37% | | | | |
| Turkey Vulture | 34.82% | | | | |
| Downy Woodpecker | 32.70% | | | | |
| European Starling | 31.70% | | | | |
| Northern Mockingbird | 30.13% | | | | |
| Red-winged Blackbird | 29.76% | | | | |
| Song Sparrow | 29.49% | | | | |
| Great Blue Heron | 28.55% | | | | |
| Mallard | 27.98% | | | | |
| White-throated Sparrow | 24.33% | | | | |

| 20 Least Observed Birds of 2012 | | | | | |
|---------------------------------|-------------------------|--|--|--|--|
| Species | Checklist Percentage | | | | |
| Swallow-tailed Kite | 0.0018% | | | | |
| Western Tanager | 0.0019% | | | | |
| Common Murre | 0.0024% | | | | |
| Painted Bunting | 0.0024% | | | | |
| Swainson's Hawk | 0.0025% | | | | |
| Yellow Rail | 0.0026% | | | | |
| Thayer's Gull | 0.0029% | | | | |
| Allen's Hummingbird | 0.0031% | | | | |
| Herald Petrel | 0.0045% | | | | |
| Atlantic Puffin | 0.0047% | | | | |
| Arctic Tern | 0.0066% | | | | |
| Bicknell's Thrush | 0.0095% | | | | |
| Mississippi Kite | 0.0101% | | | | |
| White-winged Dove | 0.0102% | | | | |
| Black Rail | 0.0108% | | | | |
| Black-capped Petrel | 0.0113% | | | | |
| Franklin's Gull | 0.0129% | | | | |
| Audubon's Shearwater | 0.0135% | | | | |
| Eared Grebe | 0.0141% | | | | |
| Parasitic Jaeger | 0.0152% | | | | |

Species Frequency Changes – The following tables show species frequency data in Maryland and changes in frequency between 2011 and 2012 as defined by percentage of ebird checklists. The tables show checklist percentages for four time periods; the five-year average of 2005-2009, 2010, 2011 and 2012. The sample size (# of complete checklists) is also listed for each time period. The final column represents the percentage difference in checklist frequency from 2011 to 2012. The first two tables show the largest increases and decreases in checklist frequency (top 40). These tables are limited to species that appear in at least 0.5% of ebird checklists. **Please note** – Care should be taken not to necessarily assign increases or decreases to changes in a species population. A shift in the pattern of eBird reporting (habitat, season, chasing) will also affect checklist frequencies.

| Largest increases in species frequencies from 2011 to 2012 according to eBird data | | | | | | |
|--|-----------|----------|----------|----------|-----------|--|
| | 2005-2009 | 2010 | 2011 | 2012 | Change | |
| | (43,513) | (25,759) | (33,223) | (39,278) | from 2011 | |
| Red-breasted Nuthatch | 3.30% | 3.31% | 1.36% | 6.99% | 413.84% | |
| Pine Siskin | 2.41% | 1.02% | 0.60% | 2.92% | 387.34% | |
| Purple Finch | 2.19% | 2.09% | 0.70% | 2.25% | 221.25% | |
| Blackburnian Warbler | 0.57% | 0.51% | 0.57% | 0.89% | 56.69% | |
| Swainson's Thrush | 1.18% | 1.09% | 0.82% | 1.27% | 55.14% | |
| Golden-crowned Kinglet | 5.50% | 4.78% | 3.73% | 5.66% | 51.64% | |
| Blue-headed Vireo | 1.25% | 1.24% | 0.98% | 1.38% | 40.70% | |
| Rose-breasted Grosbeak | 1.60% | 1.12% | 1.14% | 1.55% | 36.35% | |
| Winter Wren | 3.13% | 2.49% | 2.72% | 3.69% | 35.66% | |
| Cedar Waxwing | 11.18% | 8.95% | 9.06% | 12.18% | 34.48% | |
| Magnolia Warbler | 2.90% | 3.48% | 3.13% | 4.20% | 34.04% | |
| Black-throated Green Warbler | 2.36% | 2.09% | 2.07% | 2.76% | 33.48% | |
| Carolina Wren | 41.84% | 31.76% | 34.47% | 45.63% | 32.36% | |
| Eastern Phoebe | 12.32% | 10.20% | 9.27% | 12.22% | 31.85% | |
| Yellow-throated Warbler | 0.99% | 1.12% | 1.20% | 1.58% | 31.23% | |
| Pine Warbler | 3.39% | 4.27% | 3.96% | 5.11% | 28.93% | |
| Chestnut-sided Warbler | 1.73% | 1.86% | 1.84% | 2.37% | 28.67% | |
| Field Sparrow | 8.33% | 6.31% | 7.15% | 9.19% | 28.48% | |
| Common Raven | 1.40% | 1.20% | 1.17% | 1.50% | 28.26% | |
| Blue-winged Teal | 1.15% | 1.10% | 1.26% | 1.61% | 27.71% | |
| Eastern Wood-Pewee | 9.35% | 9.70% | 9.07% | 11.51% | 26.91% | |
| Wilson's Snipe | 1.42% | 1.21% | 1.41% | 1.76% | 24.71% | |
| Eastern Towhee | 15.51% | 14.51% | 12.42% | 15.47% | 24.54% | |
| White-breasted Nuthatch | 23.53% | 21.38% | 19.41% | 24.09% | 24.13% | |
| Black-capped Chickadee | 1.52% | 1.74% | 1.29% | 1.59% | 23.31% | |
| Swamp Sparrow | 6.69% | 5.25% | 6.33% | 7.74% | 22.34% | |
| Baltimore Oriole | 4.89% | 4.03% | 3.93% | 4.79% | 21.88% | |
| Eastern Bluebird | 20.74% | 19.02% | 19.43% | 23.62% | 21.58% | |
| Louisiana Waterthrush | 2.01% | 1.80% | 1.83% | 2.22% | 21.12% | |
| Great Crested Flycatcher | 5.98% | 6.90% | 7.25% | 8.75% | 20.68% | |
| Red-bellied Woodpecker | 32.84% | 32.72% | 30.31% | 36.37% | 20.00% | |
| Blue Jay | 41.38% | 37.65% | 32.27% | 38.63% | 19.71% | |
| Ovenbird | 4.66% | 4.79% | 4.49% | 5.36% | 19.36% | |
| Tufted Titmouse | 37.80% | 37.44% | 33.41% | 39.63% | 18.63% | |
| Willow Flycatcher | 0.94% | 0.96% | 0.73% | 0.86% | 18.28% | |
| Brown Creeper | 3.26% | 2.69% | 2.63% | 3.10% | 17.80% | |
| Ruby-crowned Kinglet | 7.83% | 5.81% | 5.31% | 6.23% | 17.40% | |
| Belted Kingfisher | 12.11% | 10.76% | 10.93% | 12.80% | 17.13% | |
| Barred Owl | 2.32% | 2.21% | 1.93% | 2.26% | 16.96% | |
| Wood Thrush | 7.48% | 7.23% | 5.75% | 6.73% | 16.95% | |

| Largest declines in species frequencies from 2010 to 2011 according to eBird data | | | | | | | |
|---|-----------|----------|----------|----------|-----------|--|--|
| | 2005-2009 | 2010 | 2011 | 2012 | Change | | |
| | (43,513) | (25,759) | (33,223) | (39,278) | from 2011 | | |
| Canvasback | 2.37% | 2.25% | 2.70% | 1.23% | -54.60% | | |
| Redhead | 1.20% | 0.99% | 1.62% | 0.83% | -48.68% | | |
| Greater Scaup | 2.13% | 1.97% | 2.29% | 1.21% | -47.26% | | |
| Mute Swan | 3.06% | 2.17% | 1.49% | 0.84% | -43.39% | | |
| Black-bellied Plover | 1.42% | 1.13% | 1.48% | 0.96% | -35.27% | | |
| Sanderling | 1.89% | 1.38% | 1.87% | 1.24% | -33.86% | | |
| Snow Goose | 1.77% | 1.91% | 1.49% | 1.01% | -32.18% | | |
| Bank Swallow | 1.21% | 1.26% | 1.43% | 0.98% | -31.69% | | |
| Ruddy Turnstone | 1.34% | 1.06% | 1.43% | 0.99% | -31.13% | | |
| Common Goldeneye | 2.63% | 2.28% | 2.28% | 1.63% | -28.55% | | |
| Tundra Swan | 3.43% | 3.52% | 3.58% | 2.59% | -27.67% | | |
| Surf Scoter | 2.62% | 1.88% | 1.87% | 1.38% | -25.99% | | |
| Semipalmated Plover | 1.67% | 2.15% | 2.28% | 1.69% | -25.70% | | |
| Tricolored Heron | 0.81% | 1.26% | 1.19% | 0.91% | -23.92% | | |
| Semipalmated Sandpiper | 1.82% | 2.72% | 2.98% | 2.27% | -23.90% | | |
| Common Tern | 1.58% | 1.27% | 1.83% | 1.40% | -23.42% | | |
| Red-breasted Merganser | 2.63% | 1.94% | 2.38% | 1.84% | -22.72% | | |
| Least Sandpiper | 3.23% | 4.78% | 4.22% | 3.26% | -22.65% | | |
| Willet | 1.30% | 1.12% | 1.48% | 1.17% | -21.25% | | |
| Grasshopper Sparrow | 1.65% | 2.00% | 2.66% | 2.11% | -20.71% | | |
| Common Merganser | 2.76% | 3.24% | 2.56% | 2.03% | -20.58% | | |
| Royal Tern | 2.45% | 2.27% | 3.09% | 2.46% | -20.34% | | |
| Forster's Tern | 4.51% | 4.60% | 5.98% | 4.78% | -20.14% | | |
| Laughing Gull | 8.33% | 9.20% | 11.03% | 8.83% | -19.98% | | |
| Long-tailed Duck | 2.57% | 1.96% | 1.77% | 1.42% | -19.92% | | |
| Horned Grebe | 2.70% | 1.71% | 3.16% | 2.57% | -18.81% | | |
| Pectoral Sandpiper | 1.27% | 1.95% | 1.47% | 1.20% | -18.48% | | |
| Caspian Tern | 2.50% | 2.41% | 3.40% | 2.80% | -17.67% | | |
| Eastern Screech-Owl | 1.01% | 1.26% | 1.10% | 0.92% | -16.51% | | |
| Great Egret | 6.55% | 7.57% | 8.57% | 7.19% | -16.16% | | |
| American Black Duck | 7.10% | 7.38% | 7.89% | 6.64% | -15.91% | | |
| Northern Harrier | 3.65% | 3.91% | 4.07% | 3.45% | -15.23% | | |
| Ring-necked Duck | 5.05% | 4.58% | 5.55% | 4.73% | -14.84% | | |
| Spotted Sandpiper | 3.23% | 3.54% | 3.71% | 3.17% | -14.65% | | |
| Brown Pelican | 1.69% | 1.19% | 2.10% | 1.79% | -14.62% | | |
| Horned Lark | 2.65% | 3.40% | 3.26% | 2.79% | -14.50% | | |
| Bonaparte's Gull | 1.87% | 1.19% | 1.84% | 1.60% | -12.81% | | |
| Lesser Yellowlegs | 2.82% | 3.62% | 3.48% | 3.04% | -12.72% | | |
| Bufflehead | 9.39% | 8.26% | 9.73% | 8.51% | -12.59% | | |
| Green-winged Teal | 3.69% | 3.66% | 4.54% | 3.98% | -12.34% | | |

TAXONOMIC ORDER – ALL SPECIES

| Common Name | 2005-2009 | 2010 | 2011 | 2012 | % Change |
|------------------------------------|-----------|----------|----------|----------|-----------|
| | (43,513) | (25,759) | (33,223) | (39,278) | from 2011 |
| Greater White-fronted Goose | 0.16% | 0.24% | 0.14% | 0.09% | -37.65% |
| Snow Goose | 1.77% | 1.91% | 1.49% | 1.01% | -32.18% |
| Ross's Goose | 0.15% | 0.11% | 0.14% | 0.08% | -39.41% |
| Brant | 1.11% | 1.09% | 1.04% | 1.12% | 7.93% |
| Cackling Goose | 0.67% | 0.69% | 0.49% | 0.51% | 3.25% |
| Canada Goose | 37.71% | 37.63% | 36.89% | 37.19% | 0.83% |
| Mute Swan | 3.06% | 2.17% | 1.49% | 0.84% | -43.39% |
| Tundra Swan | 3.43% | 3.52% | 3.58% | 2.59% | -27.67% |
| Wood Duck | 8.51% | 8.62% | 8.01% | 7.93% | -0.96% |
| Gadwall | 2.90% | 3.02% | 3.59% | 3.48% | -3.16% |
| Eurasian Wigeon | 0.18% | 0.05% | 0.11% | 0.13% | 21.36% |
| American Wigeon | 3.11% | 2.86% | 3.25% | 3.01% | -7.51% |
| American Black Duck | 7.10% | 7.38% | 7.89% | 6.63% | -15.91% |
| Mallard | 29.54% | 29.39% | 29.32% | 27.98% | -4.55% |
| Blue-winged Teal | 1.15% | 1.10% | 1.26% | 1.61% | 27.71% |
| Northern Shoveler | 2.50% | 2.44% | 3.13% | 3.15% | 0.78% |
| Northern Pintail | 2.12% | 1.66% | 1.95% | 1.95% | 0.15% |
| Green-winged Teal | 3.69% | 3.66% | 4.54% | 3.98% | -12.34% |
| Canvasback | 2.37% | 2.25% | 2.70% | 1.23% | -54.60% |
| Redhead | 1.20% | 0.99% | 1.62% | 0.83% | -48.68% |
| Ring-necked Duck | 5.05% | 4.58% | 5.55% | 4.73% | -14.84% |
| Greater Scaup | 2.13% | 1.97% | 2.29% | 1.21% | -47.26% |
| Lesser Scaup | 3.64% | 3.00% | 3.30% | 3.20% | -3.17% |
| Common Eider | 0.27% | 0.41% | 0.23% | 0.17% | -27.39% |
| Harlequin Duck | 0.16% | 0.22% | 0.36% | 0.15% | -58.25% |
| Surf Scoter | 2.62% | 1.88% | 1.87% | 1.38% | -25.99% |
| White-winged Scoter | 0.60% | 0.49% | 0.55% | 0.31% | -43.73% |
| Black Scoter | 0.97% | 0.89% | 0.96% | 0.62% | -35.79% |
| Long-tailed Duck | 2.57% | 1.96% | 1.77% | 1.42% | -19.92% |
| Bufflehead | 9.39% | 8.26% | 9.73% | 8.51% | -12.59% |
| Common Goldeneye | 2.63% | 2.28% | 2.28% | 1.63% | -28.55% |
| Hooded Merganser | 5.38% | 4.97% | 5.00% | 4.48% | -10.38% |
| Common Merganser | 2.76% | 3.24% | 2.56% | 2.03% | -20.58% |
| Red-breasted Merganser | 2.63% | 1.94% | 2.38% | 1.84% | -22.72% |
| Ruddy Duck | 6.12% | 5.87% | 5.04% | 5.81% | 15.19% |
| Northern Bobwhite | 0.67% | 0.55% | 0.71% | 0.64% | -9.42% |
| Ring-necked Pheasant | 0.15% | 0.14% | 0.09% | 0.08% | -6.86% |
| Ruffed Grouse | 0.15% | 0.14% | 0.09% | 0.11% | 22.40% |
| Wild Turkey | 1.30% | 1.66% | 1.73% | 1.56% | -9.74% |
| Red-throated Loon | 1.39% | 0.88% | 0.88% | 1.02% | 15.55% |

| | | | | 2 2 4 4 4 | / |
|---------------------------------|--------|--------|--------|-----------|---------|
| Common Loon | 4.45% | 3.76% | 3.62% | 3.91% | 8.06% |
| Pied-billed Grebe | 4.56% | 3.90% | 5.64% | 6.14% | 8.85% |
| Horned Grebe | 2.70% | 1.71% | 3.16% | 2.57% | -18.81% |
| Red-necked Grebe | 0.46% | 0.08% | 0.22% | 0.04% | -81.46% |
| Eared Grebe | 0.18% | 0.07% | 0.04% | 0.01% | -64.86% |
| Cory's Shearwater | 0.07% | 0.03% | 0.09% | 0.02% | -74.69% |
| Great Shearwater | 0.09% | 0.03% | 0.13% | 0.03% | -78.70% |
| Audubon's Shearwater | 0.05% | 0.03% | 0.05% | 0.01% | -73.06% |
| Wilson's Storm-Petrel | 0.16% | 0.09% | 0.28% | 0.11% | -60.48% |
| Leach's Storm-Petrel | 0.02% | 0.03% | 0.02% | 0.05% | 153.10% |
| Band-rumped Storm-Petrel | 0.00% | 0.03% | 0.01% | 0.02% | 80.38% |
| Northern Gannet | 1.16% | 0.76% | 1.07% | 1.19% | 11.51% |
| Double-crested Cormorant | 13.10% | 13.22% | 16.09% | 15.57% | -3.21% |
| Great Cormorant | 0.31% | 0.22% | 0.37% | 0.26% | -29.47% |
| American White Pelican | 0.34% | 0.45% | 0.30% | 0.24% | -21.57% |
| Brown Pelican | 1.69% | 1.19% | 2.10% | 1.79% | -14.62% |
| American Bittern | 0.28% | 0.17% | 0.22% | 0.19% | -12.18% |
| Least Bittern | 0.38% | 0.25% | 0.38% | 0.20% | -47.88% |
| Great Blue Heron | 25.53% | 26.16% | 26.45% | 28.55% | 7.94% |
| Great Egret | 6.55% | 7.57% | 8.57% | 7.18% | -16.16% |
| Snowy Egret | 2.87% | 3.58% | 4.12% | 3.72% | -9.77% |
| Little Blue Heron | 1.75% | 1.97% | 2.73% | 2.56% | -6.40% |
| Tricolored Heron | 0.81% | 1.26% | 1.19% | 0.91% | -23.92% |
| Cattle Egret | 1.03% | 1.19% | 1.41% | 1.46% | 3.24% |
| Green Heron | 6.09% | 5.19% | 5.70% | 5.62% | -1.33% |
| Black-crowned Night-Heron | 2.25% | 1.97% | 2.25% | 2.45% | 8.95% |
| Yellow-crowned Night-Heron | 0.50% | 0.46% | 0.43% | 0.36% | -15.36% |
| White Ibis | 0.10% | 0.15% | 0.16% | 0.10% | -35.17% |
| Glossy Ibis | 1.02% | 0.92% | 1.19% | 1.10% | -7.97% |
| White-faced Ibis | 0.03% | 0.01% | 0.04% | 0.03% | -24.61% |
| Black Vulture | 13.62% | 14.10% | 13.96% | 14.08% | 0.88% |
| Turkey Vulture | 34.11% | 34.81% | 34.30% | 34.82% | 1.51% |
| Osprey | 11.68% | 14.29% | 14.46% | 13.48% | -6.79% |
| Mississippi Kite | 0.04% | 0.05% | 0.12% | 0.01% | -91.58% |
| Bald Eagle | 12.71% | 15.34% | 15.64% | 16.03% | 2.51% |
| Northern Harrier | 3.65% | 3.91% | 4.07% | 3.45% | -15.23% |
| Sharp-shinned Hawk | 4.95% | 4.52% | 4.13% | 3.68% | -10.86% |
| Cooper's Hawk | 6.90% | 6.65% | 5.40% | 4.94% | -8.60% |
| Red-shouldered Hawk | 12.02% | 11.31% | 10.66% | 11.41% | 6.99% |
| Broad-winged Hawk | 1.12% | 1.32% | 0.92% | 1.05% | 14.65% |
| Red-tailed Hawk | 13.63% | 12.49% | 11.07% | 11.79% | 6.47% |
| Rough-legged Hawk | 0.11% | 0.10% | 0.09% | 0.04% | -58.51% |
| Golden Eagle | 0.20% | 0.14% | 0.12% | 0.22% | 79.91% |
| | | | | | |

| 0.0 | 0.000/ | 4.000/ | 4.270/ | 4 4 40/ | 40.240/ |
|-------------------------|--------|--------|--------|---------|---------|
| Merlin | 0.98% | 1.08% | 1.27% | 1.14% | -10.24% |
| Peregrine Falcon | 1.43% | 1.27% | 1.41% | 1.33% | -5.65% |
| Black Rail | 0.02% | 0.06% | 0.09% | 0.01% | -88.03% |
| Clapper Rail | 0.41% | 0.41% | 0.40% | 0.47% | 18.55% |
| King Rail | 0.12% | 0.14% | 0.19% | 0.16% | -13.52% |
| Virginia Rail | 0.74% | 0.65% | 0.98% | 1.05% | 6.91% |
| Sora | 0.37% | 0.31% | 0.45% | 0.54% | 19.15% |
| Common Gallinule | 0.34% | 0.37% | 0.33% | 0.14% | -57.88% |
| American Coot | 3.58% | 2.81% | 4.83% | 4.31% | -10.77% |
| Black-bellied Plover | 1.42% | 1.13% | 1.48% | 0.96% | -35.27% |
| American Golden-Plover | 0.28% | 0.27% | 0.41% | 0.24% | -41.29% |
| Semipalmated Plover | 1.67% | 2.15% | 2.28% | 1.69% | -25.70% |
| Piping Plover | 0.17% | 0.06% | 0.15% | 0.11% | -27.23% |
| Killdeer | 11.28% | 12.33% | 9.97% | 11.26% | 12.94% |
| American Oystercatcher | 1.15% | 0.85% | 1.26% | 1.19% | -5.16% |
| Black-necked Stilt | 0.37% | 0.22% | 0.39% | 0.18% | -53.67% |
| American Avocet | 0.47% | 0.37% | 0.22% | 0.14% | -37.57% |
| Spotted Sandpiper | 3.23% | 3.54% | 3.71% | 3.17% | -14.65% |
| Solitary Sandpiper | 1.99% | 2.64% | 1.98% | 1.91% | -3.63% |
| Greater Yellowlegs | 3.04% | 3.73% | 3.44% | 3.41% | -0.93% |
| Willet | 1.30% | 1.12% | 1.48% | 1.17% | -21.25% |
| Lesser Yellowlegs | 2.82% | 3.62% | 3.48% | 3.04% | -12.72% |
| Upland Sandpiper | 0.18% | 0.15% | 0.20% | 0.14% | -32.20% |
| Whimbrel | 0.21% | 0.08% | 0.15% | 0.11% | -24.38% |
| Hudsonian Godwit | 0.08% | 0.04% | 0.09% | 0.06% | -28.38% |
| Marbled Godwit | 0.18% | 0.11% | 0.20% | 0.17% | -16.20% |
| Ruddy Turnstone | 1.34% | 1.06% | 1.43% | 0.98% | -31.13% |
| Red Knot | 0.18% | 0.22% | 0.30% | 0.16% | -47.82% |
| Sanderling | 1.89% | 1.38% | 1.87% | 1.24% | -33.86% |
| Semipalmated Sandpiper | 1.82% | 2.72% | 2.98% | 2.27% | -23.90% |
| Western Sandpiper | 0.58% | 0.52% | 0.59% | 0.40% | -32.73% |
| Least Sandpiper | 3.23% | 4.78% | 4.22% | 3.26% | -22.65% |
| White-rumped Sandpiper | 0.55% | 0.48% | 0.64% | 0.21% | -67.71% |
| Baird's Sandpiper | 0.19% | 0.17% | 0.09% | 0.16% | 81.63% |
| Pectoral Sandpiper | 1.27% | 1.95% | 1.47% | 1.20% | -18.48% |
| Purple Sandpiper | 0.60% | 0.48% | 0.48% | 0.34% | -29.87% |
| Dunlin | 1.59% | 1.48% | 1.44% | 1.55% | 7.48% |
| Stilt Sandpiper | 0.56% | 0.62% | 0.45% | 0.30% | -33.82% |
| Buff-breasted Sandpiper | 0.16% | 0.19% | 0.18% | 0.14% | -22.66% |
| Ruff | 0.03% | 0.05% | 0.01% | 0.02% | 97.45% |
| Short-billed Dowitcher | 1.20% | 0.98% | 0.94% | 0.75% | -20.53% |
| Long-billed Dowitcher | 0.16% | 0.13% | 0.07% | 0.11% | 50.14% |
| Wilson's Snipe | 1.42% | 1.21% | 1.41% | 1.76% | 24.71% |
| American Woodcock | 0.53% | 0.37% | 0.48% | 0.52% | 8.14% |
| | 3.3370 | 0.07,0 | 5.1075 | 0.0=/0 | 3.1.70 |

| Wilson's Phalarope | 0.15% | 0.18% | 0.02% | 0.08% | 303.47% |
|--------------------------------|--------|--------|--------|--------|---------|
| Red-necked Phalarope | 0.22% | 0.06% | 0.06% | 0.10% | 65.47% |
| Red Phalarope | 0.03% | 0.04% | 0.05% | 0.13% | 162.47% |
| Black-legged Kittiwake | 0.04% | 0.01% | 0.07% | 0.05% | -25.68% |
| Bonaparte's Gull | 1.87% | 1.19% | 1.84% | 1.60% | -12.81% |
| Black-headed Gull | 0.05% | 0.13% | 0.32% | 0.22% | -30.11% |
| Little Gull | 0.08% | 0.03% | 0.07% | 0.02% | -76.95% |
| Laughing Gull | 8.33% | 9.20% | 11.03% | 8.83% | -19.98% |
| Franklin's Gull | 0.05% | 0.01% | 0.02% | 0.01% | -35.39% |
| Ring-billed Gull | 22.77% | 21.33% | 22.47% | 20.18% | -10.20% |
| Herring Gull | 14.63% | 15.37% | 16.28% | 14.57% | -10.48% |
| Thayer's Gull | 0.04% | 0.02% | 0.00% | 0.00% | #DIV/0! |
| Iceland Gull | 0.13% | 0.12% | 0.17% | 0.08% | -50.65% |
| Lesser Black-backed Gull | 0.82% | 0.63% | 0.89% | 0.58% | -34.51% |
| Glaucous Gull | 0.10% | 0.05% | 0.06% | 0.02% | -62.15% |
| Great Black-backed Gull | 9.68% | 9.47% | 10.42% | 9.50% | -8.86% |
| Least Tern | 1.78% | 1.71% | 2.09% | 2.09% | -0.14% |
| Gull-billed Tern | 0.07% | 0.03% | 0.02% | 0.04% | 100.88% |
| Caspian Tern | 2.50% | 2.41% | 3.40% | 2.80% | -17.67% |
| Black Tern | 0.47% | 0.12% | 0.57% | 0.20% | -64.86% |
| Common Tern | 1.58% | 1.27% | 1.83% | 1.40% | -23.42% |
| Arctic Tern | 0.00% | 0.05% | 0.00% | 0.01% | #DIV/0! |
| Forster's Tern | 4.51% | 4.60% | 5.98% | 4.78% | -20.14% |
| Royal Tern | 2.45% | 2.27% | 3.09% | 2.46% | -20.34% |
| Sandwich Tern | 0.21% | 0.19% | 0.31% | 0.16% | -49.76% |
| Black Skimmer | 0.34% | 0.29% | 0.34% | 0.43% | 26.65% |
| Pomarine Jaeger | 0.02% | 0.01% | 0.01% | 0.08% | 664.57% |
| Parasitic Jaeger | 0.04% | 0.01% | 0.04% | 0.02% | -61.89% |
| Dovekie | 0.07% | 0.00% | 0.03% | 0.05% | 65.64% |
| Razorbill | 0.09% | 0.02% | 0.09% | 0.15% | 65.00% |
| Rock Pigeon | 14.36% | 12.07% | 11.39% | 10.92% | -4.15% |
| Eurasian Collared-Dove | 0.12% | 0.01% | 0.01% | 0.08% | 686.81% |
| Mourning Dove | 49.52% | 40.34% | 34.82% | 37.44% | 7.53% |
| Yellow-billed Cuckoo | 3.79% | 4.31% | 4.41% | 4.08% | -7.46% |
| Black-billed Cuckoo | 0.33% | 0.25% | 0.25% | 0.20% | -21.63% |
| Barn Owl | 0.14% | 0.15% | 0.08% | 0.07% | -10.91% |
| Eastern Screech-Owl | 1.01% | 1.26% | 1.10% | 0.92% | -16.51% |
| Great Horned Owl | 1.23% | 1.15% | 1.21% | 1.30% | 7.63% |
| Barred Owl | 2.32% | 2.21% | 1.93% | 2.26% | 16.96% |
| Long-eared Owl | 0.06% | 0.01% | 0.01% | 0.04% | 295.74% |
| Short-eared Owl | 0.26% | 0.14% | 0.32% | 0.13% | -59.99% |
| Northern Saw-whet Owl | 0.09% | 0.08% | 0.05% | 0.12% | 143.10% |
| Common Nighthawk | | | | | |
| Common Magnetiawa | 0.69% | 0.48% | 0.52% | 0.43% | -17.96% |

| Eastern Whip-por-will 0.17% 0.25% 0.15% 0.15% 9.65% Chimney Swift 11.03% 11.51% 11.22% 11.32% 0.93% Rubous Hummingbird 0.07% 0.10% 0.07% 7.20% 6-6.18% Rufous Hummingbird 0.07% 0.10% 0.07% 0.13% 88.51% Belted Kingfisher 12.11% 10.76% 10.93% 12.80% 7.23% 0.26% Red-headed Woodpecker 1.66% 1.12% 1.32% 1.32% 0.26% Red-bellied Woodpecker 34.69% 30.94% 3.16% 3.69% 16.80% Downy Woodpecker 34.69% 30.08% 28.52% 32.70% 14.66% Northern Flicker 21.21% 19.11% 18.38% 21.33% 16.03% Pileated Woodpecker 10.35% 9.04% 9.81% 11.46% 16.79% Olive-sided Flycatcher 0.13% 9.07% 9.13% 11.60% 16.00% Pileater Wood-Pewee 9.35% 9.70% 9.07% | | | | | | |
|--|---------------------------------|--------|--------|--------|--------|---------|
| Ruby-throated Hummingbird 8.50% 7.24% 7.67% 7.20% 6.18% Rufous Hummingbird 0.07% 0.10% 0.07% 0.13% 88.51% Belted Kingfisher 12.11% 10.76% 10.93% 12.80% 88.51% Red-headed Woodpecker 1.66% 1.12% 1.32% 1.32% 0.26% Red-bellied Woodpecker 4.64% 3.94% 3.16% 36.37% 20.00% Yellow-bellied Sapsucker 4.64% 3.94% 3.16% 3.69% 16.80% Downy Woodpecker 8.85% 7.48% 8.02% 8.32% 3.76% Northern Flicker 10.35% 9.04% 9.81% 11.46% 16.79% Olive-sided Flycatcher 0.13% 0.07% 0.13% 0.15% 16.00% Sastern Wood-Pewee 9.35% 9.70% 9.07% 11.51% 26.91% Yellow-bellied Flycatcher 0.20% 0.29% 0.07% 0.10% 41.91% Alder Flycatcher 0.96% 0.54% 0.96% 0.75% <th>Eastern Whip-poor-will</th> <th>0.17%</th> <th>0.25%</th> <th>0.15%</th> <th>0.16%</th> <th>9.65%</th> | Eastern Whip-poor-will | 0.17% | 0.25% | 0.15% | 0.16% | 9.65% |
| Rufous Hummingbird 0.07% 0.10% 0.07% 0.13% 88.51% Belted Kingfisher 12.11% 10.76% 10.93% 12.80% 17.13% Red-headed Woodpecker 3.66% 1.12% 1.32% 1.32% 0.26% Red-bellied Woodpecker 32.84% 32.72% 30.31% 36.37% 20.00% Yellow-bellied Sapsucker 4.64% 3.94% 3.16% 3.69% 16.80% Downy Woodpecker 3.65% 3.08% 28.52% 32.70% 14.66% Hairy Woodpecker 10.35% 9.04% 9.81% 11.46% 16.03% Pileated Woodpecker 10.35% 9.04% 9.81% 11.46% 16.03% Pileated Woodpecker 10.35% 9.04% 9.81% 11.46% 16.03% Pileated Woodpecker 10.35% 9.04% 9.81% 11.46% 16.03% Olive-sided Flycatcher 0.13% 0.07% 0.13% 0.15% 16.00% Vellow-bellied Flycatcher 9.35% 5.40% 0.07% <t< th=""><th>•</th><th></th><th></th><th></th><th></th><th></th></t<> | • | | | | | |
| Belted Kingfisher 12.11% 10.76% 10.93% 12.80% 17.13% Red-headed Woodpecker 1.66% 1.12% 1.32% 1.32% 0.26% Red-bellied Woodpecker 32.84% 32.72% 30.31% 36.37% 0.20.00% Vellow-bellied Sapsucker 4.64% 3.94% 3.16% 3.69% 16.80% Downy Woodpecker 34.69% 30.08% 28.52% 32.70% 14.66% Hairy Woodpecker 8.58% 7.48% 8.02% 8.32% 3.76% Northern Flicker 21.21% 19.11% 18.38% 21.33% 16.03% Pileated Woodpecker 0.35% 9.04% 9.81% 11.46% 16.09% Pileated Woodpecker 0.13% 0.07% 9.13% 0.15% 16.00% Eastern Brodder Woodpecker 0.13% 0.07% 9.11% 16.00% Eastern Wood-Pewee 9.35% 9.70% 9.07% 11.51% 26.91% Yellow-bellied Flycatcher 0.20% 0.29% 0.07% 0.11% | • | | | | | |
| Red-headed Woodpecker 1.66% 1.12% 1.32% 1.32% 0.26% Red-bellied Woodpecker 32.84% 32.72% 30.31% 36.37% 20.00% Yellow-bellied Sapsucker 4.64% 3.94% 3.16% 3.69% 20.00% Downy Woodpecker 34.69% 30.08% 28.52% 32.70% 14.66% Hairy Woodpecker 8.58% 7.48% 8.02% 8.32% 3.76% Northern Flicker 21.21% 19.11% 18.38% 21.33% 16.03% Pileated Woodpecker 10.35% 9.04% 9.81% 11.46% 16.79% Olive-sided Flycatcher 0.13% 0.07% 0.13% 0.15% 16.00% Sestern Wood-Pewee 9.35% 9.70% 0.13% 0.15% 16.09% Yellow-bellied Flycatcher 0.20% 0.29% 0.07% 0.11% 11.91% Yellow-bellied Flycatcher 0.59% 5.48% 4.99% 5.67% 13.71% Alder Flycatcher 0.19% 0.19% 0.11% 0 | <u> </u> | 0.07% | 0.10% | 0.07% | 0.13% | 88.51% |
| Red-bellied Woodpecker 32.84% 32.72% 30.31% 36.37% 20.00% Yellow-bellied Sapsucker 4.64% 3.94% 3.16% 3.69% 16.80% Downy Woodpecker 34.69% 30.08% 28.52% 32.70% 14.66% Northern Flicker 21.21% 19.11% 18.38% 21.33% 16.03% Pileated Woodpecker 10.35% 9.04% 9.81% 11.46% 16.79% Olive-sided Flycatcher 0.13% 0.07% 0.13% 0.15% 16.00% Eastern Wood-Pewee 9.35% 9.70% 9.07% 11.51% 26.91% Yellow-bellied Flycatcher 0.20% 0.29% 0.07% 0.10% 41.91% Acadian Flycatcher 0.59% 5.48% 4.99% 5.67% 13.71% Alder Flycatcher 0.19% 0.11% 0.19% 71.72% Willow Flycatcher 0.94% 0.96% 0.73% 0.86% 18.28% Least Phylatcher 0.94% 0.96% 0.73% 0.86% 18.28% <th>Belted Kingfisher</th> <th>12.11%</th> <th>10.76%</th> <th>10.93%</th> <th>12.80%</th> <th>17.13%</th> | Belted Kingfisher | 12.11% | 10.76% | 10.93% | 12.80% | 17.13% |
| Yellow-bellied Sapsucker 4.64% 3.94% 3.16% 3.69% 16.80% Downy Woodpecker 34.69% 30.08% 28.52% 32.70% 14.66% Hairy Woodpecker 8.58% 7.48% 8.02% 8.32% 3.76% Northern Flicker 21.21% 19.11% 18.38% 21.33% 16.03% Pileated Woodpecker 10.35% 9.04% 9.81% 11.46% 16.79% Olive-sided Flycatcher 0.13% 0.07% 0.13% 0.15% 16.00% Eastern Wood-Pewee 9.35% 9.70% 9.07% 0.11% 26.91% Yellow-bellied Flycatcher 0.20% 0.29% 0.07% 0.10% 41.91% Acadian Flycatcher 5.59% 5.48% 4.99% 5.67% 13.71% Alder Flycatcher 0.19% 0.19% 0.11% 0.19% 11.51% 26.91% Willow Flycatcher 0.94% 0.96% 0.73% 0.86% 18.28% Least Flycatcher 0.56% 0.52% 0.41% < | Red-headed Woodpecker | 1.66% | 1.12% | 1.32% | 1.32% | 0.26% |
| Downy Woodpecker 34.69% 30.08% 28.52% 32.70% 14.66% Hairy Woodpecker 8.58% 7.48% 8.02% 8.32% 3.76% Northern Flicker 21.21% 19.11% 18.38% 21.33% 16.03% Pileated Woodpecker 10.35% 9.04% 9.81% 11.46% 16.03% Clive-sided Flycatcher 0.13% 0.07% 0.13% 0.15% 16.00% Eastern Wood-Pewee 9.35% 9.70% 9.07% 11.51% 26.91% Yellow-bellied Flycatcher 0.20% 0.29% 0.07% 0.10% 41.91% Acadian Flycatcher 0.19% 0.19% 0.11% 0.19% 71.72% Alder Flycatcher 0.94% 0.96% 0.73% 0.86% 18.28% Least Flycatcher 0.94% 0.96% 0.73% 0.86% 18.28% Least Flycatcher 0.95% 0.52% 0.41% 0.62% 0.25% Eastern Phoebe 12.32% 10.20% 9.27% 12.22% 31.85% | Red-bellied Woodpecker | 32.84% | 32.72% | 30.31% | 36.37% | 20.00% |
| Hairy Woodpecker 8.58% 7.48% 8.02% 8.32% 3.76% Northern Flicker 21.21% 19.11% 18.38% 21.33% 16.03% Pileated Woodpecker 10.35% 9.04% 9.81% 11.46% 16.79% 16.00% 25.54% 0.07% 0.13% 0.15% 16.00% 25.54% 0.00% 0.07% 0.13% 0.15% 16.00% 25.54% 0.07% 0.10% 41.91% Acadian Flycatcher 0.20% 0.29% 0.07% 0.10% 41.91% Acadian Flycatcher 0.19% 0.19% 0.11% 0.19% 71.72% 0.19% 0.11% 0.19% 0.11% 0.19% 0.11% 0.19% 0.11% 0.19% 0.11% 0.19% 0.12% 0.62% 0.56% 0.52% 0.41% 0.62% 50.25% 0.52% 0.41% 0.62% 50.25% 0.52% 0.41% 0.62% 50.25% 0.52% 0.41% 0.62% 50.25% 0.52% 0.41% 0.62% 50.25% 0.52% 0.52% 0.56% 0.52% 0.41% 0.62% 50.25% 0.52% | Yellow-bellied Sapsucker | 4.64% | 3.94% | 3.16% | 3.69% | 16.80% |
| Northern Flicker 21.21% 19.11% 18.38% 21.33% 16.03% Pileated Woodpecker 10.35% 9.04% 9.81% 11.46% 16.79% Olive-sided Flycatcher 0.13% 0.07% 0.13% 0.15% 16.00% Eastern Wood-Pewee 9.35% 9.70% 9.07% 11.51% 26.91% Yellow-bellied Flycatcher 0.20% 0.29% 0.07% 0.10% 41.91% Acadian Flycatcher 5.59% 5.48% 4.99% 5.67% 13.71% Alder Flycatcher 0.19% 0.19% 0.11% 0.19% 71.72% Willow Flycatcher 0.94% 0.96% 0.73% 0.86% 18.28% Least Flycatcher 0.56% 0.52% 0.41% 0.62% 50.25% Eastern Phoebe 12.32% 10.20% 9.27% 12.22% 31.85% Great Crested Flycatcher 5.98% 6.90% 7.25% 8.75% 20.68% Western Kingbird 0.06% 0.01% 0.03% 0.09% <td< th=""><th>Downy Woodpecker</th><th>34.69%</th><th>30.08%</th><th>28.52%</th><th>32.70%</th><th>14.66%</th></td<> | Downy Woodpecker | 34.69% | 30.08% | 28.52% | 32.70% | 14.66% |
| Pileated Woodpecker 10.35% 9.04% 9.81% 11.46% 16.79% Olive-sided Flycatcher 0.13% 0.07% 0.13% 0.15% 16.00% Eastern Wood-Pewee 9.35% 9.70% 9.07% 11.51% 26.91% Yellow-bellied Flycatcher 0.20% 0.29% 0.07% 0.10% 41.91% Acadian Flycatcher 5.59% 5.48% 4.99% 5.67% 13.71% Alder Flycatcher 0.19% 0.11% 0.19% 71.72% Willow Flycatcher 0.94% 0.96% 0.73% 0.86% 18.28% Least Flycatcher 0.56% 0.52% 0.41% 0.62% 50.25% Eastern Phoebe 12.32% 10.20% 9.27% 12.22% 31.85% Great Crested Flycatcher 5.98% 6.90% 7.25% 8.75% 20.68% Western Kingbird 0.06% 0.01% 0.03% 0.09% 195.86% Eastern Kingbird 8.78% 8.74% 8.66% 8.53% -1.52% | Hairy Woodpecker | 8.58% | 7.48% | 8.02% | 8.32% | 3.76% |
| Olive-sided Flycatcher 0.13% 0.07% 0.13% 0.15% 16.00% Eastern Wood-Pewee 9.35% 9.70% 9.07% 11.51% 26.91% Yellow-bellied Flycatcher 0.20% 0.29% 0.07% 0.10% 41.91% Acadian Flycatcher 5.59% 5.48% 4.99% 5.67% 13.71% Alder Flycatcher 0.19% 0.19% 0.11% 0.19% 7.172% Willow Flycatcher 0.94% 0.96% 0.73% 0.86% 18.28% Least Flycatcher 0.56% 0.52% 0.41% 0.62% 50.25% Eastern Phoebe 12.32% 10.20% 9.27% 12.22% 31.85% Great Crested Flycatcher 5.98% 6.90% 7.25% 8.75% 20.68% Western Kingbird 0.06% 0.01% 0.03% 0.09% 195.86% Eastern Kingbird 8.78% 8.74% 8.66% 8.53% -1.52% Loggerhead Shrike 0.06% 0.06% 0.06% 0.06% -46.66 | Northern Flicker | 21.21% | 19.11% | 18.38% | 21.33% | 16.03% |
| Eastern Wood-Pewee 9.35% 9.70% 9.07% 11.51% 26.91% Yellow-bellied Flycatcher 0.20% 0.29% 0.07% 0.10% 41.91% Acadian Flycatcher 5.59% 5.48% 4.99% 5.67% 13.71% Alder Flycatcher 0.19% 0.19% 0.11% 0.19% 71.72% Willow Flycatcher 0.94% 0.96% 0.73% 0.86% 18.28% Least Flycatcher 0.56% 0.52% 0.41% 0.62% 50.25% Eastern Phoebe 12.32% 10.20% 9.27% 12.22% 31.85% Great Crested Flycatcher 5.98% 6.90% 7.25% 8.75% 20.68% Western Kingbird 0.06% 0.01% 0.03% 0.09% 195.86% Eastern Kingbird 8.78% 8.74% 8.66% 8.53% -1.52% Loggerhead Shrike 0.06% 0.05% 0.08% 0.05% -37.23% Northern Shrike 0.11% 0.27% 0.12% 0.06% -46.66% | Pileated Woodpecker | 10.35% | 9.04% | 9.81% | 11.46% | 16.79% |
| Yellow-bellied Flycatcher 0.20% 0.29% 0.07% 0.10% 41.91% Acadian Flycatcher 5.59% 5.48% 4.99% 5.67% 13.71% Alder Flycatcher 0.19% 0.19% 0.11% 0.19% 71.72% Willow Flycatcher 0.94% 0.96% 0.73% 0.86% 18.28% Least Flycatcher 0.56% 0.52% 0.41% 0.62% 50.25% Eastern Phoebe 12.32% 10.20% 9.27% 12.22% 31.85% Great Crested Flycatcher 5.98% 6.90% 7.25% 8.75% 20.68% Western Kingbird 0.06% 0.01% 0.03% 0.09% 19.86% Eastern Kingbird 8.78% 8.74% 8.66% 8.53% -1.52% Loggerhead Shrike 0.06% 0.05% 0.08% 0.05% -37.23% Northern Shrike 0.11% 0.27% 0.12% 0.06% -46.66% White-eyed Vireo 5.51% 6.41% 4.77% 5.32% 11.52% | Olive-sided Flycatcher | 0.13% | 0.07% | 0.13% | 0.15% | 16.00% |
| Acadian Flycatcher 5.59% 5.48% 4.99% 5.67% 13.71% Alder Flycatcher 0.19% 0.19% 0.11% 0.19% 71.72% Willow Flycatcher 0.94% 0.96% 0.73% 0.86% 18.28% Least Flycatcher 0.56% 0.52% 0.41% 0.62% 50.25% Eastern Phoebe 12.32% 10.20% 9.27% 12.22% 31.85% Great Crested Flycatcher 5.98% 6.90% 7.25% 8.75% 20.68% Western Kingbird 0.06% 0.01% 0.03% 0.09% 195.86% Eastern Kingbird 8.78% 8.74% 8.66% 8.53% -1.52% Loggerhead Shrike 0.06% 0.05% 0.08% 0.05% -37.23% Loggerhead Shrike 0.011% 0.27% 0.12% 0.06% -46.66% White-eyed Vireo 5.51% 6.41% 4.77% 5.32% 11.52% Yellow-throated Vireo 1.25% 1.24% 0.98% 1.38% 40.70% | Eastern Wood-Pewee | 9.35% | 9.70% | 9.07% | 11.51% | 26.91% |
| Alder Flycatcher 0.19% 0.19% 0.11% 0.19% 71.72% Willow Flycatcher 0.94% 0.96% 0.73% 0.86% 18.28% Least Flycatcher 0.56% 0.52% 0.41% 0.62% 50.25% Eastern Phoebe 12.32% 10.20% 9.27% 12.22% 31.85% Great Crested Flycatcher 5.98% 6.90% 7.25% 8.75% 20.68% Western Kingbird 0.06% 0.01% 0.03% 0.09% 195.86% Eastern Kingbird 8.78% 8.74% 8.66% 8.53% -1.52% Loggerhead Shrike 0.06% 0.05% 0.08% 0.05% -37.23% Northern Shrike 0.11% 0.27% 0.12% 0.06% -46.66% White-eyed Vireo 5.51% 6.41% 4.77% 5.32% 11.52% Yellow-throated Vireo 1.25% 1.24% 0.98% 1.38% 40.70% Warbling Vireo 1.25% 1.24% 0.98% 1.38% 40.70% | Yellow-bellied Flycatcher | 0.20% | 0.29% | 0.07% | 0.10% | 41.91% |
| Willow Flycatcher 0.94% 0.96% 0.73% 0.86% 18.28% Least Flycatcher 0.56% 0.52% 0.41% 0.62% 50.25% Eastern Phoebe 12.32% 10.20% 9.27% 12.22% 31.85% Great Crested Flycatcher 5.98% 6.90% 7.25% 8.75% 20.68% Western Kingbird 0.06% 0.01% 0.03% 0.09% 195.86% Eastern Kingbird 8.78% 8.74% 8.66% 8.53% -1.52% Loggerhead Shrike 0.06% 0.05% 0.08% 0.05% -37.23% Northern Shrike 0.11% 0.27% 0.12% 0.06% -46.66% White-eyed Vireo 5.51% 6.41% 4.77% 5.32% 11.52% Yellow-throated Vireo 1.25% 1.24% 0.98% 1.38% 40.70% Warbling Vireo 1.25% 1.24% 0.98% 1.38% 40.70% Warbling Vireo 1.37% 1.53% 1.34 1.50% 11.59% | Acadian Flycatcher | 5.59% | 5.48% | 4.99% | 5.67% | 13.71% |
| Least Flycatcher 0.56% 0.52% 0.41% 0.62% 50.25% Eastern Phoebe 12.32% 10.20% 9.27% 12.22% 31.85% Great Crested Flycatcher 5.98% 6.90% 7.25% 8.75% 20.68% Western Kingbird 0.06% 0.01% 0.03% 0.09% 195.86% Eastern Kingbird 8.78% 8.74% 8.66% 8.53% -1.52% Loggerhead Shrike 0.06% 0.05% 0.08% 0.05% -37.23% Northern Shrike 0.11% 0.27% 0.12% 0.06% -46.66% White-eyed Vireo 5.51% 6.41% 4.77% 5.32% 11.52% Yellow-throated Vireo 1.25% 1.24% 0.98% 1.38% 40.70% Blue-headed Vireo 1.25% 1.24% 0.98% 1.38% 40.70% Warbling Vireo 1.37% 1.53% 1.34% 1.50% 11.59% Philadelphia Vireo 1.28% 1.64% 11.56% 13.44% 16.25% </th <th>Alder Flycatcher</th> <th>0.19%</th> <th>0.19%</th> <th>0.11%</th> <th>0.19%</th> <th>71.72%</th> | Alder Flycatcher | 0.19% | 0.19% | 0.11% | 0.19% | 71.72% |
| Eastern Phoebe 12.32% 10.20% 9.27% 12.22% 31.85% Great Crested Flycatcher 5.98% 6.90% 7.25% 8.75% 20.68% Western Kingbird 0.06% 0.01% 0.03% 0.09% 195.86% Eastern Kingbird 8.78% 8.74% 8.66% 8.53% -1.52% Loggerhead Shrike 0.06% 0.05% 0.08% 0.05% -37.23% Northern Shrike 0.11% 0.27% 0.12% 0.06% -46.66% White-eyed Vireo 5.51% 6.41% 4.77% 5.32% 11.52% Yellow-throated Vireo 2.28% 2.12% 2.17% 2.15% -1.06% Blue-headed Vireo 1.25% 1.24% 0.98% 1.38% 40.70% Warbling Vireo 1.37% 1.53% 1.34% 1.50% 11.59% Philadelphia Vireo 0.22% 0.29% 0.20% 0.34% 71.84% Red-eyed Vireo 10.86% 11.64% 11.56% 13.44% 16.25% </th <th>Willow Flycatcher</th> <th>0.94%</th> <th>0.96%</th> <th>0.73%</th> <th>0.86%</th> <th>18.28%</th> | Willow Flycatcher | 0.94% | 0.96% | 0.73% | 0.86% | 18.28% |
| Great Crested Flycatcher 5.98% 6.90% 7.25% 8.75% 20.68% Western Kingbird 0.06% 0.01% 0.03% 0.09% 195.86% Eastern Kingbird 8.78% 8.74% 8.66% 8.53% -1.52% Loggerhead Shrike 0.06% 0.05% 0.08% 0.05% -37.23% Northern Shrike 0.11% 0.27% 0.12% 0.06% -46.66% White-eyed Vireo 5.51% 6.41% 4.77% 5.32% 11.52% Yellow-throated Vireo 2.28% 2.12% 2.17% 2.15% -1.06% Blue-headed Vireo 1.25% 1.24% 0.98% 1.38% 40.70% Warbling Vireo 1.37% 1.53% 1.34% 1.50% 11.59% Philadelphia Vireo 0.22% 0.29% 0.20% 0.34% 71.84% Red-eyed Vireo 10.86% 11.64% 11.56% 13.44% 16.25% Blue Jay 41.38% 37.65% 32.27% 38.63% 19.71% | Least Flycatcher | 0.56% | 0.52% | 0.41% | 0.62% | 50.25% |
| Western Kingbird 0.06% 0.01% 0.03% 0.09% 195.86% Eastern Kingbird 8.78% 8.74% 8.66% 8.53% -1.52% Loggerhead Shrike 0.06% 0.05% 0.08% 0.05% -37.23% Northern Shrike 0.11% 0.27% 0.12% 0.06% -46.66% White-eyed Vireo 5.51% 6.41% 4.77% 5.32% 11.52% Yellow-throated Vireo 2.28% 2.12% 2.17% 2.15% -1.06% Blue-headed Vireo 1.25% 1.24% 0.98% 1.38% 40.70% Warbling Vireo 1.37% 1.53% 1.34% 1.50% 11.59% Philadelphia Vireo 0.22% 0.29% 0.20% 0.34% 71.84% Red-eyed Vireo 10.86% 11.64% 11.56% 13.44% 16.25% Blue Jay 41.38% 37.65% 32.27% 38.63% 19.71% American Crow 43.95% 44.03% 43.34% 43.23% -0.25% | Eastern Phoebe | 12.32% | 10.20% | 9.27% | 12.22% | 31.85% |
| Eastern Kingbird 8.78% 8.74% 8.66% 8.53% -1.52% Loggerhead Shrike 0.06% 0.05% 0.08% 0.05% -37.23% Northern Shrike 0.11% 0.27% 0.12% 0.06% -46.66% White-eyed Vireo 5.51% 6.41% 4.77% 5.32% 11.52% Yellow-throated Vireo 2.28% 2.12% 2.17% 2.15% -1.06% Blue-headed Vireo 1.25% 1.24% 0.98% 1.38% 40.70% Warbling Vireo 1.37% 1.53% 1.34% 1.50% 11.59% Philadelphia Vireo 0.22% 0.29% 0.20% 0.34% 71.84% Red-eyed Vireo 10.86% 11.64% 11.56% 13.44% 16.25% Blue Jay 41.38% 37.65% 32.27% 38.63% 19.71% American Crow 43.95% 44.03% 43.34% 43.23% -0.25% Fish Crow 16.25% 16.20% 16.15% 16.16% 0.09% | Great Crested Flycatcher | 5.98% | 6.90% | 7.25% | 8.75% | 20.68% |
| Loggerhead Shrike 0.06% 0.05% 0.08% 0.05% -37.23% Northern Shrike 0.11% 0.27% 0.12% 0.06% -46.66% White-eyed Vireo 5.51% 6.41% 4.77% 5.32% 11.52% Yellow-throated Vireo 2.28% 2.12% 2.17% 2.15% -1.06% Blue-headed Vireo 1.25% 1.24% 0.98% 1.38% 40.70% Warbling Vireo 1.37% 1.53% 1.34% 1.50% 11.59% Philadelphia Vireo 0.22% 0.29% 0.20% 0.34% 71.84% Red-eyed Vireo 10.86% 11.64% 11.56% 13.44% 16.25% Blue Jay 41.38% 37.65% 32.27% 38.63% 19.71% American Crow 43.95% 44.03% 43.34% 43.23% -0.25% Fish Crow 16.25% 16.20% 16.15% 16.16% 0.09% Common Raven 1.40% 1.20% 1.17% 1.50% 28.26% | Western Kingbird | 0.06% | 0.01% | 0.03% | 0.09% | 195.86% |
| Northern Shrike 0.11% 0.27% 0.12% 0.06% -46.66% White-eyed Vireo 5.51% 6.41% 4.77% 5.32% 11.52% Yellow-throated Vireo 2.28% 2.12% 2.17% 2.15% -1.06% Blue-headed Vireo 1.25% 1.24% 0.98% 1.38% 40.70% Warbling Vireo 1.37% 1.53% 1.34% 1.50% 11.59% Philadelphia Vireo 0.22% 0.29% 0.20% 0.34% 71.84% Red-eyed Vireo 10.86% 11.64% 11.56% 13.44% 16.25% Blue Jay 41.38% 37.65% 32.27% 38.63% 19.71% American Crow 43.95% 44.03% 43.34% 43.23% -0.25% Fish Crow 16.25% 16.20% 16.15% 16.16% 0.09% Common Raven 1.40% 1.20% 1.17% 1.50% 28.26% Horned Lark 2.65% 3.40% 3.26% 2.79% -14.50% No | Eastern Kingbird | 8.78% | 8.74% | 8.66% | 8.53% | -1.52% |
| White-eyed Vireo 5.51% 6.41% 4.77% 5.32% 11.52% Yellow-throated Vireo 2.28% 2.12% 2.17% 2.15% -1.06% Blue-headed Vireo 1.25% 1.24% 0.98% 1.38% 40.70% Warbling Vireo 1.37% 1.53% 1.34% 1.50% 11.59% Philadelphia Vireo 0.22% 0.29% 0.20% 0.34% 71.84% Red-eyed Vireo 10.86% 11.64% 11.56% 13.44% 16.25% Blue Jay 41.38% 37.65% 32.27% 38.63% 19.71% American Crow 43.95% 44.03% 43.34% 43.23% -0.25% Fish Crow 16.25% 16.20% 16.15% 16.16% 0.09% Common Raven 1.40% 1.20% 1.17% 1.50% 28.26% Horned Lark 2.65% 3.40% 3.26% 2.79% -14.50% Northern Rough-winged Sw 4.04% 3.65% 3.92% 4.32% 10.23% | Loggerhead Shrike | 0.06% | 0.05% | 0.08% | 0.05% | -37.23% |
| Yellow-throated Vireo 2.28% 2.12% 2.17% 2.15% -1.06% Blue-headed Vireo 1.25% 1.24% 0.98% 1.38% 40.70% Warbling Vireo 1.37% 1.53% 1.34% 1.50% 11.59% Philadelphia Vireo 0.22% 0.29% 0.20% 0.34% 71.84% Red-eyed Vireo 10.86% 11.64% 11.56% 13.44% 16.25% Blue Jay 41.38% 37.65% 32.27% 38.63% 19.71% American Crow 43.95% 44.03% 43.34% 43.23% -0.25% Fish Crow 16.25% 16.20% 16.15% 16.16% 0.09% Common Raven 1.40% 1.20% 1.17% 1.50% 28.26% Horned Lark 2.65% 3.40% 3.26% 2.79% -14.50% Northern Rough-winged Sw 4.04% 3.65% 3.92% 4.32% 10.23% Purple Martin 5.01% 4.78% 5.70% 5.83% 2.34% <t< th=""><th>Northern Shrike</th><th>0.11%</th><th>0.27%</th><th>0.12%</th><th>0.06%</th><th>-46.66%</th></t<> | Northern Shrike | 0.11% | 0.27% | 0.12% | 0.06% | -46.66% |
| Blue-headed Vireo 1.25% 1.24% 0.98% 1.38% 40.70% Warbling Vireo 1.37% 1.53% 1.34% 1.50% 11.59% Philadelphia Vireo 0.22% 0.29% 0.20% 0.34% 71.84% Red-eyed Vireo 10.86% 11.64% 11.56% 13.44% 16.25% Blue Jay 41.38% 37.65% 32.27% 38.63% 19.71% American Crow 43.95% 44.03% 43.34% 43.23% -0.25% Fish Crow 16.25% 16.20% 16.15% 16.16% 0.09% Common Raven 1.40% 1.20% 1.17% 1.50% 28.26% Horned Lark 2.65% 3.40% 3.26% 2.79% -14.50% Northern Rough-winged Sw 4.04% 3.65% 3.92% 4.32% 10.23% Purple Martin 5.01% 4.78% 5.70% 5.83% 2.34% Tree Swallow 11.08% 11.26% 12.31% 12.31% -0.04% Bar | White-eyed Vireo | 5.51% | 6.41% | 4.77% | 5.32% | 11.52% |
| Warbling Vireo 1.37% 1.53% 1.34% 1.50% 11.59% Philadelphia Vireo 0.22% 0.29% 0.20% 0.34% 71.84% Red-eyed Vireo 10.86% 11.64% 11.56% 13.44% 16.25% Blue Jay 41.38% 37.65% 32.27% 38.63% 19.71% American Crow 43.95% 44.03% 43.34% 43.23% -0.25% Fish Crow 16.25% 16.20% 16.15% 16.16% 0.09% Common Raven 1.40% 1.20% 1.17% 1.50% 28.26% Horned Lark 2.65% 3.40% 3.26% 2.79% -14.50% Northern Rough-winged Sw 4.04% 3.65% 3.92% 4.32% 10.23% Purple Martin 5.01% 4.78% 5.70% 5.83% 2.34% Tree Swallow 11.08% 11.26% 12.31% 12.31% -0.04% Barn Swallow 14.55% 15.45% 17.21% 16.27% -5.48% Clif | Yellow-throated Vireo | 2.28% | 2.12% | 2.17% | 2.15% | -1.06% |
| Philadelphia Vireo 0.22% 0.29% 0.20% 0.34% 71.84% Red-eyed Vireo 10.86% 11.64% 11.56% 13.44% 16.25% Blue Jay 41.38% 37.65% 32.27% 38.63% 19.71% American Crow 43.95% 44.03% 43.34% 43.23% -0.25% Fish Crow 16.25% 16.20% 16.15% 16.16% 0.09% Common Raven 1.40% 1.20% 1.17% 1.50% 28.26% Horned Lark 2.65% 3.40% 3.26% 2.79% -14.50% Northern Rough-winged Sw 4.04% 3.65% 3.92% 4.32% 10.23% Purple Martin 5.01% 4.78% 5.70% 5.83% 2.34% Tree Swallow 11.08% 11.26% 12.31% 12.31% -0.04% Barn Swallow 14.55% 15.45% 17.21% 16.27% -5.48% Cliff Swallow 0.02% 0.01% 0.01% 0.06% 486.09% | Blue-headed Vireo | 1.25% | 1.24% | 0.98% | 1.38% | 40.70% |
| Red-eyed Vireo 10.86% 11.64% 11.56% 13.44% 16.25% Blue Jay 41.38% 37.65% 32.27% 38.63% 19.71% American Crow 43.95% 44.03% 43.34% 43.23% -0.25% Fish Crow 16.25% 16.20% 16.15% 16.16% 0.09% Common Raven 1.40% 1.20% 1.17% 1.50% 28.26% Horned Lark 2.65% 3.40% 3.26% 2.79% -14.50% Northern Rough-winged Sw 4.04% 3.65% 3.92% 4.32% 10.23% Purple Martin 5.01% 4.78% 5.70% 5.83% 2.34% Tree Swallow 11.08% 11.26% 12.31% 12.31% -0.04% Bank Swallow 1.21% 1.26% 1.43% 0.98% -31.69% Barn Swallow 0.72% 0.77% 0.53% 0.57% 7.86% Cave Swallow 0.02% 0.01% 0.01% 0.06% 486.09% | Warbling Vireo | 1.37% | 1.53% | 1.34% | 1.50% | 11.59% |
| Blue Jay 41.38% 37.65% 32.27% 38.63% 19.71% American Crow 43.95% 44.03% 43.34% 43.23% -0.25% Fish Crow 16.25% 16.20% 16.15% 16.16% 0.09% Common Raven 1.40% 1.20% 1.17% 1.50% 28.26% Horned Lark 2.65% 3.40% 3.26% 2.79% -14.50% Northern Rough-winged Sw 4.04% 3.65% 3.92% 4.32% 10.23% Purple Martin 5.01% 4.78% 5.70% 5.83% 2.34% Tree Swallow 11.08% 11.26% 12.31% 12.31% -0.04% Bank Swallow 1.21% 1.26% 1.43% 0.98% -31.69% Barn Swallow 14.55% 15.45% 17.21% 16.27% -5.48% Cliff Swallow 0.72% 0.77% 0.53% 0.57% 7.86% Cave Swallow 0.02% 0.01% 0.01% 0.06% 486.09% | Philadelphia Vireo | 0.22% | 0.29% | 0.20% | 0.34% | 71.84% |
| American Crow 43.95% 44.03% 43.34% 43.23% -0.25% Fish Crow 16.25% 16.20% 16.15% 16.16% 0.09% Common Raven 1.40% 1.20% 1.17% 1.50% 28.26% Horned Lark 2.65% 3.40% 3.26% 2.79% -14.50% Northern Rough-winged Sw 4.04% 3.65% 3.92% 4.32% 10.23% Purple Martin 5.01% 4.78% 5.70% 5.83% 2.34% Tree Swallow 11.08% 11.26% 12.31% 12.31% -0.04% Bank Swallow 1.21% 1.26% 1.43% 0.98% -31.69% Barn Swallow 14.55% 15.45% 17.21% 16.27% -5.48% Cliff Swallow 0.72% 0.77% 0.53% 0.57% 7.86% Cave Swallow 0.02% 0.01% 0.01% 0.06% 486.09% | Red-eyed Vireo | 10.86% | 11.64% | 11.56% | 13.44% | 16.25% |
| Fish Crow 16.25% 16.20% 16.15% 16.16% 0.09% Common Raven 1.40% 1.20% 1.17% 1.50% 28.26% Horned Lark 2.65% 3.40% 3.26% 2.79% -14.50% Northern Rough-winged Sw 4.04% 3.65% 3.92% 4.32% 10.23% Purple Martin 5.01% 4.78% 5.70% 5.83% 2.34% Tree Swallow 11.08% 11.26% 12.31% 12.31% -0.04% Bank Swallow 1.21% 1.26% 1.43% 0.98% -31.69% Barn Swallow 14.55% 15.45% 17.21% 16.27% -5.48% Cliff Swallow 0.72% 0.77% 0.53% 0.57% 7.86% Cave Swallow 0.02% 0.01% 0.01% 0.06% 486.09% | Blue Jay | 41.38% | 37.65% | 32.27% | 38.63% | 19.71% |
| Common Raven 1.40% 1.20% 1.17% 1.50% 28.26% Horned Lark 2.65% 3.40% 3.26% 2.79% -14.50% Northern Rough-winged Sw 4.04% 3.65% 3.92% 4.32% 10.23% Purple Martin 5.01% 4.78% 5.70% 5.83% 2.34% Tree Swallow 11.08% 11.26% 12.31% 12.31% -0.04% Bank Swallow 1.21% 1.26% 1.43% 0.98% -31.69% Barn Swallow 14.55% 15.45% 17.21% 16.27% -5.48% Cliff Swallow 0.72% 0.77% 0.53% 0.57% 7.86% Cave Swallow 0.02% 0.01% 0.01% 0.06% 486.09% | American Crow | 43.95% | 44.03% | 43.34% | 43.23% | -0.25% |
| Horned Lark 2.65% 3.40% 3.26% 2.79% -14.50% Northern Rough-winged Sw 4.04% 3.65% 3.92% 4.32% 10.23% Purple Martin 5.01% 4.78% 5.70% 5.83% 2.34% Tree Swallow 11.08% 11.26% 12.31% 12.31% -0.04% Bank Swallow 1.21% 1.26% 1.43% 0.98% -31.69% Barn Swallow 14.55% 15.45% 17.21% 16.27% -5.48% Cliff Swallow 0.72% 0.77% 0.53% 0.57% 7.86% Cave Swallow 0.02% 0.01% 0.01% 0.06% 486.09% | Fish Crow | 16.25% | 16.20% | 16.15% | 16.16% | 0.09% |
| Northern Rough-winged Sw 4.04% 3.65% 3.92% 4.32% 10.23% Purple Martin 5.01% 4.78% 5.70% 5.83% 2.34% Tree Swallow 11.08% 11.26% 12.31% 12.31% -0.04% Bank Swallow 1.21% 1.26% 1.43% 0.98% -31.69% Barn Swallow 14.55% 15.45% 17.21% 16.27% -5.48% Cliff Swallow 0.72% 0.77% 0.53% 0.57% 7.86% Cave Swallow 0.02% 0.01% 0.01% 0.06% 486.09% | Common Raven | 1.40% | 1.20% | 1.17% | 1.50% | 28.26% |
| Purple Martin 5.01% 4.78% 5.70% 5.83% 2.34% Tree Swallow 11.08% 11.26% 12.31% 12.31% -0.04% Bank Swallow 1.21% 1.26% 1.43% 0.98% -31.69% Barn Swallow 14.55% 15.45% 17.21% 16.27% -5.48% Cliff Swallow 0.72% 0.77% 0.53% 0.57% 7.86% Cave Swallow 0.02% 0.01% 0.01% 0.06% 486.09% | Horned Lark | 2.65% | 3.40% | 3.26% | 2.79% | -14.50% |
| Tree Swallow 11.08% 11.26% 12.31% 12.31% -0.04% Bank Swallow 1.21% 1.26% 1.43% 0.98% -31.69% Barn Swallow 14.55% 15.45% 17.21% 16.27% -5.48% Cliff Swallow 0.72% 0.77% 0.53% 0.57% 7.86% Cave Swallow 0.02% 0.01% 0.01% 0.06% 486.09% | Northern Rough-winged Sw | 4.04% | 3.65% | 3.92% | 4.32% | 10.23% |
| Bank Swallow 1.21% 1.26% 1.43% 0.98% -31.69% Barn Swallow 14.55% 15.45% 17.21% 16.27% -5.48% Cliff Swallow 0.72% 0.77% 0.53% 0.57% 7.86% Cave Swallow 0.02% 0.01% 0.01% 0.06% 486.09% | Purple Martin | 5.01% | 4.78% | 5.70% | 5.83% | 2.34% |
| Barn Swallow 14.55% 15.45% 17.21% 16.27% -5.48% Cliff Swallow 0.72% 0.77% 0.53% 0.57% 7.86% Cave Swallow 0.02% 0.01% 0.01% 0.06% 486.09% | Tree Swallow | 11.08% | 11.26% | 12.31% | 12.31% | -0.04% |
| Cliff Swallow 0.72% 0.77% 0.53% 0.57% 7.86% Cave Swallow 0.02% 0.01% 0.01% 0.06% 486.09% | Bank Swallow | 1.21% | 1.26% | 1.43% | 0.98% | -31.69% |
| Cave Swallow 0.02% 0.01% 0.01% 0.06% 486.09% | Barn Swallow | 14.55% | 15.45% | 17.21% | 16.27% | -5.48% |
| | Cliff Swallow | 0.72% | 0.77% | 0.53% | 0.57% | 7.86% |
| Carolina Chickadee 41.63% 38.57% 36.83% 42.56% 15.57% | Cave Swallow | 0.02% | 0.01% | 0.01% | 0.06% | 486.09% |
| | Carolina Chickadee | 41.63% | 38.57% | 36.83% | 42.56% | 15.57% |

| Black-capped Chickadee 1.52% 1.74% 1.29% 1.59% | 23.31% |
|---|---------|
| Tufted Titmouse 37.80% 37.44% 33.41% 39.63% | 18.63% |
| Red-breasted Nuthatch 3.30% 3.31% 1.36% 6.99% | 413.84% |
| White-breasted Nuthatch 23.53% 21.38% 19.41% 24.09% | 24.13% |
| Brown-headed Nuthatch 1.40% 1.86% 2.23% 2.43% | 9.00% |
| Brown Creeper 3.26% 2.69% 2.63% 3.10% | 17.80% |
| Carolina Wren 41.84% 31.76% 34.47% 45.63% | 32.36% |
| House Wren 9.17% 7.66% 6.57% 6.97% | 6.12% |
| Winter Wren 3.13% 2.49% 2.72% 3.69% | 35.66% |
| Sedge Wren 0.20% 0.10% 0.07% 0.12% | 66.53% |
| Marsh Wren 1.61% 1.46% 1.19% 1.23% | 3.28% |
| Blue-gray Gnatcatcher 9.37% 9.92% 8.88% 10.02% | 12.84% |
| Golden-crowned Kinglet 5.50% 4.78% 3.73% 5.66% | 51.64% |
| Ruby-crowned Kinglet 7.83% 5.81% 5.31% 6.23% | 17.40% |
| Eastern Bluebird 20.74% 19.02% 19.43% 23.62% | 21.58% |
| Veery 1.51% 1.12% 1.06% 1.15% | 8.67% |
| Gray-cheeked Thrush 0.31% 0.18% 0.22% 0.18% | -18.03% |
| Bicknell's Thrush 0.04% 0.02% 0.01% 0.01% | -5.26% |
| Swainson's Thrush 1.18% 1.09% 0.82% 1.27% | 55.14% |
| Hermit Thrush 3.79% 3.43% 2.79% 3.22% | 15.35% |
| Wood Thrush 7.48% 7.23% 5.75% 6.72% | 16.95% |
| American Robin 41.81% 39.40% 35.78% 38.76% | 8.33% |
| Gray Catbird 20.79% 18.70% 19.19% 19.51% | 1.66% |
| Northern Mockingbird 33.87% 29.72% 28.81% 30.13% | 4.57% |
| Brown Thrasher 7.21% 6.82% 6.42% 6.89% | 7.33% |
| European Starling 40.01% 34.32% 32.41% 31.70% | -2.19% |
| American Pipit 1.06% 1.20% 0.95% 0.88% | -7.39% |
| Cedar Waxwing 11.18% 8.95% 9.06% 12.18% | 34.48% |
| Lapland Longspur 0.11% 0.18% 0.09% 0.10% | 9.53% |
| Snow Bunting 0.21% 0.22% 0.25% 0.20% | -19.41% |
| Ovenbird 4.66% 4.79% 4.49% 5.36% | 19.36% |
| Worm-eating Warbler 1.15% 1.05% 1.16% 1.13% | -2.34% |
| Louisiana Waterthrush 2.01% 1.80% 1.83% 2.22% | 21.12% |
| Northern Waterthrush 0.85% 0.97% 0.74% 0.84% | 13.96% |
| Blue-winged Warbler 0.54% 0.37% 0.51% 0.74% | 44.21% |
| Golden-winged Warbler 0.12% 0.08% 0.11% 0.13% | 13.87% |
| Black-and-white Warbler 3.67% 3.69% 3.87% 4.12% | 6.47% |
| Prothonotary Warbler 1.65% 1.65% 1.71% 1.76% | 2.95% |
| Tennessee Warbler 0.38% 0.47% 0.60% 0.83% | 37.56% |
| Orange-crowned Warbler 0.09% 0.12% 0.19% 0.26% | 37.84% |
| Nashville Warbler 0.61% 0.67% 0.70% 0.68% | -2.15% |
| Connecticut Warbler 0.08% 0.12% 0.08% 0.13% | 60.50% |
| Mourning Warbler 0.10% 0.08% 0.06% 0.07% | 23.12% |
| Kentucky Warbler 0.79% 0.66% 0.81% 0.76% | -6.21% |

| Common Yellowthroat | 11.61% | 12.58% | 13.27% | 14.54% | 9.57% |
|-----------------------------|--------|--------|--------|--------|----------|
| Hooded Warbler | 1.59% | 1.22% | 1.18% | 1.18% | 0.02% |
| American Redstart | 4.80% | 5.37% | 5.09% | 5.85% | 14.84% |
| Cape May Warbler | 0.37% | 0.35% | 0.63% | 0.49% | -22.64% |
| Cerulean Warbler | 0.33% | 0.28% | 0.21% | 0.28% | 31.48% |
| Northern Parula | 5.69% | 5.91% | 6.02% | 5.74% | -4.69% |
| Magnolia Warbler | 2.90% | 3.48% | 3.13% | 4.20% | 34.04% |
| Bay-breasted Warbler | 0.29% | 0.36% | 0.28% | 0.37% | 30.48% |
| Blackburnian Warbler | 0.57% | 0.51% | 0.57% | 0.89% | 56.69% |
| Yellow Warbler | 3.51% | 2.96% | 3.12% | 3.14% | 0.73% |
| Chestnut-sided Warbler | 1.73% | 1.86% | 1.84% | 2.37% | 28.67% |
| Blackpoll Warbler | 1.73% | 2.31% | 2.00% | 2.02% | 1.19% |
| Black-throated Blue Warbler | 2.30% | 2.09% | 2.28% | 2.42% | 6.26% |
| Palm Warbler | 2.67% | 2.54% | 2.53% | 2.69% | 6.38% |
| Pine Warbler | 3.39% | 4.27% | 3.96% | 5.11% | 28.93% |
| Yellow-rumped Warbler | 11.16% | 11.43% | 12.37% | 11.86% | -4.16% |
| Yellow-throated Warbler | 0.99% | 1.12% | 1.20% | 1.57% | 31.23% |
| Prairie Warbler | 1.85% | 1.82% | 2.14% | 2.07% | -3.14% |
| Black-throated Green Wa | 2.36% | 2.09% | 2.07% | 2.76% | 33.48% |
| Canada Warbler | 0.57% | 0.79% | 0.77% | 0.77% | -0.10% |
| Wilson's Warbler | 0.27% | 0.29% | 0.27% | 0.30% | 12.93% |
| Yellow-breasted Chat | 1.77% | 1.90% | 2.05% | 1.86% | -9.05% |
| Eastern Towhee | 15.51% | 14.51% | 12.42% | 15.47% | 24.54% |
| American Tree Sparrow | 0.64% | 0.73% | 0.53% | 0.34% | -35.65% |
| Chipping Sparrow | 13.83% | 15.13% | 15.20% | 17.74% | 16.74% |
| Clay-colored Sparrow | 0.08% | 0.03% | 0.23% | 0.13% | -45.44% |
| Field Sparrow | 8.33% | 6.31% | 7.15% | 9.19% | 28.48% |
| Vesper Sparrow | 0.36% | 0.28% | 0.28% | 0.41% | 46.70% |
| Lark Sparrow | 0.06% | 0.01% | 0.16% | 0.11% | -33.17% |
| Savannah Sparrow | 3.25% | 3.18% | 3.24% | 3.36% | 3.62% |
| Grasshopper Sparrow | 1.65% | 2.00% | 2.66% | 2.11% | -20.71% |
| Henslow's Sparrow | 0.21% | 0.07% | 0.12% | 0.25% | 107.46% |
| Nelson's Sparrow | 0.07% | 0.07% | 0.12% | 0.08% | -34.57% |
| Saltmarsh Sparrow | 0.24% | 0.21% | 0.20% | 0.17% | -14.10% |
| Seaside Sparrow | 0.62% | 0.63% | 0.58% | 0.57% | -1.85% |
| Fox Sparrow | 2.09% | 2.19% | 1.60% | 1.86% | 16.24% |
| Song Sparrow | 33.81% | 27.63% | 28.11% | 29.49% | 4.91% |
| Lincoln's Sparrow | 0.58% | 0.55% | 0.44% | 0.70% | 59.79% |
| Swamp Sparrow | 6.69% | 5.25% | 6.33% | 7.74% | 22.34% |
| White-throated Sparrow | 25.44% | 23.52% | 21.14% | 24.33% | 15.09% |
| White-crowned Sparrow | 2.19% | 2.35% | 1.77% | 1.89% | 6.87% |
| Dark-eyed Junco | 19.84% | 17.13% | 16.06% | 16.80% | 4.62% |
| Summer Tanager | 0.81% | 1.05% | 1.09% | 1.08% | -1.35% |
| Scarlet Tanager | 5.01% | 5.04% | 5.14% | 5.83% | 13.37% |
| | * * | | * | | <u> </u> |

| 55.76% | 52.04% | 48.73% | 52.91% | 8.57% |
|--------|---|---|---|---|
| 1.60% | 1.12% | 1.14% | 1.55% | 36.35% |
| 3.30% | 4.17% | 5.20% | 4.95% | -4.85% |
| 10.33% | 11.94% | 12.72% | 13.39% | 5.27% |
| 0.27% | 0.23% | 1.04% | 0.48% | -54.09% |
| 1.09% | 1.20% | 1.42% | 1.26% | -11.39% |
| 29.00% | 30.86% | 30.01% | 29.76% | -0.84% |
| 3.09% | 2.63% | 2.71% | 2.61% | -3.80% |
| 0.01% | 0.03% | 0.02% | 0.03% | 60.89% |
| 1.13% | 0.83% | 0.87% | 0.81% | -6.40% |
| 28.66% | 24.74% | 21.16% | 20.27% | -4.18% |
| 1.16% | 1.16% | 1.55% | 1.44% | -7.22% |
| 15.23% | 12.91% | 11.67% | 12.79% | 9.63% |
| 3.95% | 4.47% | 4.61% | 4.90% | 6.34% |
| 4.89% | 4.03% | 3.93% | 4.79% | 21.88% |
| 2.19% | 2.09% | 0.70% | 2.25% | 221.25% |
| 30.78% | 24.44% | 20.66% | 21.62% | 4.64% |
| 0.39% | 0.02% | 0.00% | 0.35% | 12741.98% |
| 2.41% | 1.02% | 0.60% | 2.92% | 387.34% |
| 41.87% | 38.31% | 31.56% | 36.49% | 15.61% |
| 0.03% | 0.01% | 0.00% | 0.15% | 15279.00% |
| 28.37% | 21.56% | 17.85% | 16.04% | -10.13% |
| | 1.60% 3.30% 10.33% 0.27% 1.09% 29.00% 3.09% 0.01% 1.13% 28.66% 1.16% 15.23% 3.95% 4.89% 2.19% 30.78% 0.39% 2.41% 41.87% 0.03% | 1.60% 1.12% 3.30% 4.17% 10.33% 11.94% 0.27% 0.23% 1.09% 1.20% 29.00% 30.86% 3.09% 2.63% 0.01% 0.03% 1.13% 0.83% 28.66% 24.74% 1.16% 1.16% 15.23% 12.91% 3.95% 4.47% 4.89% 4.03% 2.19% 2.09% 30.78% 24.44% 0.39% 0.02% 2.41% 1.02% 41.87% 38.31% 0.03% 0.01% | 1.60% 1.12% 1.14% 3.30% 4.17% 5.20% 10.33% 11.94% 12.72% 0.27% 0.23% 1.04% 1.09% 1.20% 1.42% 29.00% 30.86% 30.01% 3.09% 2.63% 2.71% 0.01% 0.03% 0.02% 1.13% 0.83% 0.87% 28.66% 24.74% 21.16% 1.16% 1.16% 1.55% 15.23% 12.91% 11.67% 3.95% 4.47% 4.61% 4.89% 4.03% 3.93% 2.19% 2.09% 0.70% 30.78% 24.44% 20.66% 0.39% 0.02% 0.00% 2.41% 1.02% 0.60% 41.87% 38.31% 31.56% 0.03% 0.01% 0.00% | 1.60% 1.12% 1.14% 1.55% 3.30% 4.17% 5.20% 4.95% 10.33% 11.94% 12.72% 13.39% 0.27% 0.23% 1.04% 0.48% 1.09% 1.20% 1.42% 1.26% 29.00% 30.86% 30.01% 29.76% 3.09% 2.63% 2.71% 2.61% 0.01% 0.03% 0.02% 0.03% 1.13% 0.83% 0.87% 0.81% 28.66% 24.74% 21.16% 20.27% 1.16% 1.16% 1.55% 1.44% 15.23% 12.91% 11.67% 12.79% 3.95% 4.47% 4.61% 4.90% 4.89% 4.03% 3.93% 4.79% 2.19% 2.09% 0.70% 2.25% 30.78% 24.44% 20.66% 21.62% 0.39% 0.02% 0.00% 0.35% 2.41% 1.02% 0.60% 2.92% 41.87% 38.31% 31.56% 36.49% 0.03% 0.01% |

The above table is only for species appearing in all time points. Checklist percentage for all preceding tables is somewhat controlled for seasonal differences in checklist numbers by equally weighting the % in all of ebird's 48 time points. This might not be the best method, but it's the easiest.

Species Differences between 2011 and 2012

| Birds Seen in 2011 but not in 2012 | Birds Seen in 2012 but not in 2011 |
|---------------------------------------|---------------------------------------|
| Black-bellied Whistling-Duck | Pink-footed Goose |
| King Eider | Barnacle Goose |
| White-tailed Tropicbird | Tufted Duck |
| Wood Stork | Western Grebe |
| Neotropic Cormorant | Swainson's Hawk |
| Northern Goshawk | Yellow Rail |
| Purple Gallinule | Sandhill Crane |
| Long-billed Curlew | Sabine's Gull |
| Sooty Tern | Atlantic Puffin |
| Bridled Tern | Virginia's Warbler |
| Roseate Tern | Western Tanager |
| South Polar Skua | Painted Bunting |
| Long-tailed Jaeger | Red Crossbill |
| Green Violetear | |
| Bell's Vireo | |
| Black-throated Gray Warbler | |
| Townsend's Warbler | |
| Golden-crowned Sparrow | |
| Black-headed Grosbeak | |